



The State of Women's Entrepreneurship in Canada

2020













WEKH.CA @WEKH_PCFE DIVERSITYINSTITUTE@RYERSON.CA





Funded by the Government of



Women Entrepreneurship Knowledge Hub (WEKH) is a national network and accessible digital platform for sharing research, resources, and leading strategies. With ten regional hubs and a network of more than 200 partners, WEKH is designed to address the needs of diverse women entrepreneurs across regions and across sectors. In response to COVID-19, WEKH adopted an agitator role connecting women entrepreneurs and support organizations across the country and led network calls and training sessions. WEKH's advanced technology platform, powered by Magnet, will enhance the capacity of women entrepreneurs and the organizations who serve them by linking them to resources and best practices from across the country.

With the support of the Government of Canada, WEKH will spread its expertise from coast to coast, enabling service providers, academics, government, and industry to enhance their support for women entrepreneurs. Ryerson University's Diversity Institute, in collaboration with Ryerson's Brookfield Institute for Innovation + Entrepreneurship and the Ted Rogers School of Management, is leading a team of researchers, business support organizations, and key stakeholders to create a more inclusive and supportive environment to grow women's entrepreneurship in Canada.

Principal Authors

Dr. Wendy Cukier, Ryerson University

Dr. Suzanne Gagnon, Asper School of Business, University of Manitoba

Dr. Jaigris Hodson, Royal Roads University

Dr. Tania Saba, Université de Montréal

Dr. Gina Grandy, University of Regina

Samantha Morton, Canadian Council for Aboriginal Business

Dr. Mohamed Elmi, Ryerson University

Dr. Kevin Stolarick, Ryerson University

Dr. Zohreh Hassannezhad Chavoushi, Ryerson University

Report Production

Dorin Greenwood

Elaine Stam

Sabine Soumare, Women Entrepreneurship Knowledge Hub (WEKH)

Aleksandra Szaflarska

Francine Watkins

Research Contributions

Paulina Cameron, Forum of Women Entrepreneurs (FWE)

Simon Blanchette, Ryerson University

Dr. Ken Grant, Ryerson University

Henrique Hon, Ryerson University

Kevin Jae, Ryerson University

Dr. Elaine Lam, Ryerson University

Laura Lefevre, Royal Roads University

Brigitte Petersen, Royal Roads University

Ashley Richard, Women Entrepreneurship Knowledge Hub (WEKH)

Heather Russek, The Brookfield Institute for Innovation + Entrepreneurship

Erin Roach, Ryerson University

Vicki Saunders, SheEO

Dr. Nguyen Tuan Khuong Truong, Ryerson University

Women Entrepreneurship Knowledge Hub (2020). *The State of Women's Entrepreneurship in Canada 2020*. Toronto: Diversity Institute, Ryerson University

Acknowledgements

We first and foremost acknowledge and hold in honour that the work we do takes place on the traditional territory of the Mississaugas of the Credit, the Anishnabeg, the Chippewa, the Haudenosaunee and the Wendat peoples, which is now home to many diverse First Nations, Inuit and Métis peoples. Our regional hubs across Canada similarly gather on the traditional lands of many of Canada's Indigenous nations who have cared for these lands since time immemorial.

The WEKH team would like to express our deepest appreciation to our formidable network of partners and researchers whose expertise and advice informs much of this report. We are especially grateful to the teams in our ten Regional Hubs, whose counsel and tireless efforts make the national reach and impact of WEKH's work possible:

- > Asper School of Business University of Manitoba Winnipeg, Manitoba
- > Bissett School of Business Mount Royal University Calgary, Alberta
- > BMO Chair for Diversity and Governance Université de Montréal Montréal, Quebec
- > Impact Hub Ottawa Ottawa. Ontario
- > Rowe School of Business
 Dalhousie University
 Halifax, Nova Scotia

- > PARO Centre for Women's Enterprise Thunder Bay, Ontario
- Hill and Levene Schools of Business
 University of Regina
 Regina, Saskatchewan
- > OCAD University Toronto, Ontario
- VentureLabs® and Beedie School of Business
 Simon Fraser University
 Vancouver, British Columbia
- Yukon University Whitehorse, Yukon

Furthermore, we acknowledge with much appreciation our funder, the Government of Canada, and in particular the crucial role of the staff in our program area within the Ministry of Innovation, Science and Economic Development, without whose support and guidance this work would not be possible.

Project Sponsors

The sponsors of this project include the: Government of Canada, Social Sciences and Humanities Research Council.







Conseil de recherches en sciences humaines du Canada





Contents

Executive Summary	ii
Introduction	1
Definitions & Data	4
Canada's Innovation	
& Entrepreneurship Ecosystem	16
Spotlight on Diverse Women	
Entrepreneurs	38
Conclusions & Implications	53
Appendices	58
Endnotes	81





Introduction

Entrepreneurship and innovation are key to Canada's future growth and prosperity. Small growth-focused companies employ seven in ten of Canada's private labour force, while medium-sized businesses employ 20 percent. More than half of new jobs in Canada are within high-growth firms targeting global scalability. Globally, there is growing recognition that diversity and inclusion drive growth and innovation. A recent study by Boston Consulting Group suggested that equal participation by women and men as entrepreneurs could increase global GDP by 3-6%, adding \$2.5-5 trillion USD to the global economy.

This report synthesizes government, academic and expert research to provide an overview of the State of Women Entrepreneurship in Canada.

Women and diverse entrepreneurs bring new ideas, services, products, and approaches to the economic community but often face barriers to starting and growing their businesses. When access to the innovation ecosystem is provided to women through training, mentoring, networks, incubation, financing, and exporting, economic growth and social development are the result. The incentives are powerful: one study suggested that in Canada, a 10% increase in womenowned SMEs could add \$198 billion to our GDP.⁴ Everyone benefits when we create an ecosystem that promotes and supports women entrepreneurs while helping them

grow and sustain their enterprises. This report synthesizes government, academic, and expert research to provide an overview of the State of Women Entrepreneurship in Canada.

Data & Definitions

The way entrepreneurs are defined has significant implications for who is included and who is excluded. We take a broad definition of women entrepreneurs - including those who own small and medium businesses (SMEs) and in those who are self-employed, in both for-profit and social enterprises. By women, we include those who self-identify as "women" in terms of gender, distinct from sex; our study is inclusive of cis women, trans women, and other women.

How many women entrepreneurs are there in Canada?

It depends. For example, in 2017, 15.6% of SMEs with at least one employee were majority owned by women (114,000 in 2017)⁵ while 37.4% of all self-employed individuals (1,050,000 in 2019) were women.⁶

What are the characteristics of women entrepreneurs?

Through our research, we found that:

- > Women entrepreneurs generally have higher education levels and tend to be younger than men entrepreneurs.
- > Most 92.7% of majority women owned SMEs – have fewer than 20 employees.
- > While an increasing proportion of businesses are growing more than 10% over three years, women's businesses are still less likely to be classified as high growth (more than 20% over three years).



- Majority women-owned businesses are more likely to be found in urban areas than rural areas and are more likely to be found in Quebec and British Columbia than other parts of Canada.
- > Women-owned SMEs are more likely to be in service industries, information and cultural industries, accommodation and food services.
- > Women are the majority of self-employed people in health care and social assistance (69.7%), educational services (66%) and other services (55.2%) and are less likely to have incorporated businesses.
- Diverse women entrepreneurs racialized women, Indigenous women, women with disabilities and those who are non binary or have different gender identities, face more barriers. There are also differences in their patterns of entrepreneurship. Indigenous women and racialized women are more likely to be majority owners of SMEs than other women.
- There are a higher proportion of women among Indigenous, Chinese, Filipino, and Latin American people who are selfemployed, compared to the general selfemployed population.
- Internationally, Canada ranks highly in the health of its entrepreneurship ecosystem. According to the Global Entrepreneurship Monitor (GEM) for example, in 2018 Canada had the tenth highest rate of Total earlystage Entrepreneurial Activity (TEA) among the 48 countries surveyed.⁷

Diverse women entrepreneurs – racialized women, Indigenous women, women with disabilities and those who are non binary or have different gender identities face more barriers. There are also differences in their patterns of entrepreneurship.

The Entrepreneurship & Innovation Ecosystem

The Entrepreneurship Pipeline

It is often said that Canada does not have a start-up problem but rather a scale-up problem; this is particularly true of self-employed women and majority womenowned SMEs. Although Canada has many entrepreneurship training programs, incubators and development programs, women are currently under-represented in these programs due to gendered barriers. This has implications for how to increase women's entrepreneurship in Canada and the kinds of supports that women need along the way.

Towards an Inclusive Innovation Ecosystem

We know that diversity and inclusion issues do not exist in a vacuum; they are connected to and impacted by a variety of factors, illustrated in the *Inclusive Innovation* Ecosystem Model (see Figure 12). Forces at three levels and their interactions can enable or impede entrepreneurship. At the macro level, government policy, planning, taxation, social norms and infrastructure for example, all affect opportunities for entrepreneurs. At the meso level, organizations supporting R&D, training, financing, business support and other stakeholders play a significant role. Both of these affect the aspirations and behaviours of individual entrepreneurs and those interacting with them. To increase opportunities for women entrepreneurs, an integrated strategy needs to be grounded in evidence, an understanding of the system and the levers to drive change.

While organizations supporting women entrepreneurs in Canada have made important strides over the last two decades, the resources available to women, particularly racialized and Indigenous women, are not as significant as those available for individuals considered to be mainstream or stereotypical entrepreneurs. A systematic approach — applying a gender and diversity lens to the system, identifying the levers that drive change, and rigorously considering the policies and processes at every level — is critical.

Mapping Canada's Entrepreneurship and Innovation Ecosystem

In Canada, Government programs and policies have a significant impact, but so do business support organizations, financial institutions, incubators, accelerators, universities and community organizations. While there are a growing number of organizations designing programs specifically to support entrepreneurs in Canada, many more do not meet the needs of women and diverse entrepreneurs. A recent review identified more than 2,550 organizations that play a role in developing and supporting entrepreneurs. (see Mapping Canada's Entrepreneurship Ecosystem: Findings, pg.19).

Enabling Conditions and Barriers to Women (see Mapping Canada's Entrepreneurship Ecosystem: Findings)

Supporting women entrepreneurs is a global priority, and countries around the world have developed policies and programs for women. Canada is considered a global leader with its Women Entrepreneurship Strategy and "whole of government" approach, aiming to help double the number of women entrepreneurs by 2025.

Supporting women entrepreneurs is a global priority, and countries around the world have developed policies and programs for women. Canada is considered a global leader with its Women Entrepreneurship Strategy and "whole of government" approach, aiming to help double the number of women entrepreneurs by 2025.

Culture and Entrepreneur Stereotypes

Research shows that notions of "entrepreneurship" are highly gendered – the word is associated with tech entrepreneurs who are primarily white men. These stereotypes, reflected and reinforced in the media, not only shape the design of programs and the experiences of women entrepreneurs but also affect the aspirations of women who are less likely to see themselves as entrepreneurs. Studies show that media representation often reinforces the stereotypes and excludes women.

Financing

Over 83% of women-owned SMEs use personal sources of financing to start their businesses. Women are less likely to seek and receive financing than men (32.6% vs. 38%) and firms owned by men are more likely to receive venture capital or angel funding and other forms of leverage such as trade credit or capital leasing. Borrowing from family and friends is used by women-owned and menowned firms at approximately the same rate. Women-owned firms are more likely to receive government funding. Research from around the world suggests that women face barriers to financing due to their gender, which has significant implications for the global economy. More Canadian research on this question will help inform actions for change.



Exporting

The share of majority woman-owned businesses that export their goods and services nearly doubled to 10.8% in 2017, from 5.7% in 2011. In contrast, 13.6% of man-owned businesses exported in 2017 compared to 11.8% in 2011. When the analysis controls for sector, the differences in exporting behaviour by men and women shrink. The increase in exporting by women from 2011 to 2017 appears to be partly associated with shifts in sectors including:

- > an increase in manufacturing
- > a decrease in accommodation and food services
- > an increase in wholesale trade
- > a decrease in transportation and warehousing.

Encouraging Entrepreneurial Intent

Entrepreneurial intentions are positively correlated in the research with traits such as proactive personality, entrepreneurial self-efficacy and creativity. Self-efficacy in particular allows potential entrepreneurs to have the confidence to perform in their role and persist when problems arise. Entrepreneurial intent and behaviour can be affected by personal demographic characteristics such as demographics (age, formal education, family and professional experience, marital status and gender) and social and psychological variables (including motive, value sets and attitudes). These are developed by each individual through the socialization process (family history, formal and informal education, and professional experience). At the same time, there is ample evidence that gender-role stereotyping fuels bias against women in decision-making processes, e.g., among investors. Further, the ways in which research has measured intent may themselves be subject to gendered norms.

Measuring Performance: What counts? What should count?

"What gets measured, gets done," and any strategy to advance women entrepreneurship needs a framework for evaluating its impact. Globally, there have been efforts to evaluate innovation and entrepreneurship ecosystem performance at different levels and also to assess supports for women entrepreneurs. Just as the system is multilayered and complex, so are the approaches to evaluation. The process is rendered more complex given the different definitions of "woman entrepreneur." There are a number of international approaches to assessing innovation and ranking countries, for example, through the OECD; the Global Entrepreneurship Monitor (GEM) has proposed a framework for assessing early-stage enabling conditions based on expert opinion.

GEM also has an index of Total Entrepreneurial Activity (TEA) and the Business Development Bank of Canada has an Index of New Entrepreneurial Activity. For the most part, evaluations of policies and programs aimed at advancing entrepreneurship generally and women entrepreneurship in particular are uneven. They generally focus on economic outcomes such as ventures started, jobs created, investments, and sales, but they are often limited in their ability to track over time or to establish causal connections between interventions and outcomes. More recently, there has been focus on thinking about new ways to assess entrepreneurship including its impact on the UN's Sustainable Development Goals (SDGs) as well as on building capacity and essential skills.

Spotlight: Diverse Women Entrepreneurship

A Provincial Perspective: Quebec

While Quebec has a higher proportion of majority women-owned businesses than average, it also has the highest rate of SMEs owned entirely by men. Of women in Quebec, 16.7% expressed the intention to create or take over a business in 2017 - a threefold increase since 2007. Among immigrant women in Quebec, intentions are twice as high (30.9%) than for Quebec-born women. Despite growing entrepreneurial intentions, barriers still exist. Institutional barriers include difficulties with funding agencies and lack of business models that prioritize stability over growth. Social barriers include unbalanced gender role responsibilities at work and in the home, absence of links between women entrepreneurs and supporting organizations, lack of support for immigrants, and a shortage of services and networks available to entrepreneurs. Organizational barriers include the invisibility of funding agencies, a lack of clear and inclusive language discussing funding options for women entrepreneurs, and the misuse of the terms "entrepreneur" and "travailleur autonome" (self-employed individual).

For women, self-employment can offer the potential for economic independence and success when cultural restrictions and family obligations exclude them from taking up traditional jobs.

Immigrant Women Entrepreneurs

Immigrants often engage in entrepreneurship as a result of exclusion from traditional job markets, discrimination, and a lack of labour market mobility in Canada. Immigrant entrepreneurs are diverse. Among some ethnic groups of immigrants, rates of selfemployment among women are higher than the national average. For women, self-employment can offer the potential for economic independence and success when cultural restrictions and family obligations exclude them from taking up traditional jobs. Immigrants face barriers including lack of supports and tools for developing entrepreneurial ventures despite often having better-than-average credentials, stronger entrepreneurial intent, aptitude, global knowledge and social capital in their communities; for women immigrant entrepreneurs, the barriers are multiplied.

Indigenous Women Entrepreneurs

While Indigenous people report lower rates of entrepreneurship than the Canadian average, Indigenous women are more likely than other women to pursue entrepreneurial enterprises, particularly when self-employment is considered. Thus, issues around definitions of entrepreneurship remain important for Indigenous women entrepreneurs, as the framing of activities that could be considered entrepreneurship has an impact on which activities are counted and supported by policy and training opportunities. At the same time, there are structural challenges as well as other barriers that are more pronounced for Indigenous women, particularly those who live on reserves, which often lack basic infrastructure and opportunities for financial support.



Women Technology Entrepreneurs

The stereotype of technology entrepreneurs often falls within the limited scope of "think entrepreneur, think male" with male entrepreneurs dominating. However, this stereotype is misleading. Kylie Jenner, one of the world's youngest billionaires, made her fortune selling products on Canada's Shopify platform. In addition, recent research found that more than half of online businesses that launched recently were owned by women. While Canadian women entrepreneurs are growing in numbers and are starting businesses faster than men, gender inequity among science, technology, engineering and mathematics (STEM) business owners continues to be an issue. Notably, women entrepreneurs continue to face significant challenges in the typically male-dominated tech industries at higher rates than in other industries. The challenges are wide in scope and include everything from lack of training to gender bias and trouble with raising capital.

Rural and Northern Women Entrepreneurs

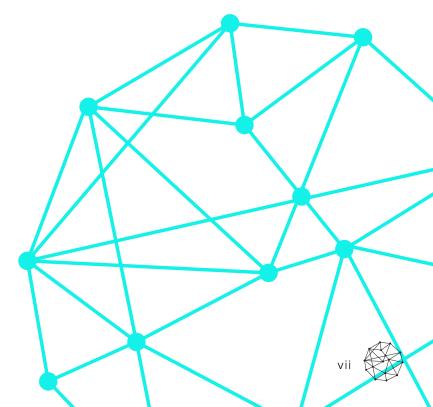
Farmers are often excluded from the discussion of entrepreneurship generally, and from the discussion of women entrepreneurs in particular, even though they represent a long-standing example of Canadian entrepreneurship. Women in Canada are under-represented as majority owners of farms yet often have shared ownership, typically with their partners. Farmers are often heavily dependent on financial institutions not only because they are running capital-intensive operations, but also because of their vulnerability to disaster. Infrastructure in some rural and northern communities is a barrier for both men and women entrepreneurs.

Women Entrepreneurs in the Arts and Cultural Industries

Women in the arts and cultural industries who work as freelance artists and creatives are often excluded from definitions of entrepreneurs and entrepreneurship in Canada, yet a high proportion of artists are freelance and self-employed, and women dominate the sector.

Women and Social Entrepreneurship

Increasingly, mainstream corporate organizations are embracing a social mission emerging within the private sector. Social entrepreneurship, however, where women are prevalent, tends to be marginalized in entrepreneurship literature, policies, and programs, despite its obvious importance to achieving social and economic goals. While wholly women-owned enterprises are more likely to be social enterprises (3.6% of majority women-owned), majority women-owned social enterprises are nearly 10 times more likely to be a not-for-profit or charity organization than a social for-profit venture.



Conclusions & Implications

The results of this report indicate important signs of progess and also offer key areas with new opportunities for advancing women-led enterprises in Canada. Much of the research used in this first State of Women Entrepreneurship report underscore structural trends and barriers for women entrepreneurs in the Canadian entrepreneurship and innovation ecosystem. An intersectional lens has been applied where possible to understand the diverse experiences of women entrepreneurs in Canada. Our report identifies particular challenges facing racialized women, Indigenous women, women with disabilities, immigrant women, women in rural areas, and older women engaged in entrepreneurship. While this report was completed before the impact of COVID-19 became clear, preliminary evidence suggess that COVID-19, and the reponses to it, simply exacerbated barriers discussed in this report. Some of the key concluding highlights are as follow:

- The way entrepreneurship is defined matters, as 37.4% of self-employed Canadians are women, which can have massive implications for women entrepreneurs' access to financing and government supports.
- > The entrepreurship and innovation ecosystem in Canada presents a wide range of barriers to women entrepreneurship, including the small size and fragmentation of programs targeting women, barriers in accessing "mainstream" resources, and the persistence of biases, for example.
- > Women entrepreneurs are less likely to seek and receive financing and they are less likely to export.
- > Women entrepreneurs also identify barriers to accessing supports and resources in forms that are suitable to their needs.

There are no simple solutions to tackling the complex ecosystem problems, and solutions will need to be multilayered and address several key recommendations, especially in the context of COVID-19:

- > Challenging stereotypes.
- > Addressing policy gaps and programming at the societal level.
- > Redoubling efforts to advance affirmative action and set asides for women and diverse groups in procurement.
- Ensuring definitions of entrepreneurship are inclusive and encompass selfemployed women as well as owners of SMEs and those focused in sectors including services, arts and social enterprises.

The entrepreurship and innovation ecosystem in Canada presents a wide range of barriers to women entrepreneurship, including the small size and fragmentation of programs targeting women, barriers in accessing "mainstream" resources, and the persistence of biases.

- Considering innovative approaches to meet women's needs – crowdfunding, microgrants, customized counselling, mentoring and sponsorship that respond to their needs and preferences.
- > Focusing on strengthening capacity in financial and digital literacy, as well as in programs to assist women in considering their options for digitization, financing, incorporation and exporting. Additionally, providing human capital and people power to support research development and implementation (for example harnessing student subsidies to provide support).

- Applying a gender and diversity lens and collecting disaggregated data on COVID-19 impacts, as well as on programs to support entrepreneurs.
- > Using levers, such as funding instruments, advocacy, and organizational practices, and making them more inclusive.
- > Addressing individual issues that affect behaviours, perceptions, and choices to ensure that individual women see the opportunity entrepreneurship presents and have access to skills, information, and support they need to succeed.
- > Rigorously assessing what works and what does not to develop a coherent strategy.
- Accounting for the differences among women entrepreneurs, such as differences in geography, the nature of the economy, culture, policies, access to childcare, etc.
- Ensuring adequate attention is paid to supports such as affordable, accessible childcare. As economist Armine Yalnizyan has said: "No recovery without a shecovery, no she-covery without child care," and experts are calling on all of us to consider childcare an essential service. Similarly, supports for homeschooling of children, particularly for immigrant women, is critical.

By taking a systematic and intersectional approach, and applying rigorous and appropriate evaluation, we can better understand entrepreneurship and the interventions needed at all levels of the innovation ecosystem in Canada to advance inclusion. We also need to ensure that COVID-19 is not exacerbating existing inequities and negatively impacting the traction gained for women and diverse groups in Canada.





Why Women Entrepreneurship and Inclusive Innovation Matters

Entrepreneurship and innovation are key to Canada's future growth and prosperity. Small and medium growth-focused companies employ seven in ten of Canada's private labour force, while medium-sized businesses employed 20 percent.⁸ More than half of new jobs in Canada are with high-growth firms targeting global scalability.⁹ Globally, there is growing recognition that diversity and inclusion drive growth and innovation. A recent study by Boston Consulting Group suggested that equal participation by women and men as entrepreneurs could lift global GDP by 3-6%, adding \$2.5-5 trillion USD to the global economy.¹⁰

Women and diverse entrepreneurs bring new ideas, services, products, and approaches to the economic community but often face barriers to starting and growing their businesses. When access to the innovation ecosystem is provided for women through training, mentoring, networks, incubation, financing, and exporting, economic growth and social development are the result. The incentives are powerful: One study suggested that in Canada, a 10% increase in womenowned SMEs could add \$198 billion to our GDP.¹¹ Everyone benefits when we create an ecosystem that promotes and supports women entrepreneurs while helping them grow and sustain their enterprises.

Canada's Women Entrepreneurship Strategy

The Government of Canada has embraced the opportunity to help women entrepreneurship grow. Its Women Entrepreneurship Strategy (WES) initially launched as part of the 2018 federal budget aiming to help double the number of women led businesses in Canada by 2025. Nearly \$5B has been invested to date in an ambitious "whole of government strategy" aimed at building a more inclusive innovation and entrepreneurship ecosystem for women. In addition to direct investments in women-led businesses, the government is investing in organizations across the country that support women entrepreneurs. It has taken a broad approach - including not just supports for tech start ups - often the focus of government investments, but also supports for rural women, artists, and women entrepreneurs in service industries. The WES supports all women - including racialized and newcomer women, Indigenous women, women with disabilities - in every corner of the country.

The Women Entrepreneurship Knowledge Hub (WEKH) is a key part of the whole of government strategy. WEKH is a network of researchers and key stakeholders in the innovation ecosystem with the mandate of leveraging research to inform policy and practice, to share knowledge and drive inclusion across the innovation ecosystem. WEKH is organized around ten regional hubs and has built a network of more than 100 researchers and 200 partner organizations working together to advance women entrepreneurship (See Appendix 1 for a partial list). During its first year of operation, WEKH



has engaged in an extensive review of the research on women entrepreneurship, 12 has mapped more than 2000 organizations in Canada's innovation ecosystem, and has engaged in extensive consultations to explore crucial issues for women entrepreneurs in Canada. This report, *The State of Women's Entrepreneurship in Canada*, is a summary of research from government, academic, community and industry sources along with highlights from new studies undertaken by WEKH partners. While not exhaustive, it synthesizes work in key areas identified by stakeholders as being important to shaping policy and practice including:

- > Definitions and Data: The characteristics of women entrepreneurs and their enterprises, including benchmarks, the current state of women's entrepreneurship in Canada, and current methods of tracking success
- Canada's Innovation and Entrepreneurship Ecosystem:
 Ways in which societal, organizational and individual factors are enablers or barriers to women entrepreneurs
- Entrepreneurs:
 The specific challenges and needs of women in different regions, in rural and northern communities, newcomer women, Indigenous women, women in tech, women in the arts and women in social entrepreneurship

> Spotlight on the Diversity of Women

Definitions and Data: Is the Glass Half Empty or Half Full?

The data tells that women entrepreneurs have made great strides in recent years but despite this, barriers remain. The real picture of women's entrepreneurship depends on how we frame our understanding of entrepreneurs. This section reviews the data from a variety of sources to paint a picture of

women entrepreneurs in Canada. The number of women owned businesses has increased by more than 50% from 2014 - 2017 but the number is still low: in 2017, 15.6% of SMEs with one employee were majority owned by women, up from 10% in 2014.13 While some are pushed and some are pulled, self employment among women is also growing rapidly and more than one third of selfemployed Canadians (37.4%) were women in 2019.14,15 Women and men entrepreneurs are different in terms of the industries where they are concentrated, the shape their enterprises take, and their borrowing and exporting behaviour. When additional layers of diversity are taken into account, the picture becomes even more complex - newcomer and racialized women, Indigenous women, women with disabilities, and women in rural and remote regions face different challenges which require different approaches.¹⁶,¹⁷

Canada's Innovation and Entrepreneurship Ecosystem

Canada's innovation and entrepreneurship ecosystem has been identified as one of the strongest in the world according to some measures. For example, StartupBlink, a research centre specializing in startup ecosystems, ranks Canada third globally when it comes to the health of its entrepreneurship ecosystem.¹⁸ Some, however, have noted that while Canada may do well with respect to start-ups, gaps still exist in terms of scaling up.19 Additionally, others have noted that while we have many of the enabling conditions for entrepreneurship, including high levels of education, strong infrastructure, and government investments in R&D, we are not as effective in adoption of innovation. For example, while the Global Entrepreneurship Index suggests that Canada is performing well in terms of entrepreneurial activity,²⁰ it notes that Canada is lagging in terms of overall innovation performance and GDP growth.²¹ When it comes to supporting



women, both research and experts have made recommendations for ways to erode barriers and promote women entrepreneurs.²² Many different players focused on strengthening women's entrepreneurship by targeting funding and business support towards women, and by developing women friendly programs and spaces. Among these, for example, are the Women's Enterprise Organizations of Canada (WEOC), Women Business Enterprises Canada (WBE), Forum of Women Entrepreneurs (FWE), Canadian Women's Chamber of Commerce (CanWCC), Organization of Women in Trade (OWIT), Femmessor, and SheEO just to name a few (see Appendix 2). Mainstream organizations have also picked up the torch, creating special funds and initiatives focused on supporting women.

Despite the great efforts across small and larger organizations alike to support women entrepreneurship there still exists considerable fragmentation and lack of coordination between players, which makes it difficult for women to find the supports they need. Additionally, research has emphasized the importance of taking a systems approach when supporting women's entrepreneurship²³ as well as targeting specific stages of development and contexts.²⁴ But only recently have efforts focused on systemwide approaches to grapple with some of the structural challenges that exist in a system largely designed by men for men. A key portion of this report focuses on mapping the Canadian entrepreneurship ecosystem in order to provide a perspective on issues at different levels and at different stages in the entrepreneurship funnel. Analytically applying a gender and diversity lens to the system helps inform strategies that address issues at societal, organizational, and individual levels of the Canadian entrepreneurship ecosystem.²⁵ For example, the pervasive stereotypes that associate entrepreneurship with technology and with men, impact policies, organizations, practices, as well

as individual aspirations, attitudes, and behaviours. Systemic problems require coordinated action. And we need ways to understand how to assess and track progress at all levels of the system.

Spotlight on the Diversity of Women's Entrepreneurs

An inclusive innovation and entrepreneurship ecosystem requires an intersectional lens which considers many, often intersecting identities that people can hold. This viewpoint recognizes that the barriers faced by women are compounded when they are racialized, immigrant, Indigenous, disabled, or have different gender identities or sexual orientations. Women in different regions, particularly rural areas and the North, face challenges such as the lack of infrastructure, difficulty in accessing essential services, expansive distances, and more. Similarly, women entrepreneurs in different sectors, for example in technology, in the arts, or in social entrepreneurship, also face unique challenges. The spotlight section of the report synthesizes existing research and provides highlights of ongoing research related to diverse women, women in different geographical locations and women in unique or under-considered forms of entrepreneurship. Importantly, given the range of sectors, the diverse experiences, and the different aspirations of women entrepreneurs, "one size does not fit all". We need a more granular understanding of these issues in order to understand what works for whom in what context.



Definitions & Data

What is an Entrepreneur?

Definitions of entrepreneur vary, and depending on the person creating the definition, comes in many shapes and sizes, and can include sole proprietorships, social ventures, innovators, and everyone in between. For this reason, a broad definition of entrepreneur is both necessary and beneficial for supporting women entrepreneurs, which we will address in this section.

The definitions of what an entrepreneur is and what an entrepreneur does are wide-ranging. For example, Schumpeter, the classical economist, describes an entrepreneur as someone who addresses market opportunities by creating new combinations. But entrepreneurship has become strongly associated with for-profit ventures — particularly technology start-ups — and the images of entrepreneurs are highly gendered. Many note that current policies and discourses are based on an entrepreneurship model that equates technological product-based advancement with innovation, thus excluding much of women's innovation. 27

Entrepreneurship is much more than tech and entrepreneurs are a heterogeneous group – they run the corner store, they clean houses, and they do your taxes. Stevenson notes that they pursue "opportunity without regard to resources currently controlled," and Drucker points out that they search for a change, respond to it, and exploit it as an opportunity. In a broader view, entrepreneurship is a process in which all levels of societies – regions, organizations, and individuals – are involved in identifying and exploiting opportunities leading to

wealth creation³⁰ or social change.³¹ It is situated in a complex system of interacting macro (societal), meso (organizational/sectoral), and micro (individual) factors.³²,³³,³⁴ Understanding these factors and their interactions in a complex ecosystem demands interdisciplinary collaborations.³⁵,³⁶

Entrepreneurship runs the full spectrum from for-profit to social ventures. Notably, there is currently less information on social ventures in Canada than on ventures that are purely for-profit. This is the case even though social entrepreneurs have much in common with their mainstream counterparts and contribute to social and economic growth. Importantly, women are more likely to start a social enterprise than a for-profit enterprise.³⁷ Entrepreneurship, however, can be viewed as a continuum across for-profit and social goals.

How Many Women Entrepreneurs are there in Canada?

The way in which we define entrepreneur has a significant impact on who gets included. Current definitions do not always encompass all possible women entrepreneurs in Canada. It makes sense to consider, for example, micro-firms and self-employment when calculating the number of women entrepreneurs in this country.

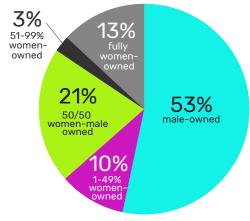
The most common current definition of entrepreneur is the owner of an incorporated SME business with at least one employee. Of these SMEs, only 15.6% were majority womenowned, roughly 114,000 of 730,000 Canada in 2017.³⁸



However, there are debates regarding the threshold for "women-owned" businesses. The 2017 Survey on Financing and Growth of Small and Medium Enterprises (SFGSME) shows the following:

FIGURE 1

Women's ownership of SMEs by proportion



(N = 732,152)

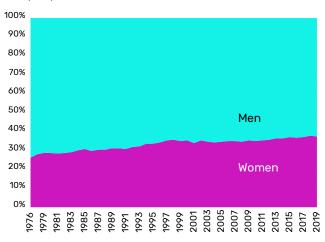
Source: ISED (2018). Survey on financing and growth of small and medium enterprises (SFGSME), 2017. Innovation, Science, and Economic Development Canada, Government of Canada. https://www.ic.gc.ca/eic/site/061.nsf/eng/03086.html.

For some, the 50+1% majority ownership is key (see SheEO). Others, such as the CATA Alliance, have called for support for womenled or women-founded companies in addition to those where women own a majority.³⁹ This call to shift our thinking stems in part from the severe underrepresentation of women within high-growth tech companies, and in part from the implications for attracting venture capital.

If we include self-employment in the definition of entrepreneurship, the proportion of entrepreneurs who are women increases drastically. One million women are self-employed, representing 37.4% of all self-employed individuals (1,050,000 women, 1,760,000 men; estimated from Statistics Canada, 2019). Self-employment among women is also growing faster than it is for men.

FIGURE 2

Changes in the representation of selfemployment in Canada over time



Source: Statistics Canada (2019). *Labour force survey (LFS) public use file*. January 2019. Accessed via ODESI. https://www150.statcan.gc.ca/n1/daily-quotidien/190208/dq190208a-eng.pdf.

Women make up nearly 39% of all selfemployed workers under 49 years of age, and 34% of self-employed individuals 65 and older. Among self-employed part-time workers, women comprise 59% of the total. Self-employed women work fewer hours per week on average compared to men (31.0 vs. 41.4 for men), regardless of whether they work full-time (42.7 vs. 46.7 for men) or part-time (15.0 vs. 16.1 for men). However, self-employed women working part-time in the private and public sectors average longer hours than men (17.1 vs. 16.2 hours per week in the private sector, and 17.8 vs. 13.8 hours per week in the public sector).⁴¹

Industry Canada reported that 92.7% of women-owned enterprises are micro-firms, which have fewer than 20 employees.⁴² However, the number of SMEs with 20 to 99 employees increased in 2011 compared to 2007 (6.8% vs. 3.1%). Grekou et al. (2018)⁴³ examined business and firm size using the Canadian Employer-Employee Dynamics Database (CEEDD) and concluded that women-owned enterprises account for 17-19% of enterprises with fewer than 20 employees, and approximately 14% of those with 20-100 employees.



What are the Characteristics of Women Entrepreneurs?

Women entrepreneurs are more likely to have a higher education level, own smaller businesses, work in different sectors, and own slower growing companies than their male counterparts. Of course, there are regional and intersectional considerations in women's entrepreneurship across Canada.

Education

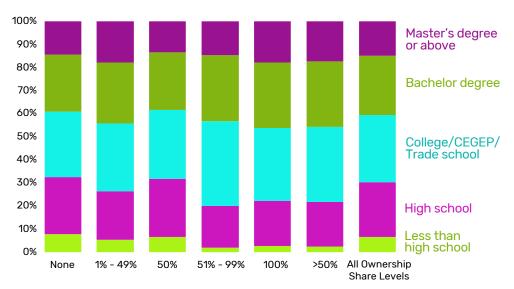
In general, women entrepreneurs are better educated than male entrepreneurs. Among the entrepreneurs behind exclusively menowned small businesses, 7.9% have less than a high school level education, 25% have a bachelor's degree, and 15% have a master's degree or higher.44 For all womenowned small businesses, 2.5% have less than a high school education, 28.4% have a bachelor's degree, and 17.4% have a master's degree or higher. 45 The chart below shows the highest level of education for SMEs by women ownership shares. While most small businesses have owners with some post-secondary education, men-owned businesses are more likely to have a high school education or less while those with

majority women ownership are more likely to have a college, university, or graduate degree. When comparing to 2011, we can see that entrepreneurs are better educated overall, particularly majority women-owned businesses, where we see the share of business owners with less than high school education drop by nearly two-thirds, from 7.4% to 2.5%.

Age

Women entrepreneurs tend to be younger than their male counterparts. In wholly women-owned SMEs, the age of the primary decision-maker is more likely to be <40 years old (20.8%) when compared with wholly men-owned businesses (15.3%). This pattern continues when comparing majority

FIGURE 3
Women ownership share vs. total ownership share by highest education level

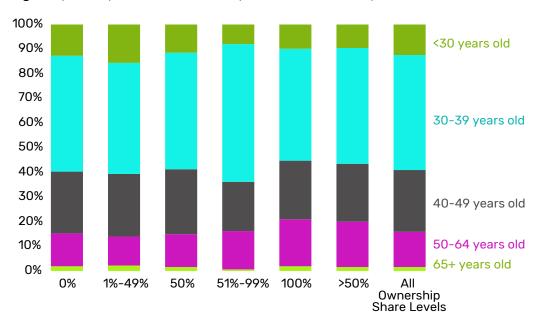


Source: ISED (2018). Survey on financing and growth of small and medium enterprises (SFGSME), 2017. Innovation, Science, and Economic Development Canada, Government of Canada. https://www.ic.gc.ca/eic/site/061.nsf/eng/03086.html.



FIGURE 4

Age of primary decision maker by women ownership share (2017)



Source: ISED (2018). Survey on financing and growth of small and medium enterprises (SFGSME), 2017. Innovation, Science, and Economic Development Canada, Government of Canada. https://www.ic.gc.ca/eic/site/061.nsf/eng/03086.html.

women- to men-owned SMEs, with 16.3% of majority women-owned businesses having a leader <40 years old, compared with 14.0% of majority men-owned businesses. Additionally, women-owned businesses are less likely to have owners that are 65+ years old, at 9.8% for wholly women-owned and 7.8% for majority women-owned, compared with 12.8% and 15.6% respectively. There was no significant change in the age of women entrepreneurs when compared with 2011.

Size and growth

Women are more likely to own SMEs with fewer than 20 employees. In fact, 92.7% of Canadian women-owned enterprises are micro-firms with under 20 staff. 46,47,48 However, the number of SMEs with 20-99 employees increased from 2007 to 2011 (3.1 to 6.8%). 49 Women-owned enterprises accounted for 17-19% of enterprises with fewer than 20 employees, and approximately 14% of those with 20-100 employees. 50

Growth trends of majority women-owned small businesses have improved over time. In 2001, 16.5% of women-owned businesses

showed three-year growth above 10%. By 2017, 18.5% of women-owned businesses showed three-year growth above 10%. However, over that same time frame, menowned firms grew by 18.3% in 2011 and 20.8% in 2017 (over three-year periods). Furthermore, businesses owned by men were more likely to be classified as high-growth (20% or more over three years).⁵¹

In 2017, majority men-owned firms were more likely than majority women-owned firms to be high-growth (8.8% vs. 7.9%) or mediumgrowth (12.7% vs. 10.8%). Majority womenowned firms were more likely to be slowgrowth (48.5% vs. 46.5%) or negative-growth (13.4% vs.13.1%), but slightly fewer majority women-owned firms were no-growth (17.6% vs. 21.4%).⁵²

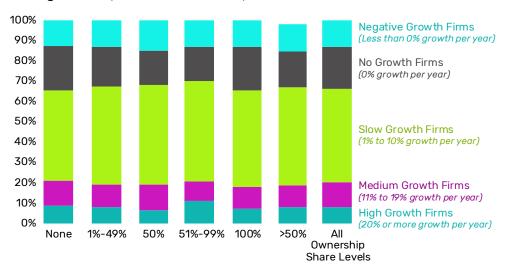
Figure 5 below shows growth levels by share of women ownership. In general, slow growth firms were the most common, followed by no growth, medium growth and negative growth in that order. Only one in twelve women-owned SMEs are high-growth. This general distributional pattern is the same for



men-owned and women-owned firms. Women-owned firms are less likely to be high- or medium-growth and are more likely to be slow-growth. However, for majority but not solely women-owned firms (51-99%), the share that is high-growth is highest across all ownership categories.⁵³ Comparing 2017 to 2011, there is a transition from negative growth and no growth towards slow growth, with little to no change in medium and high growth firms across all ownership shares.

FIGURE 5

Firm growth by women ownership share (2017)



Source: ISED (2018). Survey on financing and growth of small and medium enterprises (SFGSME), 2017. Innovation, Science, and Economic Development Canada, Government of Canada. https://www.ic.gc.ca/eic/site/061.nsf/eng/03086.html.

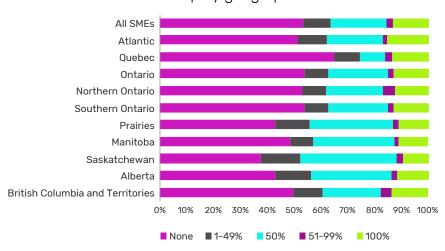
Regional differences

There are regional differences in women's entrepreneurship. Self-employment offers women an opportunity for independence and economic expression. It helps unsettle stereotypes of

gendered relations and patriarchal control in many communities. Urban areas are more likely to have majority women-owned businesses than rural areas. Majority women-owned firms are found more often in Ouebec and British Columbia. while there are more wholly women-owned firms in the Atlantic Provinces, more simple majority womenowned firms in Northern Ontario, and more equally owned businesses (50% each woman and man) in Manitoba and Saskatchewan.54

FIGURE 6

Share of women ownership by geographic location



Source: ISED (2018). Survey on financing and growth of small and medium enterprises (SFGSME), 2017. Innovation, Science, and Economic Development Canada, Government of Canada. https://www.ic.gc.ca/eic/site/061.nsf/eng/03086.html.



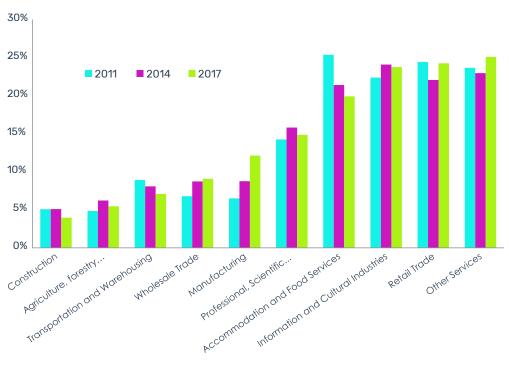
Sectoral differences

Women entrepreneurs are more likely to have businesses in service industries such as retail, accommodations, food services, and tourism, and less likely in sectors like agriculture, forestry, fishing, hunting, mining, construction, and manufacturing. ^{55,56} Self-employment offers women an opportunity for independence and economic expression. It helps unsettle stereotypes of gendered relations and patriarchal control in many communities.

An examination of women owned SME's by industry sector reveals that women entrepreneurs are most prevalent in services sectors including education and healthcare (63.1%); accommodation and food services (52.8%); information, culture, and recreation (44.1%); finance, insurance, and real estate (38.5%); and professional services (38.1%). According to Canadian Employer–Employee Dynamics Database (CEEDD), from 2005 to 2013, women-owned business activities were more concentrated in service sectors such as education services, healthcare, social assistance, arts, entertainment, and recreation.⁵⁷ Similarly, self-employed women list their occupation as public service (65.7%); health (57.6%); sales (55.7%); business services (54.2%); and information, culture, and recreation (54.1%).⁵⁸,⁵⁹

FIGURE 7

Share of women-owned SMEs by industry in 2011, 2014, 2017



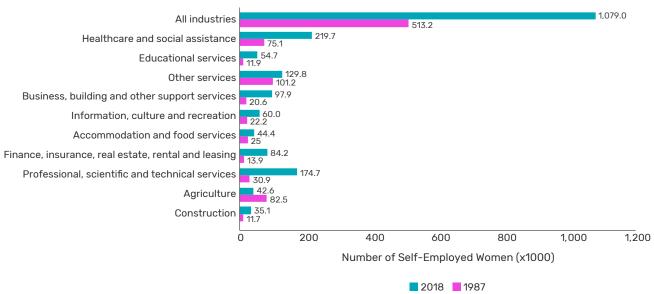
Source: Baur, A. A. B. (2019). Women-owned exporting small and medium enterprises-Descriptive and comparative analysis. Global Affairs Canada, Government of Canada. https://www.international.gc.ca/trade-commerce/economist-economiste/analysis-analyse/women_owned-export-entreprises_femmes.aspx?lang=eng.



As women have made inroads into the labour market over the past 30 years, their share of self-employment has increased in numerous industries. For example, over the period from 1987 to 2018, their self-employment in health and social assistance industries almost doubled (192.5%). This number in finance, insurance, real estate, and related industries increased fivefold (505.8%) over the 30 year period. Their participation in professional, scientific, and technical services also grew by 465.4% and their share rose from 23% to 38% in this same period (see Figure 8).60

FIGURE 8





Note: The "other services" industry includes repair and maintenance services, services related to civic and professional organizations, as well as personal and laundry services.

Source: Yssaad, L., & Ferrao, V. (May 28, 2019). Self-employed Canadians: Who and why? Statistics Canada. https://www150.statcan.gc.ca/n1/pub/71-222-x2019002-eng.htm.

Corporate structure

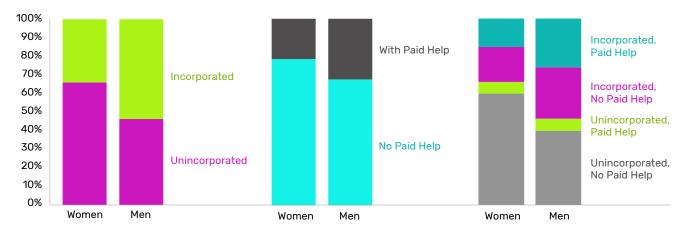
According to the January 2019 Labour Force Survey, self-employed women are more likely to work alone and are not incorporated. 61 Selfemployment offers women an opportunity for independence and economic expression. It helps unsettle stereotypes of gendered relations and patriarchal control in many communities. Among the self-employed, 66% of women are unincorporated while only 46.2% of self-employed men are unincorporated. Self-employed women are more likely to not have paid help (78.4% for women and 67.5% for men). Among all selfemployed women, 59.7% are unincorporated and working without any paid help while this is true for only 39.9% of men. Overall, women are less likely to be incorporated and have paid help (15.3%) compared to men (26.2%).62

Figure 9 shows the total number of selfemployed individuals by incorporation status and use of paid help. Even with allowance for the greater share of men who are selfemployed, the numbers show self-employed women are less likely to be incorporated or have paid staff.

Comparing data from the Labour Force Survey in 2019 vs 2011, self-employed men and women are more likely to have incorporated businesses now than in 2011 (34.0% vs 30.9% for women and 53.8% vs 47.9%). Self-employed men and women were also less likely to have paid help in 2019 (21.6% vs 24.5% for women and 32.5% vs 35.6% for men), particularly in incorporated businesses (18.7% vs 14.0% for women and 27.6% vs 21.3% for men).



FIGURE 9 Incorporation and use of paid help – Self-employed men and women (2019)



Source: Statistics Canada (2020, February 25). *Employment by class of worker, annual (x 1,000)*. https://www150.statcan.gc.ca/t1/tbl1/en/tv.action?pid=1410002701

Although the 2017 Survey on Financing and Growth on Small and Medium Enterprises (SFGSME) found most women-owned SMEs are incorporated (77.4%),⁶³ the latest 2019 Statistics Canada data show that majority women-owned businesses are less likely to be incorporated. While majority women-owned businesses comprise 15.6% of all SMEs, they make up only 13.9% of incorporated SMEs, while majority men-owned are 55.7% of the total and 64.3% of incorporated SMEs.⁶⁴ Table

1 shows the total number of firms by legal status and women ownership share. While the ratio of incorporated to unincorporated firms is 7:1 for majority men-owned, it is only 3:4:1 for majority women-owned businesses. Where ownership is split 50/50, the ratio is 9.5:1, and the ratio of incorporated to unincorporated SMEs decreases as women's ownership share increases (6.8:1 for 51-99%, 3:1 for 100%).

TABLE 1
SME legal status by women ownership share (2017)

Legal Status	None	1% - 49%	50%	51% - 99%	100%	>50%	Total
Incorporated	86.8%	92.9%	90.5%	87.2%	75.5%	77.4%	634,751
Unincorporated	13.2%	7.1%	9.5%	12.8%	24.5%	22.6%	97,400

Source: ISED (2018). Survey on financing and growth of small and medium enterprises (SFGSME), 2017. Innovation, Science, and Economic Development Canada, Government of Canada. https://www.ic.gc.ca/eic/site/061.nsf/eng/03086.html.



Diversity of women entrepreneurs

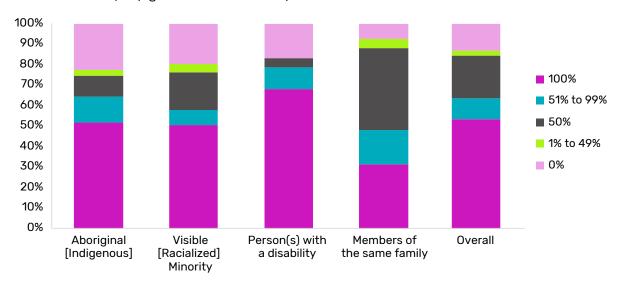
Data on other demographic dimensions of entrepreneurship (including LGBTQI2S+ entrepreneurs as well as seniors) is limited, but entrepreneurs who are Indigenous, immigrant (born outside Canada), of a racialized minority, disabled, or living in rural and remote communities face additional challenges. Women represent a higher proportion of entrepreneurs among many of these populations.

The 2017 SFGSME collected information on SME ownership and women ownership of diverse firms. These results offer a brief glimpse into the intersectionality 66,67,68 of women's entrepreneurship across Canada (see Figure 10). SMEs with majority Indigenous ownership are more likely to be women-owned (2.9% vs. 2.5% overall) and wholly women-owned (22.6% vs. 13.1% overall) firms. A similar pattern is seen for SMEs that are majority-owned by racialized minorities: a higher-than-expected share of majority women-owned businesses is seen in the data.

For firms where the majority is owned by a person(s) with a disability, ownership tends more towards either being wholly men-owned (68.1% vs. 53.3% overall) or wholly womenowned (16.7% vs. 13.1% overall), with sharp decreases noted for equal ownership (4.5% vs. 20.9% overall) and majority women-owned (0% vs. 2.5% overall).

The final interesting item, although not related to diversity of ownership, is family ownership. In general, about 40% of SMEs have majority ownership held by a family. Family-owned SMEs are more likely to be a mixture of ownership, either majority menowned (16.8% vs. 10.2% overall), equally owned (40.1% vs. 20.9% overall) or majority women-owned (4.2% vs. 2.5% overall). However, when the SME is either wholly menowned or wholly women-owned, the family ownership is greatly reduced. While not an unexpected result, these results provide an indication of how firm ownership is shared among family members, both men and women.69

FIGURE 10
Firm ownership by gender and diversity



Source: ISED (2018). Survey on financing and growth of small and medium enterprises (SFGSME), 2017. Innovation, Science, and Economic Development Canada, Government of Canada. https://www.ic.gc.ca/eic/site/061.nsf/eng/03086.html.

Compared with data from 2011, in majority Indigenous-owned SMEs, there was a greater proportion of majority (2.9% vs 1.9% in 2011) and wholly women-owned SMEs (22.6% vs 14.8% overall) in 2017, and there was also a commensurate decrease in equally-owned (50% women/50% men) businesses (10.1% vs 18.8% overall). In businesses majority owned by racialized people, we see a shift towards wholly women-owned businesses (19.4% vs 12.0% in 2011), majority women-owned businesses (4.1% vs 2.2%) and a reduction in majority men-owned businesses (7.1% vs 11.3% overall) from 2011 to 2017.

The 2016 Census includes a large enough sample to get estimates of self-employment rates for men and women within various diversity groups (see Table 2). While self-employment is less common among the Indigenous population in general, women are self-employed at higher rates among Indigenous populations than the overall population of Canada (40.2% vs. 36.2%).

Similarly, self-employment rates of racialized minority groups, are consistently below the level of the general population, but there is variation between groups. While there is variation among racialized minority groups, self-employment is consistently below the level of the general population. While the share of self-employed women is below the national average for some groups (Arab, Black, South Asian),70 it is above the national average for others (Filipino, Chinese, Latin American). Immigrants, except for the most recent (those arriving since 2011), are more likely to be self-employed. However, among those self-employed, the share that are women is below the national average except for those arriving 10-15 years previous.71

Self-employment offers women an opportunity for independence and economic expression. It helps unsettle stereotypes of gendered relations and patriarchal control in many communities.⁷²

TABLE 2
Diversity of self-employment

	Population	Self- Employed	Share Self- Employed	Self-Employed		_Share Self-	
Group				Men	Women	Employed who are Women	
Canada	29,312,165	2,211,370	7.5%	1,411,071	800,299	36.2%	
Aboriginal [Indigenous]	1,673,785	52,331	3.1%	31,295	21,036	40.2%	
Arab	523,235	30,371	5.8%	3,296	7,074	23.3%	
Black	1,198,540	34,370	2.9%	4,222	10,148	29.5%	
Chinese	1,577,060	96,966	6.1%	6,816	40,149	41.4%	
Filipino	780,125	14,258	1.8%	222	8,037	56.4%	
Latin American	447,325	21,778	4.9%	2,889	8,889	40.8%	
Other Asian	859,195	52,741	6.1%	2,519	20,222	38.3%	
South Asian	1,924,635	106,442	5.5%	78,443	28,000	26.3%	
Immigrant	7,540,830	588,665	7.8%	391,294	197,371	33.5%	
1. Before 1990	2,857,065	235,777	8.3%	162,370	73,407	31.1%	
2. 1990-1999	1,486,655	140,741	9.5%	92,444	48,297	34.3%	
3. 2000-2010	1,985,035	166,518	8.4%	105,740	60,778	36.5%	
4. 2011-2015	1,212,075	45,629	3.8%	30,740	14,889	32.6%	

Source: Statistics Canada (2016). 2016 Census Public Use Microdata File (PUMF), Hierarchical File. https://www150.statcan.gc.ca/n1/daily-quotidien/190618/dq190618e-eng.htm.



International Comparisons

Governments worldwide are increasingly implementing entrepreneurship policies to foster economic growth,73 address social challenges,74,75 and adjust to structural changes in the global economy.76 Women's entrepreneurial activities have contributed significantly to economic growth and societal wellbeing worldwide.77 Over 40% of the global workforce is made up of women controlling \$20 trillion in annual consumer spending. There are more than 163 million women entrepreneurs starting businesses all around the world, and over 98 million women operate established businesses that innovate and generate employment opportunities.78

Canada is ranked third globally in terms of entrepreneurship ecosystem health,⁷⁹ and it is consistently ranked highly in its ability to identify business opportunities, the support of institutional environments to help achieve these opportunities, and capital availability from both individual and institutional investors.⁸⁰,⁸¹ However, entrepreneurs in Canada do not have large networks and have lower than average intentions to grow their business.⁸²

Moreover, Canadian women have less Total Entrepreneurship Activity (TEA) rates compared to men. They are also less likely than men to start a business in the first place.⁸³ Compared to other innovation-driven economies, Canada has a high share of women in the high-tech sector but the field remains male-dominated, which poses obstacles for women's activity in the sector.⁸⁴ Canadian women entrepreneurs are more inclined to run early-stage firms in the retail, tourism, and professional services industries,⁸⁵ concentrated more in consumer services.⁸⁶

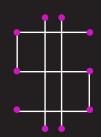


Over 40%

of the *global* workforce is made up of women

Women control \$20 trillion in annual consumer

spending





There are more than 163 million

women entrepreneurs starting or running businesses internationally



Over 98 million

women operate
established
businesses
that innovate
and generate
employment
opportunities





Canada's Innovation & Entrepreneurship Ecosystem

Growing Entrepreneurs

To understand the growth in entrepreneurship in Canada, it is instructive to see how focus has been concentrated on building the entrepreneurship funnel or pipeline (Figure 11). Evidence suggests that aspirations and identity are shaped from an early age, that children of entrepreneurs are more likely to be entrepreneurs, and that a host of forces shapes their choices and aspirations while other forces influence supports and enabling conditions87. But stereotypes of entrepreneurs are highly gendered and women are currently under-represented at every step in the process - in entrepreneurship training programs, incubators and entrepreneurship development programs.88

Also important are the different pathways that men and women take when entering entrepreneurship. What is particularly important here is the fact that men are more likely than women to enter both self-employment and business ownership from paid employment, while women are more likely to enter from non-employment or self employment.⁸⁹ This has implications for how we increase women entrepreneurship in Canada and the kinds of supports that are needed along the way.

Multiple studies have concluded that Canada does not have a start up problem but rather a scale up problem. While Canada has a high rate of companies achieving high growth in the first five years, few break into the ranks of 100 plus employees. Many of the enterprises, particularly those owned by women, never grow. The reasons for this are

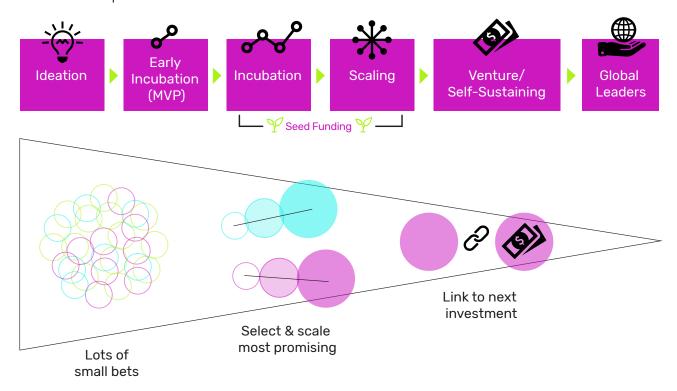
complex and multilayered. While investment and particularly access to venture capital are often flagged with apocryphal stories of Canadian entrepreneurs having an easier time finding capital abroad than at home, there is no easy fix. A study from BDC for example noted that micro-businesses account for the lions share of growth in businesses in recent years, and that only 2% of mid-sized Canadian businesses succeed in becoming large businesses, exceeding the 500-employee mark, each year. Those more likely to become large typically were 1) more productive than their competitors in the same economic sector, 2) had invested more significantly in their fixed assets, and 3) were present in at least three Canadian provinces.90

Others have maintained that the secret to growth is not just access to financing but also access to markets, particularly big customers, and that procurement is a critical tool. And access to talent has been identified as a critical issue as companies in every sector, but particularly technology, try to scale.91 Still others focus on the need for professional management and leadership and ensuring that financing is coupled with capacity building on every level.92 Others point to fragmentation in the system and the challenges in navigating to the next stage - stories abound of start ups lurching from pitch competition to pitch competition or being distracted with fee for service work in the absence of financing. But in spite of the extensive discussions of the challenges of scaling up and the recommendations of industry experts and associations, which abound, there is actually limited empirical research in Canada on what works and when to help companies scale, and there is very



FIGURE 11

Incubation Pipeline



little looking specifically at women owned businesses. Also important to note is that many of these traditional models are based on the assumption that all entrepreneurs aspire to grow their businesses, which is not always true for women. 4

Towards an Inclusive Innovation Ecosystem for Entrepreneurship

Entrepreneurial ecosystems are defined as a set of interdependent actors and factors coordinated in such a way that they enable productive entrepreneurship within a particular territory⁹⁵. Entrepreneurial activity is seen as an output of the entrepreneurial ecosystem, the process by which individuals create opportunities for innovation.⁹⁶ Forces that advance or impede entrepreneurship as well as inclusion within the ecosystem operate at the societal (macro), organizational

(meso), and individual (micro) levels.97,98 The macro level includes factors like government policies (e.g., taxation, financing, social policies including childcare), culture and values (e.g., the image of the entrepreneur) as well as broader social economic forces. infrastructure and resources. The meso level considers organizations that are important to the entrepreneurship ecosystem such as financial institutions, investors, business support organizations, incubators, and postsecondary institutions. The micro level considers individual attitudes, choices and behaviours. This pertains both to women entrepreneurs, who have agency, and to individuals in decision-making roles who have influence over women entrepreneurs. There are important interactions between levels - organizations do not exist in a vacuum but are affected by broader societal issues. Individuals can both be influenced by and shape policy and values.

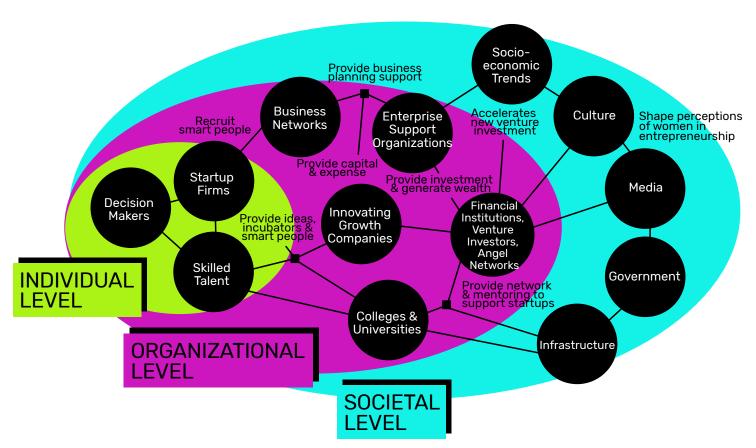
The Inclusive Innovation Ecosystem Model for Entrepreneurship (seen in Figure 12) maps out the interactions between these three levels, allowing stakeholders to visualize entrepreneurship as an interconnected system. For example, the "Colleges & Universities" node at the meso (organizational) level shows the role of higher education institutions in the entrepreneurship ecosystem. Colleges and universities contribute to the ecosystem by providing training, talent and supporting R&D. Institutions of higher education are connected to other organizations at the meso level such as financial institutions, incubators and business support networks. They are connected to the macro level primarily through connections to government, which

in turn influences higher learning institution activities through important levers of funding and policy. Colleges and universities also influence opportunities and aspirations for individuals including women entrepreneurs who may be researchers or students.

The differences in the connectivity, density, and strength of networks among stakeholders, along with the formation of socially separated clusters, can impact the inclusiveness of an entrepreneurial environment.⁹⁹

Yet the conventional approach in entrepreneurship studies often only considers issues one by one, rather than examining the system and the critical interrelated issues that constitute it. Indeed, a

FIGURE 12
The Inclusive Innovation Ecosystem Model for Entrepreneurship



considerable amount of entrepreneurship research has focused on micro level issues. For example, studies often focus on such individual traits as entrepreneurial intention,¹⁰⁰ entrepreneurial alertness,^{101,102} and entrepreneurial motivation,103 with the unit of analysis being the individual entrepreneur's attitudes and behaviours. 104 While many models assume that rational processes shape individual entrepreneurial success and failure,105 there is ample evidence that cultural and symbolic capital, influenced by the meso and macro environment, also shape the ability of entrepreneurs to attain legitimacy, access to capital and customers.106,107

Increasingly, scholars drawing on related disciplines have recognized the embeddedness of individual behaviour and have explored macro level factors such as societal forces or framework conditions (e.g., government policies, media, culture, and infrastructure).108,109,110 Key assets needed within the innovation ecosystem include: technological infrastructure such as access to broadband for remote regions, social systems that foster entrepreneurial culture, a strong per capita concentration of postsecondary institutions with strong research capacity, proximity to major markets, and a good overall quality of life for Canada's residents.¹¹¹ Particular attention, for example, has been paid to "culture" (i.e., the values and assumptions that shape and reflect human behaviour), which emerges from the interplay of many variables, including historical context, institutions, and political and economic systems. 112, 113, 114, 115 Some researchers have even attempted to measure the "culture of innovation." 116,117,118

Other studies dive into meso level issues, examining in depth organizational policies and practices of key stakeholder organizations – from financial institutions, incubators, business support organizations, universities (R&D and educational

programming) to understand how planning processes and resource acquisition structures shape entrepreneurial success.¹¹⁹,¹²⁰,¹²¹

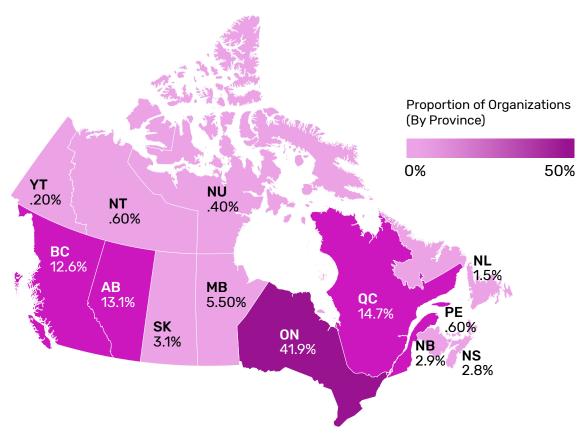
The Inclusive Innovation Ecosystem Model for Entrepreneurship maps the interactions among these forces and levels of activity, and enables a systematic analysis of their interactions, essential to understanding and building a stronger ecosystem.

Mapping Canada's Entrepreneurship Ecosystem: Findings

The innovation ecosystem in Canada is comprised of many key elements, including post-secondary institutions, start-ups, established businesses, financial institutions, the talent pool, intermediaries, government agencies, and "culture." 122 Some of the major challenges in the ecosystem include fragmentation between the relevant stakeholders, fractured strategies and uneven implementation. Canada's lack of population density and large geographic area also pose challenges for networking and cause inconsistent adoption of technology. One outcome of this fragmentation can be seen in the slow institutional response in the ecosystem, such as in post-secondary institutions seen by some as being in misalignment with the needs of many regions.123 In Canada, a recent mapping of the entrepreneurial ecosystem by WEKH identified 2550 organizations that play a role in developing and supporting entrepreneurs.

The organizations identified included 82 community, 153 government, 1618 business support, 458 financing, and 239 research and education organizations (http://wekh.alphabureau.ca/resources – see Figure 13).

FIGURE 13
Geographic distribution of identified ecosystem players



Financial institutions, venture investors, and angel funders are an important node in the innovation ecosystem. Entrepreneurs who are men are more likely to use requested debt financing as a source of working and operating capital than their women counterparts. ¹²⁴ In part, this explains why women business owners are less likely to acquire and use different sources of financing to start up their businesses, and are willing to consider sharing equity in their enterprises to fund growth even as their need for external scale up funding increases. ¹²⁵

Entrepreneurs who are men are more likely to use requested debt financing as a source of working and operating capital than their women counterparts.

Additionally, some of this difference in debt financing is the result of stereotyping. Employees, customers, suppliers, and financial institutions treat women business owners as less credible, creating barriers that prevent women from raising funds for their start-ups and generating financial growth. 126 Financing for women entrepreneurs is discussed in more detail below. Although studies suggest that women face more difficulties receiving financing than men, 127, 128 research shows that when we control for a range of factors, the playing field is not as uneven as some might think. Yet evidence remains strong that gender stereotypes perpetuate the perception that the ideal entrepreneur is a man, not a woman.¹²⁹ Capital providers assess the business characteristics of men and women entrepreneurs differently, "to the disadvantage of women." 130 We discuss some of the issues in financing in more detail below.

Incubators, whether linked to a university or standalone, often have policies, processes, and cultures that are not friendly to and that do not equally benefit women and men. Applied to organizations across Canada, the Diversity Assessment Tool (DAT) reveals that most incubators lack governance and strategy, HR processes, metrics, policies, culture, or outreach approaches aimed at attracting, retaining, and supporting women.¹³¹ Publicly funded, technology incubators and accelerators have become a critical part of the innovation ecosystem in Canada. There is considerable evidence that most are not welcoming places for women entrepreneurs and maintain a status quo advantageous for white male technology entrepreneurs. Women entrepreneurs tend neither to have access to the power brokers in such contexts, nor to be sponsored by them. The benefits of social capital are unequally distributed across women and men, and access to networks is not gender-neutral.¹³² In short, women do not really benefit from existing incubators and accelerators. They also lack proper mentorship for women as young women lack appropriate mentors who can relate to their personal experiences.¹³³ The tech start-up ecosystem is mainly characterized by a "bro culture" of "alpha males", 134 and high-profile scandals have highlighted some of the most egregious cases.¹³⁵ Women are less inclined to participate in tech entrepreneurship as a result. These masculine cultures are one of the most-cited barriers to women's entrepreneurship - male dominance in the technology sector makes it inhospitable to women and leads to scarcity of women role models of technological breakthroughs.136 Role models can help develop an entrepreneurial identity among young women and help them deal with stereotypes embedded in the individual and collective subconscious.137

Business support programs designed to assist women entrepreneurs are increasing in number, while there is evidence that mainstream programs are failing women, related to some of the dynamics described above. A review of 65 programs designed to support small businesses in Ontario found that the programs are not supporting young and small firms as intended through excluding women-owned firms and other underrepresented groups.¹³⁸ Another study, which undertook surveys of Ontario incubators' practices using the Diversity Institute's DAT lens, showed considerable gaps in supports and services tailored to women.¹³⁹

Women entrepreneur support

organizations have been an important feature in the Canadian ecosystem for some years. They range from specialized entrepreneur and business organizations such as Women's Enterprise Organizations of Canada (WEOC), to women-led VC firms such as BDC Capital's Women in Technology (WIT) Venture Fund, women-only training and support programs, and less prevalent, women-focused incubators and accelerators. Women's organizations, such as the YWCA, Canada Women's Foundation, and the Native Women's Resource Centre offer programs that support women entrepreneurs, focusing on women's needs and tailoring their services to suit them. There are important examples of success even though integrated information on the impacts of these organizations' programs is limited. They play an important role in the ecosystem and have supported thousands of women. Increasingly, organizations are supporting women immigrants and racialized women. However, resources assigned to these groups are insignificant when compared to those for mainstream groups within the same ecosystem. Therefore, understanding the impact of these organizations on outcomes for women entrepreneurs more fully, and developing robust strategies to erode barriers and promote inclusion, are critical to advancing women entrepreneurs in Canada.



A new generation of entrepreneurial universities go beyond the traditional role of being centers for teaching, research, and knowledge generation to make contributions to economic and social innovation of societies.

Universities, colleges, and other educational institutions play a huge role in the entrepreneurship ecosystem in ways that affect women. The role of universities has significantly changed in recent years. A new generation of entrepreneurial universities go beyond the traditional role of being centers for teaching, research, and knowledge generation to make contributions to economic and social innovation of societies. Governments have changed policies toward universities, helping to provide facilities for research projects and commercializing some academic achievements with the goal of aiding innovation. 141

Postsecondary entrepreneurship education has been successful in increasing women students' entrepreneurial self-efficacy¹⁴² and entrepreneurial intention. It has also helped reduce the effects of social stereotypes limiting women's engagement in entrepreneurship.¹⁴³

Women's entrepreneurship through academic incubators is strengthened when the university has a high share of women faculty, when the industry's focus is life sciences, and when the incubation facilities have a proven track record of working with women entrepreneurs.¹⁴⁴

Yet while higher education programs may espouse commitments to diversity and inclusion, their practices often fall short. For example, universities often have an explicit or implicit bias toward STEM disciplines, which tend to have poor representation of women.145 Societal norms, often replicated in institutions, can affect women's attitudes and intentions, discouraging them from starting businesses either by shaping gender roles¹⁴⁶ or creating exclusive stereotypes.147,148 The entrepreneurship pedagogy has not been women-friendly149 and the image of successful entrepreneurs remains masculinized, following societal stereotypes, in general entrepreneurship curriculum. Socially constructed gender stereotypes, which are "about the characteristics and attributes associated with each sex," are among the most important factors that affect men and women's entrepreneurial intentions.¹⁵⁰ Undergraduate entrepreneurship education tends to have low representation of women.¹⁵¹ Again, intersectionality is important: for example, a recent study found that "the key to successful entrepreneurship education for Indigenous peoples is the combination of an empowering pedagogical approach and socio-culturally relevant content."152

<u>TABLE 3</u>
Distribution of organization type

	Count of organization	Proportion of ecosystem
Community	82	3.2%
Government	153	6.0%
Primarily Business Support Organizations	1618	63.5%
Primarily Financing	458	18.0%
Primarily Research and Education	239	9.4%
Total	2550	100%

Enabling Conditions and Barriers to Women

The Global Entrepreneurship Monitor (GEM) identifies a number of factors that can promote entrepreneurship, including government policies and programs, socioeconomic conditions, technology infrastructure, research and development policy, culture, and more.¹⁵³ These are then assessed across countries by expert panels to better understand what conditions exist that advance entrepreneurship. Canada, historically, has ranked highly on the international stage when it comes to these enabling conditions.

Policies and programs are critical but a review of over 30 years of policy research found that most policy implications presented to date were "vague, conservative, and centre on identifying skills gaps in women entrepreneurs that need to be 'fixed."154 Recommendations for enhancing enabling conditions for women entrepreneurship most often include increased access to SME financing;155 gender-specific SME training and development support services;156,157 onestop access to information hubs; increased access to federal procurement;158 support for internationalization; 159 and promotion of entrepreneurship as a career option.¹⁶⁰ The Canadian Taskforce for Women's Business Growth recommends policy changes including: supporting and growing womenowned businesses; increasing the number of women in STEM; attracting women entrepreneurs; encouraging women to start businesses; increasing women's access to capital; and advancing women as leaders in the private sector.¹⁶¹,¹⁶²

Research looking at broader socio economic trends, sometimes with unexpected results, further assists in understanding enabling conditions and what is needed to enhance them. Combining data on OECD countries from a variety of sources, a good country risk score combined with a low presence of

women in power was associated with high women entrepreneurship, while high labour force participation by women was associated with low levels of women entrepreneurship.¹⁶³ This suggests that "push factors", or necessity, are often important drivers of women's entrepreneurship. Regulatory frameworks can also have important gender implications particularly as women tend to concentrate on different sectors than men. Taxation policies are often thought to encourage or discourage entrepreneurship generally but few have applied a gender lens to understand the implications for women more specifically. In Canada, for example, a golf membership may be considered a legitimate business expense while childcare may not.164

Infrastructure is also critical as an enabler or barrier. Generally for example, digital infrastructure and access to high speed internet can be a driver or barrier across industries and this is particularly true for women who represent a higher proportion of internet based start ups (see below).165 In Canada, and for women, there are important differences in access and services levels regionally and between north and south. When we consider rural communities and communities in the north, access to infrastructure becomes more important and includes not just technology, but transportation, government services and even affordable housing, food and clean water.166


With the Women Entrepreneurship Strategy (WES), Canada is one of the first jurisdictions in the world to adopt a whole-of-government strategy to advance women entrepreneurs. WES includes a number of components and commitments from virtually every federal department to promote women entrepreneurs. WES, the Government of Canada is attempting to address



deficiencies in women entrepreneurship and advance solutions, a nation-wide initiative that seeks to help double the number of women-owned businesses by 2025.168 By advancing women's economic participation in the economy, Canada can add up to \$150 billion in GDP.¹⁶⁹ The WES program also aims to help women grow their businesses through access to financing, talent, networks, and expertise.170 The "whole of government" approach seeks to apply a gender and diversity lens across all government functions - from skills, to innovation, to agriculture, to procurement - and asks "what can be done to support women and diverse entrepreneurs". Of course the impact will depend on the implementation but while other countries have undertaken initiatives targeting women, none are as comprehensive or systematic as Canada's.

Some researchers take a global perspective across nations¹⁷¹ and some tend to highlight country-specific approaches. 172, 173 According to one feminist analysis, motherhood and social norms were critical factors across countries.¹⁷⁴ Motherhood, which is a representation of household and family conditions, has a greater impact on women than men and thus affects women's entrepreneurship dramatically.¹⁷⁵ For example, domestic contributions vary drastically between women and men; while women spend an average of 50.1 hours weekly on childcare and household chores, men average 13.8 hours.¹⁷⁶ These pressures are reinforced by cultural norms. Consequently government policies affecting women entrepreneurship include those social policies that may provide portable benefits, parental leave, and universal daycare.177

A comparison of policies and programs in other jurisdictions shows common elements: a focus on education, on experience and incubation, on building networks, access to capital and providing other business support mechanisms (See Table 4).



<u>TABLE 4</u> Comparison of women entrepreneurship policies across jurisdictions

Country	Education	Experience	Networks	Access to Capital	Context
Australia	Financial Literacy program	Business management advice & capability programs	Innovation Connections		
Canada		Women's Business Centres	Networks; Associations	Micro loans	Women's Business Centres.
Germany		National Co-ordination Office for Women Entrepreneurs	Networks	Various financial initiatives	National Co-ordination Office for Women Entrepreneurs; Various measures to reintegrate women into employment; Project "FRAUEN unternehmen" addressing need for visibility of women entrepreneurs
Ireland	Going for Growth program	Networks	Various financial programs		
New Zealand					Māori Women's Development Inc. initiative.
Northern Ireland	Various business training and advice programs	Women in Business Network			
Norway		Mentoring	Networks	Competitive prize funds	Improving welfare benefits for entrepreneurs
Pakistan	Women's Study Centres	Skills Development Centres; Reservation of seats for women in the National Assembly.		The First Women Bank Ltd	Crisis Centres; childcare Centres; Working Women's Hostels
Spain		Business Support Program for Women (PAEM); Program of Development for Women Potential Managers.		Micro Credit programs	
Sweden	Business Ambassador Program (in schools)	Regional Resource centres; Program promoting women's entrepreneurship.	Networks		Regional Resource Centres (Established to create gender equality)
Tanzania		Women's Entrepreneurship Development Unit	Tanzanian Women Chamber of Commerce (TWCC)	SERO - Business Women's association involved in leasing & financing	Women Entrepreneurship Development Unit (SIDO-WED)
UK		Women's Business Council (WBC)		Coast to Capital LEP	The Alison Rose Review of Female Entrepreneurship Women's Business Council (WBC); Mentoring programs – 'Get Mentoring'/'Mentor-me'.
USA		Women's Business Centres		'InnovateHer' program; 'JOBS' funding initiative.	Women's Business Centres; Women's Equity in Contracting Act; Women-Owned Small Business Contract Prog.

Source: Henry, C., Orser, B., Coleman, S. and Foss, L. (2017), "Women's entrepreneurship policy: a 13 nation cross-country comparison", International Journal of Gender and Entrepreneurship, 9 (3), 206-228. https://doi.org/10.1108/IJGE-07-2017-0036



Culture and Entrepreneur Stereotypes

Cultural narratives, norms, and stereotypes about what kinds of people are effective entrepreneurs often have excluded women and can be a barrier to women entering entrepreneurship. Research shows they also make it difficult for women to access the resources they need.¹⁷⁸,¹⁷⁹ Cultural norms are one of the most important tools to increase venture creation among women globally. 180 As Welter notes, "[s]ocietal attitudes influence the extent to which women entrepreneurs are a tolerated, accepted, or encouraged phenomenon."181 Society thus legitimizes or restricts entrepreneurial actions based on culturally accepted role models. These leaders have an influence on the acceptance of entrepreneurship as a viable career path, as well as on identifying who is suitable for which types of entrepreneurship.182

In the media, the entrepreneur is often depicted by a range of male tropes, while women are underrepresented and or depicted only in relation to domestic affairs.¹⁸³ For example, men dominate reporting on topics such as technology, politics, and world affairs, while women reporters more often report on culture and lifestyle.¹⁸⁴ Women in the media are also frequently younger than men, with a heavier focus placed on their appearance.¹⁸⁵ They are also more likely to be depicted within the home.¹⁸⁶

Gender identity, represented by the dimensions of masculinity and femininity, impacts differences in entrepreneurs' career preferences.¹⁸⁷ For instance, in many countries, entrepreneurial activities perceived as relatively masculine occupations.¹⁸⁸ Cultural and societal stereotypes cause differences between men and women on evaluation of new business opportunities as well.¹⁸⁹ Also important are the ways in which societal stereotypes of entrepreneurship, at least in North America and Europe, are highly gendered with women

significantly underrepresented in stories of entrepreneurship. 190, 191, 192 In general if one is asked to name an entrepreneur, the association is likely to be with Steve Jobs, Mark Zuckerberg or Bill Gates - white men from the tech sector. This not only discourages girls and women from identifying themselves as potential entrepreneurs but wields significant influence over the expectations that women entrepreneurs may face.

Gender identity, represented by the dimensions of masculinity and femininity, impacts differences in entrepreneurs' career preferences. For instance, in many countries, entrepreneurial activities perceived as relatively as masculine occupations.

New research in Canada shows how pervasive these stereotypes are. For example, a new study,¹⁹³ undertook a content analysis of Canada's national newspaper, The Globe and Mail from April 2017 to March 2019, and found that 60 of 149 articles dealing with entrepreneurship, only quoted men as entrepreneurs or subject matter experts, compared to 24 which exclusive referenced women. Of the articles, 19 were specifically about women entrepreneurship, mostly talking about the barriers women face. Even more interesting is the way in which the entrepreneurs are presented. Men are typically presented as "born" entrepreneurs, pursuing their passion. Women are more likely presented as pursuing entrepreneurship of necessity or as an extension of their professional work. There is also evidence that suggests that the word "entrepreneur"



is not one that most women immediately identify with or aspire to in contrast to words like "changemaker." Further research is underway to understand the ways in which stereotypes shape perceptions of entrepreneurship and particularly the aspirations of women in Canada.

Decades of research show gendered and culturally specific assumptions about leadership can act as barriers to women, 195, 196, 197, 198, 199 as well as stereotypes of entrepreneurship. 200, 201, 202 For example, "woman lawyer," "woman president," and "woman doctor" are language constructions that suggest gender-based deviations from the norm, as does the term "woman entrepreneur." 203 These norms are reflected in the language that describes women entrepreneurs competing for funds and their outcomes compared to men. 204

Stereotypes also complicate advancement for immigrants 205, 206 and Indigenous people. 207


Implicit stereotypes can create deep structural barriers to inclusivity, such as the preoccupation with STEM²⁰⁸ in policies and programs aimed at advancing entrepreneurship and innovation. This often has the unintended consequence

of excluding women, who tend to be more concentrated in the service sector.²⁰⁹,²¹⁰ Discourse on innovation tends to synonymize the term with technology, which excludes many of the innovations offered in other fields where women entrepreneurs are more prominent.²¹¹,²¹² The exclusion of freelance artists and social entrepreneurs results in further exclusion of women who are overrepresented in these domains²¹³, ²¹⁴, ²¹⁵, ²¹⁶ despite the inherently entrepreneurial nature of freelance art.217 Moreover, while the potential of "bottom-of-the-pyramid" entrepreneurship²¹⁸ is recognized as a pathway to economic inclusion for women in emerging economies, it is mostly excluded from discussions of entrepreneurship in Canada.

Stereotypes exist on the internet as well. When we do a Google image search for "entrepreneur person" – or just "entrepreneur" (May 2, 2019, from Canada) a small number of women who show up in the results. There are a couple of women who show up. And, if we page down several times we basically see the same results appear. This is representative of a bigger, broader issue of gendered stereotypes of "entrepreneur" (Figure 14).

FIGURE 14

Google image search of the term "Entrepreneur Person"





Financing Canadian Women Entrepreneurs

Much of the research asserts that women are less likely to seek growth financing, including equity capital, than are men.²¹⁹ Majority women-owned SMEs are less likely to seek credit from financial institutions or to seek financing from family and friends.²²⁰ They are unlikely to get supplier credit or capital leases, but are more likely to receive government loans, grants, or subsidies.²²¹ Firms wholly owned by men are four times more likely to report receiving venture capital than firms wholly owned by women.²²² Men-owned firms are also more likely to use trade credit, capital leasing, venture capital, or angel funding while women-owned businesses are more likely to use a source of government funding.

The vast majority of SMEs (over 83%) used their own personal financing to start their business.²²³ However, the share of womenowned firms using external financing for start-up funding (32.6%) is lower than that of men-owned firms (37-38%). Similarly,

among businesses that were wholly owned by women, only 37.4% of received external financing in 2017, and most of these businesses(90.6%) did not apply because financing was not required for their business. Rates of borrowing from friends and family or using retained earnings is nearly equivalent between women-owned and men-owned firms.²²⁴ Table 5 shows the sources of startup funding used by SMEs by share of women ownership. It is important to note that a single firm can use more than one source of funding and usually does. Of businesses that were wholly owned by women, 68.3% received finance from a domestic chartered bank, 23.8% from a credit union, 8.6% from government institutions, and 1.3% from an online alternative lender.²²⁵

The reasons behind women entrepreneurs' struggle with securing financing are multifaceted and are often considered to be a result of women's choices. For example,

<u>TABLE 5</u>
Start-up funding by women ownership share (2017)

Charle Ha Francisco	Women Ownership Share						
Start-Up Funding	None	1% - 49%	50%	51% - 99%	100%	>50%	
Credit from financial institutions	38.0%	36.5%	39.4%	36.8%	31.8%	32.6%	
Personal financing used toward your business	83.0%	83.7%	86.5%	83.4%	84.1%	84.0%	
Financing from friends or relatives of business owner(s)	16.8%	18.2%	17.3%	18.8%	15.7%	16.2%	
Retained earnings (from previous or other business)	11.6%	11.6%	12.8%	18.0%	11.1%	12.2%	
Trade credit from suppliers	17.9%	14.2%	17.9%	14.5%	9.3%	10.1%	
Capital leasing	12.9%	11%	9.2%	5.0%	7.8%	7.3%	
Government loans, grants, subsidies and non-repayable contributions	3.8%	4.2%	3.6%	6.2%	4.7%	4.9%	
Financing from angel investors and venture capital providers	2.4%	3.2%	0.8%	0.9%	0.6%	0.6%	
Other	2.3%	3.6%	1.7%	5.6%	2.3%	2.8%	

Source: ISED (2018). Survey on financing and growth of small and medium enterprises (SFGSME), 2017. Innovation, Science, and Economic Development Canada, Government of Canada. https://www.ic.gc.ca/eic/site/061.nsf/eng/03086.html.



some claim that women are risk averse²²⁶ and fear failure.²²⁷ As a result, they prefer to rely on savings. Even in the tech sector, 80% of women founders use personal savings as a main source of funding. Women tech founders also less likely to seek funding from friends, family, networks, and acquaintances (5% for women vs. 23% for men).²²⁸

In 2015, women-owned enterprises had lower growth rates and lower growth intentions compared to those owned by men.²²⁹ Several barriers affect their growth, such as "rising business costs, fluctuations in consumer demand for products or services, and increasing competition."230 In 2007, the rates of "requested external financing" were similar for men-owned enterprises, women-owned enterprises, and equally-owned enterprises.²³¹ In 2011, the rate was lower for women-owned enterprises (29%) than those owned by men (37.5%) and those owned equally by men and women (36.6%).232 Women are more likely to be "discouraged borrowers" and find it "too difficult or time-consuming" to apply and acquire financing than men.233

Majority women-owned SMEs had a lower "ratio of authorized to requested debt financing" than majority men-owned SMEs in 2011, but the difference was not significant in 2014. The interest rates on debt financing were on average one %age point higher for women-owned enterprises than men-owned firms in 2011, but the difference was not statistically significant in 2014.²³⁴

There is extensive research suggesting that women face barriers to financing and that the implications are significant for the global economy.²³⁵ Both academic and popular publications indicate that women face structural barriers and economic discrimination reinforced by laws as well as culture; women are thought to be untrustworthy and risk-averse around the world.²³⁶

There is extensive research suggesting that women face barriers to financing and that the implications are significant for the global economy. Both academic and popular publications indicate that women face structural barriers and economic discrimination reinforced by laws as well as culture; women are thought to be untrustworthy and risk-averse around the world.

There is little doubt that societal, institutional, and individual factors play a role in women's access to funding. This can include pervasive stereotypes and bias, but also processes and practices in financial institutions largely shaped by men-dominated systems. Canadian venture capital firms are also highly gendered, with women comprising only 15.2% of partners and 11.8% of managing partners in these firms.²³⁷ Women's preferences and behaviours also play a role. For example, they are more likely to think of themselves as "discouraged borrowers" than their men counterparts.²³⁸ Discouragement is also central to understanding the experience of entrepreneurs of colour as it affects how they choose to distinguish between unnecessary challenges and worthy opportunities.²³⁹

There is evidence of efforts being made to bridge these gaps. Recommendations from task forces on women entrepreneurship around the world have been a call to action.²⁴⁰ Some have responded with clear strategies and accountability metrics. For example, BDC Capital's Women in Technology Venture Fund, which invests directly in women-led tech companies, venture funds with women partners, and also works with partners to further develop the ecosystem. In the UK, Investing in Women Code works to convince



banks and VC to commit to tracking and publishing key performance indicators on funding for women entrepreneurs (e.g., average account value). Canadian financial institutions are increasing their targeted support for women entrepreneurs, but impacts of these new approaches are as yet unclear.

However, more recent research suggests cause for optimism. Some of the differences between men and women are diminished when size and sector are accounted for in the data. For example, when controlling for certain factors, women entrepreneurs were equally likely to receive access to financing as compared to men.²⁴¹ When examining gender differences among Canadian SME owners seeking external financing (including commercial debt, leasing, supplier financing, and equity capital), and after controlling for size and industry sector as well as potential gender differences in owners' strategic choices (application rates) and financiers' evaluative responses (turndown rates), research has suggested that businesses that were majority owned by women were just as likely as men to seek external financing but not equity capital. It also concluded that men and women business owners that do apply for financing were equally likely to obtain capital."242

Still, the empirical literature on gender differences in borrowing, risk, and defaults is lacking, particularly in Canada. A US study indicates that single women, controlling for age, educational attainment, race, and income (but not family status) tend to have higher installment loan balances, higher revolving credit utilization rates, and greater prevalence of delinquency and bankruptcy histories than otherwise comparable single men. Reflecting such differences in debt usage and credit history, on average, single woman (sic) consumers have lower credit scores than comparable single men consumers."²⁴³

Other scholars note that women are more likely to receive higher interest rates and poorer term sheets, thereby increasing the financial burden of borrowing. Women are less likely to rely on credit, for example, to finance their business activities, and others show a higher dependence on certain kinds of financing, including high-interest "doorstep financing" or payday loan services. At the same time, there is some research that suggests women in the US are better at repaying mortgages compared to men. But pricing is tied to credit characteristics not performance, and women actually pay more relative to their actual risk than do men. Despite their better performance, women are more likely to be denied a mortgage than men.244

Similarly global research on microfinancing that considered 350 microfinance institutions (MFIs) in 70 countries, found holding a higher %age of women clients in MFIs is associated with lower portfolio risk, fewer write-offs, and fewer provisions, all else being equal. Interaction effects reveal that, while focus on women is generally associated with enhanced repayment, this trend is stronger for nongovernmental organizations, individual-based lenders, and regulated MFIs.245 Nevertheless, microfinancing studies around the world, including a recent one in Brazil, have shown that, all things equal, women entrepreneurs receive smaller loans and induce smaller losses for the lender.246 "Although [more reliable] than men, women entrepreneurs [...] seem to undergo a never-ending curse."247 Other research has confirmed that this is also true for microfinancing in Canada, although large-scale studies on mainstream financial institutions are limited. While some have advocated for a more gender-neutral approach to banking to remove barriers to women, others have argued for a more gender-intelligent approach, tailoring approaches to women's needs.

Exporting by Women Entrepreneurs

Exporting by women entrepreneurs in Canada remains low, potentially due to a lack of knowledge of trade policies and opportunities. Networking and training opportunities may increase rates of export by women entrepreneurs and, indeed, trends in this area are promising.

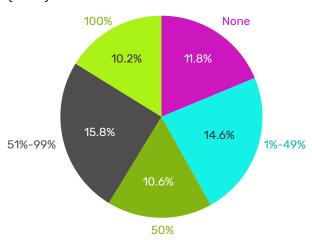
As the numbers of women entrepreneurs increase, so do considerations of the pathways to business growth and expansion. One such manner is through export. Almost 85% of Canadians included in the 2016 GEM Canada Report on Women's Entrepreneurship indicated they were interested in becoming an entrepreneur.²⁴⁸ This suggests that there are vast opportunities for women entrepreneurs to choose exporting as a road to business growth and expansion beyond the Canadian market. However, many women entrepreneurs are not aware of trade opportunities that could benefit their businesses, including information available through the export ecosystem. The knowledge gap related to trade policies and export opportunities for women entrepreneurs serves, in conjunction with a lack of access to appropriate capital, as a barrier to successful business growth outside of the Canadian market.

Women who have succeeded in expanding their businesses through export are often those who have participated in relevant training and programming, and have attended conferences and tradeshows.²⁴⁹ Networking and training contribute to higher levels of confidence and to the development of international business networks.250 Women who have experienced difficulty breaking into export markets lacked connections to appropriate networks and supports. These difficulties reinforce the underrepresentation of women as mentors, potential investors, and grant and funding opportunities. This, in turn, compounds the barriers that prevent women entrepreneurs from pursuing export opportunities.251

In 2017, 11.7% of SMEs had some exports: 12.2% of majority men-owned small businesses and 10.8% of majority womenowned small businesses were engaged in exporting. 252 However, 15.8% of majority but not solely women-owned (51-99%) small businesses had the highest share of export activity while around 10% of both solely women-owned and 50% of women-owned small businesses were engaged in exporting. The table below outlines the total number of SMEs by export status and %age of ownership by women.

FIGURE 15

Export status by women ownership share (2017)



Source: ISED (2018). Survey on financing and growth of small and medium enterprises (SFGSME), 2017. Innovation, Science, and Economic Development Canada, Government of Canada. https://www.ic.gc.ca/eic/site/061.nsf/eng/03086.html.

In 2017, the share of majority women-owned businesses that export nearly doubled, growing from 5.9% in 2007²⁵³ and 5% in 2011,²⁵⁴ to 10.8% in 2017. Sectoral shifts partly explain the increasing propensity of womenowned SMEs to export and the subsequent closing of the export gap between womenand men-owned SMEs.²⁵⁵ Between 2011 and 2017, women-owned businesses increased both their import and export intensity. Those engaging in e-commerce are more likely to import and export than those without an online presence.²⁵⁶



The most important trends between 2011 and 2017 include:

- an increase of the share of women-owned SMEs in manufacturing,
- > a decrease in the share of women-owned SMEs in accommodation and food services.
- > an increase of the share of women-owned SMEs in wholesale trade, and
- > a decrease in the share of women-owned SMEs in transportation and warehousing.²⁵⁷

The change in share of women-owned SMEs in an industry can be driven by either or both of two factors: 1) the overall growth of that sector relative to the general economy, and 2) an increased or decreased number of women-owned businesses entering the export arena. For example, the share of women-owned businesses in transportation and warehousing declined between 2011 and 2017. This suggests a higher rate of entry in that industry by men-owned businesses.²⁵⁸ The opposite occurred for wholesale trade, in which the share of women-owned businesses grew during that time.259 The growth in the share of total women-owned businesses in manufacturing is due more to the decreased presence of women-owned enterprises in other industries like accommodation and food services. In information and cultural industries, and in professional, scientific, and technical services, however, the share of women-owned firms increased. Since these industries have a higher propensity for exporting, they represent an opportunity for more women entrepreneurs to engage in export activities.260

Entrepreneurs are embedded in societal contexts with organizations and institutions that may promote or constrain their success. And while there is little doubt that entrepreneurial attitudes, skills and behaviour are affected by these forces, individuals have agency and make choices. Understanding these factors is also critical.



Individual Preferences: Encouraging Entrepreneurial Intent and Confidence in Women Entrepreneurs

For a long time, research on entrepreneurship was dominated by a focus on individuals - a variant of "great man" theories and guestions of whether or not entrepreneurs were born or made. Proactive personality, entrepreneurial self-efficacy, and creativity have all been positively correlated with entrepreneurial intentions.261 Self-sufficient individuals have the confidence to perform tasks associated with entrepreneurship and are likely to persist when problems arise. At the same time, research shows that entrepreneurial self-efficacy does not necessarily predict the intentions of someone to engage in social entrepreneurship. This finding has profound implications for how we define, assess and promote entrepreneurial intent. Traditional instruments used across systems (e.g., the GEM survey) to understand entrepreneurial intent may unintentionally embed bias toward certain types of entrepreneurs or certain types of entrepreneurship.

At the individual level, the attitudes, skills, choices, and behaviours of potential entrepreneurs are important²⁶², ²⁶³, ²⁶⁴ and their contexts (e.g., resources, family situation, geographic location) have a profound impact on whether a person intends to become an entrepreneur or social entrepreneur. The ability to spot and seize opportunities has also been linked to individual alertness,265 individual cognitive frameworks,266 and individual access to knowledge and experience.267 Some research considers whether entrepreneurs are "born" or "made" and examines ways of assessing and developing entrepreneurial intent and skills,268,269 including psychographic testing and surveys.²⁷⁰,²⁷¹ A recent study found that variability and the average level of entrepreneurial self-efficacy participants displayed during training were positively related to business ownership.²⁷²

Entrepreneurial self-efficacy refers to people's confidence in their ability to perform entrepreneurial tasks and to create a business, as it is a mechanism that enables people to self-generate the motivation to enact their intentions.²⁷³,²⁷⁴,²⁷⁵

According to social cognition theory, selfefficacy is a motivational mechanism that has two functions for goal achievement: first, it promotes the development of goals and second, it strengthens the link between goals and goal achievement. It is argued that self-efficacy is dynamic and an overabundance can negatively influence performance. This again underscores the ways in which a gendered lens may influence entrepreneurship measures and strategies, given the expansive literature on the socialization of girls, the confidence gap, and the ways in which many of the processes associated with entrepreneurship are underpinned by stereotypes that reinforce its gendered nature. Entrepreneurial intent and behavior is affected by personal characteristics that include demographic (age, formal education, family, professional experience, marital status, and gender), as well as social and psychological variables (including motive, value sets, and attitudes) that are developed by each individual through the socialization process (family history, formal and informal education, professional experience).276 Research to date has focused on specific personality traits among entrepreneurs, notably: creativity and innovativeness, a need for independence and autonomy, a need for achievement, a tendency to take moderate risks, and an internal locus of control.²⁷⁷,²⁷⁸,²⁷⁹,²⁸⁰ Some have compared gender samples, 281, 282, 283 often using a standard survey instrument.²⁸⁴ There is considerable debate about whether entrepreneurs are born or made and most



Women face barriers like limited management and business training, difficulties with business planning, lack of mentoring, and limited financial understanding.

research suggests that there are many complex factors that shape the aspirations and behaviours of women entrepreneurs.

Additionally, according to the Women's Enterprise Centre Fall 2019 Survey by the Forum for Women Entrepreneurs (FWE), women face barriers like limited management and business training, difficulties with business planning, lack of mentoring, and limited financial understanding. Other barriers cited include instability of consumer demand, obtaining financing, profitability issues, and HR issues. Past and current research found that women had lower perceptions of their start-up skills, 285, 286, 287 more fear of failure than men,288 and tend to become shareholders of a company rather than starting one from scratch.²⁸⁹ The OECD points out that women around the world are "less prone to taking the entrepreneurial plunge" than men,²⁹⁰ suggesting that risk aversion could play a role in the growth of womenowned enterprises.

However, access to support remains a major issue, and perhaps women would feel entrepreneurship was less risky if they had access to similar supports as men. Approximately 65% of women state that they would be able to access training to start up their business, compared to 73% of men.²⁹¹ Only 50% of women state that they would be able to access the money required to start up their businesses, compared to 60% of men.^{292,293}

Unfortunately, this lack of access to support is increasingly being reframed as a difference in risk perception or is tied to stereotypical tropes such as women expecting to be unsuccessful because they anticipate bias.

Post-secondary institutions, private incubators, and non-profits invest considerable resources in providing entrepreneurial training and education programs, impacting individuals in important ways, but their impact is inconclusive. 294, 295, 296 Conventional approaches to the entrepreneurial mindset focus on the ability to sense, act, and mobilize, 297, 298, 299, 300 rather than considering the environment in which women entrepreneurs operate.301,302 In the field of entrepreneurship, characterized as an alpha-male environment, stereotypically male behaviours and characteristics are rewarded and encouraged, disadvantaging women founders. 303 Other research shows that when gender and occupational roles collide, it amplifies backlash toward women; this perceived incongruity between entrepreneurship and femininity is thus a major barrier to women.³⁰⁴ Some argue that women are disadvantaged, not because they are women, but because of role incongruity between being a woman and being an entrepreneur.305 On the other hand, there are significant gender differences in the language used to assess women for funding, with one study demonstrating strong connections to stereotypically male traits and the way in which notions of entrepreneurship are constructed.306

There is a dearth of evidence regarding how to develop successful entrepreneurs and the core competencies (skills, attitudes, and behaviours) needed for success.

There is considerable work that contrasts entrepreneurs with other professionals but much of this does not have a gender lens. 307 "If they can do it, how hard can it be?," says Lynne Hamilton, consultant and past chair of Equal Voice. Confidence and resilience are key, but many women suffer from imposter

syndrome and set their sights too low. As early as the third grade, little girls outperform little boys in both English and Math, but express less confidence than boys. Whether it is in the halls of large corporations, the rough and tumble of political office, or the "bro culture" of incubators, men who have 50% of what it takes are likely to go for gold while women who have 90% of what it takes, are not. 309

In their book, *Women Don't Ask*, Linda Babcock and Sara Laschever claim women lose out by not making demands.³¹⁰ Women, in particular, are socialized to be giving and generous, and to respond to the needs of others sometimes missing opportunities simply because they do not make clear what it is that they want and need. Networking, mentoring, and sponsorship are all proven to be critical to success but waiting for help to be offered may mean missing out.

At the end of the day, no two individuals are alike. It is always dangerous to genderize or ascribe characteristics based on sex (see text box). ³¹¹ Some women conform to feminine stereotypes and find themselves disadvantaged because they do not fit the entrepreneurial stereotype. Other women are aggressive and bold, but disadvantaged because they do not align with feminine norms. Nevertheless, the research confirms tendencies and trends but also advises that, despite progress, there is much left to do to disrupt gender stereotyping. ³¹²

DEFINITION:

Sex is defined as "the classification of living things, generally as male or female according to their reproductive organs and functions assigned by chromosomal complement," whereas gender is defined as "person's self representation as male or female, or how that person is responded to by social institutions based on the individual's gender presentation. Gender is rooted in biology and shaped by environment and experience."

Measuring Performance: What Counts? What Should Count?

Metrics, accountability and transparency are critical to bridging the implementation gap between good intentions and effective actions. Peter Drucker famously said, "What gets measured gets done?" But deciding what and how to measure, as we have seen, has a profound impact on who gets included and excluded and how we define success. Additionally, as we have stressed above, given the ecosystem approach we need measurement approaches that can help assess different levels and components. Finally, while measurement is important, we have to ensure that there is balance between qualitative and quantitative approaches. Numbers can help paint a picture, but qualitative data is what explains it. As Einstein said, "Not everything that counts can be counted, and not everything that can be counted counts." Global organizations including the World Bank, the Work Economic Forum, the OECD and others have attempted to model and assess national innovation ecosystems using different dimensions thought to affect competitiveness, entrepreneurship and innovation.313

The Global Entrepreneurship Monitor also attempts to provide measures of enabling conditions through expert interviews which focus on issues including entrepreneurial finance, government policy, government entrepreneurship programmes, entrepreneurship education, research & development transfer, commercial and legal infrastructure, market openness, physical infrastructure, cultural, and social norms.314 However, efforts to apply a gender and diversity lens to these ecosystem elements are less common. While some claim to evaluate "the best places for women entrepreneurs", their methods are sometimes problematic, for example looking at volume



Women are less likely to become entrepreneurs than men because they are less likely to achieve scale, or make the transition from self-employment to incorporating and hiring employees.

without adjusting for population.³¹⁵ Others which focus on qualitative approaches and which examine the implications of policies, infrastructure, culture through a gender and diversity lens, like the Diversity Assessment Tool, may offer insights but do not currently produce data in a form that makes it easy to measure, compare and rank.³¹⁶

Among the current measures of entrepreneurial intention and activity is the Global Entrepreneurship Monitor (GEM) which uses the Total Entrepreneurial Activity (TEA) index to measure the performance of entrepreneurship activities across different groups within a country or across countries. The TEA index indicates the share of early-stage entrepreneurs and business owners running a company that is 3.5 years old or younger. The share of women taking part in early-stage business activity increased from 10% to 13% between 2014 and 2016.³¹⁷

Similarly, the Business Development Bank of Canada (BDC) has tried to establish an Index of New Entrepreneurial Activity. The Index of New Entrepreneurial Activity focuses on the share of the labour force in Canada who "became independent workers and hired employees in the past year." The report also suggests that women are less likely to become entrepreneurs than men because they are less likely to achieve scale, or make the transition from self-employment to incorporating and hiring employees.

Given the importance of entrepreneurship in driving economic growth, it is hardly surprising that economic measures dominate the discussion. The macro level analysis of the performance of women entrepreneurs typically emphasizes economic measures such as company size, revenues, number of employers, growth, and propensity to export.

To date, evaluations of interventions aimed

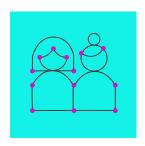
at advancing entrepreneurship generally and women in particular have been scarce and uneven. Admittedly there are difficulties in undertaking studies of impact over time particularly given the life course of many entrepreneurs and ventures but the result is that there is limited evidence on what works and what does not work in advancing entrepreneurship in general and women entrepreneurs in particular.319A recent review by The Evidence Network found showed that evaluations of entrepreneurial supports used a range of methods and data sources but tended to focus on five areas: the nature of clients, the nature of services, impact on capabilities, impact on performance, and broader impacts. Generally evaluations had a short term focus on the first three with a heavy emphasis on self assessment and satisfaction and less often had a focus on performance and broader impacts.³²⁰ However both scholars and practitioners have called for considering social as well as economic impacts. Jennings and Brush note that women entrepreneurship often involves the pursuit of goals beyond economic ones.321 In Radical Generosity, SheEO notes the opportunity inherent in a "holistic feminist model for women entrepreneurs [that] would produce outcomes superior to stand-alone funding, network, or education models."322 SheEO, for example, is pioneering new ways to measure social impact against the UN's Sustainable Development Goals (SDGs).323 Women may also, for a variety of reasons, not aspire to grow or to export but rather to sustain themselves. These issues concerning measurement and aspirations also apply to other segments of the population, such as Indigenous communities.



Unlocking Resources Women Need

Mettre à profit les ressources dont les femmes ont besoin





Spotlight on Diverse Women Entrepreneurs

Various groups offer different insights into the changing landscape of entrepreneurship for diverse women. This section highlights the differences in entrepreneurial climate, interest, and barriers for women from Quebec, immigrant women, Indigenous women, women in tech industries, as well as women in rural and northern communities. Entrepreneurship in the arts and creative industries, as well as social entrepreneurship, are also examined.

Women Entrepreneurs in Ouebec

Quebec and British Columbia have the highest rates of women entrepreneurship in Canada. 324 According to the 2017 Quebec Entrepreneurial Index,325 16.7% of women in Quebec demonstrated an intention to create or take over a business. The rate of intention has tripled over the last 10 years (5.4% to 16.7%). This number is even higher among individuals born outside of Quebec. Analyses conducted in 2018 for the Quebec Entrepreneurial Index³²⁶ demonstrated that intentions to start a business are twice as high among immigrant women as they are among Quebec-born women (30.9% compared to 14.9%). Quebec women represent a promising pool of entrepreneurship and these numbers challenge the widely held belief that women are either uninterested in or ill-equipped to start a business. In fact, in the last ten years, the number of firms created by women has increased notably.

The challenges identified in Quebec are not different than in other parts of the country – they include institutional barriers such as difficulties with funding agencies and a lack of business models prioritizing stability over growth. Social barriers include a misconception that entrepreneurship does not align with Quebec values, unbalanced gender role responsibilities between work and home, the absence of links between women

entrepreneurs and supporting organizations, a lack of support for immigrants, and a shortage of services and networks available to entrepreneurs. Organizational barriers include the invisibility of funding agencies, a lack of clear and inclusive language discussing funding options for women entrepreneurs, and the misuse of the terms entrepreneurs and *travailleurs autonome* (self-employed individuals).³²⁷

Femmessor

Quebec has long been a pioneer in progressive measures to support women's equality - with one of Canada's first woman premiers its first gender balanced cabinet and affordable childcare. 328 Entrepreneurship is no exception. Femmessor was created in 1995 and provides loans to business start ups of \$20,000-50,000 as well as growth acquisition or succession loans of \$20,000 to \$150,000. It also provides share capital for growth or acquisition projects of \$50,000 to \$250,000. Eliaible companies must be SMEs with at least one woman in a strategic role holding at least 25% of the shares. The organization which began in rural Quebec notes that women are often not majority owners but equal partners in farming enterprises. The organization provides human capital as well as financial capital including consulting, assistance, training and networking. To date the organizations has lent \$28 million to 1,200 businesses with a \$150 million investment value and estimates that it has created more than 5,500 jobs. Femmessor-supported companies have a 78% survival rate and the programs have supported more than 68,000 entrepreneurs with a high level of satisfaction (96%).329



Immigrant Women Entrepreneurs

A considerable amount of research emphasizes the importance of immigrant entrepreneurs for driving economic growth in Canada. Immigrants are more likely to pursue entrepreneurship than are Canadian-born individuals. 330, 331, 332, 333, 334 Recent research also shows that immigrant owned SMEs are 30% more likely to be considered high growth³³⁵ In Ontario, 34.7% of all start-ups are created by first-generation immigrants.336 Discrimination and blocked mobility in the labor market tend to influence immigrants' decisions to start their own business.337 In 2018, 33% of immigrants claimed that they had begun selfemployment due to a lack of suitably paying jobs, as compared to 20% of Canadian-born entrepreneurs.338 While many immigrant entrepreneurs engage in entrepreneurship out of necessity³³⁹ due to exclusion from traditional job markets, many immigrants also choose entrepreneurship.340 However, recent literature has noted that many newcomers choose entrepreneurship because they view it as a desirable and flexible career path.341 Immigrants who enter self-employment often choose to remain self-employed even if offered a job with comparable income.³⁴² Highly skilled immigrants, in particular, use

Immigrant entrepreneurs are diverse. Cultural restrictions and family obligations may exclude women from traditional jobs; self-employment can offer empowerment and economic success.

their education, experience, and transnational ties to start firms in professional services, creativity, and technology sectors, often voluntarily leaving jobs as a result of new venture opportunities.³⁴³ Additionally, immigrants may also be more likely to place a high emphasis on research and development, and pursue ventures based on radical innovation.³⁴⁴ While there is growing research on immigrant entrepreneurs, there is less specifically focused on the experience of women immigrant entrepreneurs.

However, over the past 10 years, women only make up 36.1% of self-employed immigrants compared to 38.5% of Canadian-born self-employed. Immigrant entrepreneurs are diverse and the proportion of self-employed individuals varies considerably by ethnic group. For example, women account for more than half (56.4%) of self-employed Filipino immigrants, 41.4% of self-employed Chinese immigrants and 40.8% of Latin American immigrants. More research is needed to understand differences across sectors.

Research has shown that immigrants face additional barriers to entrepreneurship compared to Canadian-born entrepreneurs, and even more so for women immigrants. They often lack the supports and tools needed to develop their entrepreneurial ventures despite often having better-than-average credentials, stronger entrepreneurial intent and aptitude, greater global knowledge, and more social capital.³⁴⁶



Research has shown that immigrant entrepreneurs face a number of critical challenges and that these are similar for both men and women. They include:³⁴⁷

- > a lack of knowledge of Canadian business practices, regulations, culture and norms
- a lack of knowledge of and access to programs, and an incomplete awareness of how to navigate them
- > language barriers
- discrimination and bias in competitions, screening processes, and access to funding
- > a lack of access to mentoring and networks

There is also research to suggest that they face barriers in accessing financing although they are also less likely than Canadian born SME owners are less likely to seek financing.³⁴⁸ Services that can address knowledge and skill gaps, as well as connect entrepreneurs to mentors and networks are crucial to developing a successful business. 349, 350, 351, 352 Despite the various organizations currently providing entrepreneurship support, studies show that immigrant entrepreneurs are often not aware of or able to access these services.353 In a 2013 report by Public Interest, 78% of immigrant entrepreneurs reported that they needed help starting their business, but less than 10% of these same people accessed formal support such as settlement services, business organizations, and municipal entrepreneurship programs.354

Scadding Court Community Centre

A number of initiatives have been developed to address the specific needs of immigrant entrepreneurs. One example is a collaboration between Ryerson University's Diversity Institute and Scadding Court Community Centre, home to Canada's first shipping container market, Market 707.355 The Women's Entrepreneurship Hub (WEHub) was funded initially by the Government of Ontario to explore entrepreneurship as a pathway to economic inclusion for women living in poverty. Designed around the needs of immigrant and newcomer women, the program is delivered primarily by entrepreneurs who have themselves the lived experience of being immigrants. Wrap around services including child care and transportation supports are provided and the program embraces female friendly pedagogy and lean startup methods. Preliminary evaluations suggest that the program not only has led to successful business development but also builds essential skills, confidence and networks which position participants for traditional employment.³⁵⁶ With funding from IRCC the program has been replicated in other provinces. Other programs specifically targeting women immigrant entrepreneurs are offered by ACCES Employment, the YWCA and others.

Indigenous Women Entrepreneurs

While Indigenous people report lower rates of entrepreneurship than the Canadian average, Indigenous women are more likely than other women to pursue entrepreneurship, particularly when self-employment is included. As discussed above, women are 36.2 % of self-employed Canadians but 40.2% of self-employed Indigenous people (as of the 2016 Census). However, there are significant differences among Indigenous communities based on distinctions between First Nations, Inuit, and Métis identity, as well as by region and whether or not they are living on reserve or off reserve.

Research on Indigenous entrepreneurs generally and Indigenous women in particular is limited. Existing research suggests that Indigenous entrepreneurs are more likely than non-Indigenous entrepreneurs to create businesses aimed at the collective benefit of their communities rather than to siadvance personal goals. 357 Other research has indicated that Indigenous people participate in social enterprise more than other Canadians because the models are more culturally appropriate.358 One study of Indigenous entrepreneurs in Atlantic Canada suggested for example that "sharing emerged as a dominant value, with competition seen as an opportunity for sharing skills, sharing customers to meet demand... This value was also reflected in a desire to see everyone succeed."359

Indigenous entrepreneurs face similar barriers experienced by Indigenous people in many communities to accessing services, financing, information and often basic infrastructure – not just technology but transportation, education and clean water. And for Indigenous women the barriers are amplified.³⁶⁰ The Indian Act also presents a structural barrier to economic prosperity, those living on reserve, for example cannot use any personal or real property owned by a band as collateral for a loan from mainstream

financial institutions. Aboriginal Financial Institutions (AFIs) often have limitations on the financing they have available and often are not designed to meet the needs of Indigenous women.³⁶¹ Additionally, there is anecdotal evidence to suggest that Indigenous entrepreneurs are more likely to be part of informal economies or self employment and may be less likely to register and incorporate businesses limiting access to many programs.

Indigenous women are more likely than other women to pursue entrepreneurial enterprises, particularly when selfemployment is included.

Data from the Canadian Council of Aboriginal Business (CCAB)362 identifies interesting trends among Indigenous women entrepreneurs. For example, Indigenous men and women operate different types of businesses. Sole proprietorships account for 67% of women-owned businesses, as compared to 57% of businesses owned by men. In addition, 31% of men own corporations, as compared to 20% of women. On average, women-owned businesses hire fewer employees than those owned by men (9 vs. 14, respectively) and, as of 2015, Indigenous women-owned businesses had less revenue growth. On average, Indigenous women rely on their personal savings as the main source of financing (60% for women vs. 52% for men), while Indigenous men use institutional sources like personal loans from financial institutions (54% for women vs. 62% for men) and business loans from financial institutions (53% for women vs. 61% for men).



There are also differences between the sectors in which men and women are involved. More women (74%) than men (54%) are involved in the service industry. Indigenous women entrepreneurs are underrepresented in construction (5% women vs. 15% for men) and natural resources (3% women vs. 13% for men). Indigenous women entrepreneurs are overrepresented in arts, entertainment, and recreation (15% women vs. 8% men), as well as accommodation and food services (9% women vs. 2% men).

However, there were some similarities between businesses owned by Indigenous women and Indigenous men. Both men and women experienced the same barriers to growing their businesses. The top three identified barriers were: overall economic conditions (35%), access to equity or capital (32%), and "government policies, rules and regulations" (31%). An additional barrier for business owners on reserves is Section 87 of the *Indian Act*, whereby corporations are ineligible for tax exemptions, leading to only 14% of businesses on reserve being incorporated.

Regional differences also play an important role. Women entrepreneurs in Indigenous communities in the Atlantic region are concentrated in the craft sector.³⁶³ Most of these women operate a micro-business (approximately 80%), are sole owners (around 84%), and operate their business on reserves (74%) or at a home-based location (86%).³⁶⁴

Issues around entrepreneurship definitions are important considerations in Indigenous communities. For example, 70% of Indigenous women entrepreneurs do not have employees. The number of Indigenous women entrepreneurs can change drastically depending on how entrepreneurship is framed and understood. If entrepreneurship does not include self-employment, then 70% of the potential Indigenous women entrepreneur population will be excluded as entrepreneurs.

NextStep to Success

While there are a limited number of programs targeting Indigenous women entrepreneurs across Canada, programs that targeted Indigenous women have seen great success. Some like the NextStep to Success program of the Alberta Women Entrepreneurs are partnerships between organizations and local bands and economic development agencies. The Canadian Council for Aboriginal Business – has a dedicated Indigenous Women Entrepreneurship Fund to support small loans up to \$4000 with zero interest for majority owned businesses. The Women's Development Program in Saskatchewan provides interest free loans up to \$100,000. In British Columbia, the Indigenous Women's Business Network runs two incubators targeting Indigenous women. The Metis Women Entrepreneurs of Canada has developed a portal for Métis women. The Native Women's Association of Canada has an Entrepreneur Navigation Program to provide coaching, mentoring and training. Pauktuutit-Inuit Women of Canada also offers supports to women entrepreneurs.365



Tech Women Entrepreneurs

While Canadian women entrepreneurs are growing in number and are starting businesses faster than men, gender inequity among STEM business owners continues to be an issue. Notably, women entrepreneurs continue to face significant challenges in these men-dominated industries at higher rates than in other industries. The challenges are wide in scope and include lack of training and mentorship to difficulty raising capital. Research indicates that 63% of Canadian women faced challenges securing capital investment from venture firms and other sources to build their small businesses, as compared to 40% of men. Barriers also include a lack of women mentors, important because access to mentors and supportive networks allows women to navigate mendominated industry more strategically.366

The representation of women among STEM business owners is also hampered by the broad understanding that gender is a contributing factor preventing women in tech-related industries from advancement, when compared to other industries. The action of the also remains a challenge, with gendered stereotypes around defining that balance contributing to social stigma whereby working mothers are perceived as being either uncommitted to their families or uncommitted to their careers.

Preoccupation with defining digital clusters around technology infrastructure (hardware, software, services) rather than around the users of those technologies has also thus tended to exclude women. In terms of actual online activity, research shows women are equally active online as men and more active than men on some social media sites. ³⁶⁹, ³⁷⁰ Some have claimed that the internet is gender-blind and women have a strong online presence. ³⁷¹ A recent study found that more than 50% of online businesses recently launched were owned by women. ³⁷² While

entrepreneurship stereotypes are dominated by men tech entrepreneurs, Kylie Jenner, one of the world's youngest billionaires, made her fortune selling on Canada's Shopify platform. However, she is seldom front of mind when people think of entrepreneurs. Evidence suggests that the gender revenue gap between women and men entrepreneurs is reduced by 44% when e-commerce is included.³⁷³,³⁷⁴

There is evidence, however, of a gender gap related to technology adoption between small businesses owned by men and women.³⁷⁵ One study found that the difference between men and women entrepreneurs is minimal when it comes to product innovation, such as product novelty and the presence of competitors.³⁷⁶ However, more than 60% of women entrepreneurs at early-stage firms utilize technology that is more than five years old.³⁷⁷

Startup Canada Women Founders Fund


Acknowledging these barriers, there are new initiatives springing up to provide targeted support for women entrepreneurs in the tech sector. For example, the Startup Canada Women Founders Fund was established to support women entrepreneurs in STEM businesses through microgrants, as well as diverse services and programs to address the challenges faced by women entrepreneurs.378 The establishment of the BDC Capital's Women in Technology (WIT) Venture Fund is also significant, as it is one of the largest venture capital funds in the world dedicated to investing and funding women-owned technology companies through both direct and indirect investment and ecosystem development. Communitech's Fierce Founders program is another example and there are many more.



Rural and Farming Women Entrepreneurs

Just as images of entrepreneurship are strongly associated with men in technology, the focus of on entrepreneurship and innovation is very urban centric and often ignores rural and semi rural areas. Previous studies have noted that in spite of this bias in the literature, organizations such as the OECD highlight the importance of understanding that smaller communities and rural areas are important sites of entrepreneurship and innovation. In fact, in Canada, while overall, entrepreneurs are concentrated in urban areas, recent data shows that in certain rural regions, rates of self employment among women are higher than in the rest of the province (e.g., see for example Northern Ontario).379 The profile of women in rural and remote areas is telling:

- > 2.8 million women live in rural Canada, while another 176,000 reside in remote areas. This represents almost 18% of the total female population. Only 2% live on farm
- > 47% of Indigenous women in Canada live in rural areas.
- > 14% of rural women work in non-farm selfemployment.
- Only 20% of self-employed rural women earn an income of \$20,000 or more, compared to 31% of self-employed urban women and 43% of self-employed rural men.
- > Travel is a central challenge for rural Canadians, who face far higher travel costs than urban Canadians. Only 15% of rural women in Ontario who have poor or intermittent access to transportation are employed and almost half (44%) of these women have incomes less than \$10,000.380



More work is needed to unpack the different segments of women entrepreneurs working in rural and remote areas. One area of growing interest is women in farming. Even though they represent the quintessential example of risk and reward, farmers are often excluded from discussions around entrepreneurship.

Research to date on women entrepreneurs in rural and remote locations has been relatively scarce and has tended to focus on particular communities (e.g., the experiences of the Northern Womens Development Network in Manitoba;381 women in rural and sub-Artic locations,382 women in Yukon, Nunavut, and the Northwest territories³⁸³). Studies on Indigenous women, of which almost 50% reside in rural or remote areas were previously discussed, but include specific focus on different populations for example Inuit women. 384 Additionally, there is growing focus on farming women (and women in agriculture more broadly), even though these account for just over 10% of rural women entrepreneurs. 385 These groups are distinct in terms of context, sector, and the specific challenges that they face, however, some research has stressed the common challenges faced by both urban and rural women entrepreneurs³⁸⁶. Other research has focused on the additional barriers they face in terms of access to infrastructure, markets, suppliers and supports women in urban centres may take for granted. Women entrepreneurs working in rural communities for example have less access

to transportation, child care, labour, training, business supports, networking and mentoring opportunities.^{387,388} In remote communities the barriers are greater with access to subsistence requirements – housing, water, food, health care, safety.³⁸⁹

While virtually all sectors are becoming technology oriented - and agriculture is one example of the major sectors being transformed by artificial intelligence entrepreneurs in rural communities are often impeded by the lack of technological infrastructure.390 Access to broadband networks in Canada varies considerably across provinces. Some, like Saskatchewan have good access even outside of major centres, howeverothers communities like Northumberland less than 2 hours north east of Toronto have dead zones where the internet is unreliable. Access to reliable technology is fundamental for virtually all small businesses.

More work is needed to unpack the different segments of women entrepreneurs working in rural and remote areas. One area of growing interest is women in farming. Even though they represent the quintessential example of risk and reward, farmers are often excluded from discussions around entrepreneurship more broadly and women entrepreneurship in particular.391 In Canada, women are underrepresented as majority owners but often have shared ownership of farms. typically with their partner. In 1996, women in Canada accounted for 25 % of farm operators and this proportion has only increased to 29% % as of 2016³⁹² even though women have comparable or higher levels of education.

Farming is a highly gendered activity and the family farm is a stronghold of patriarchal labour.³⁹³ Men struggle to acquire professional status as farmers because of the discourse of the traditional family farm which restricts women's rights and confines them to unpaid work.³⁹⁴ The contributions of women often

become overshadowed by the image of the independent man farm owner who is responsible for making decisions related to the farm.³⁹⁵ Almost all women (97 %) report having witnessed or experienced barriers including balancing career and family, the old boys' club, and lack of role models.³⁹⁶ Other barriers include lack of access to training, opportunities, mentorship, self-confidence, and double standards.³⁹⁷,³⁹⁸

Farming requires significant investments and he cost of land can inhibit women from becoming farm owners. In 2016, Canadian female primary operators reported renting or leasing, on average, 233 acres more land than males. Borrowed land accounted for, on average, 71% of women operators' total land. Not many farms are solely owned by women and these farms tend to be below average in size.

Women farmers with higher education or previous career experiences are innovative, tend to diversify farm operations, and branch out into farm tourism or other forms of value-added agriculture which creates new economic or social value from its products. For example, turning fruit into jam by on-farm processing, distinctive production practices like organic farming methods, and brand identification.³⁹⁹

Women who inherit family farms may be left without family support for going against gender stereotypes that accompany the male-dominated world of farming. 400 These women may also struggle to network and navigate in the farming industry and may perpetuate the belief that they do not belong there. Farm women tend to be recognized as "incomplete farmers" who lack the physical, psychological, and social attributes vital for farming. 401 Women who are co-operators with their husband or another male typically maintain and reinforce the traditional gender division of labour whereby men perform labour-based tasks outdoors and women

remain in or near the home with duties like canning, food processing, marketing, and working in the vegetable garden or orchard, or with animals.⁴⁰²

PARO Centre for Women Enterprise

PARO Centre for Women Enterprise provides supports for women primarily in Northern Ontario providing financial support, procurement opportunities, business support, training and coaching with a particular focus on serving women in rural communities and Indigenous women. PARO is part of the larger Women Enterprises Organizations of Canada (WEOC) a national network of organizations supporting women entrepreneurs.

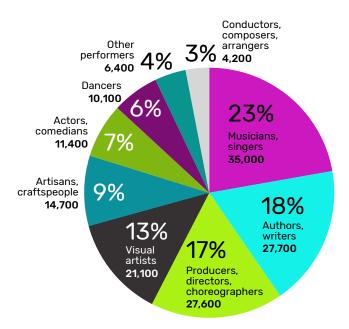
Farm Credit Canada (FCC) is the only financial institution devoted to agriculture and food. Its Women Entrepreneur Program is committed to empowering women in agriculture, agribusiness and food and focused on addressing: 1) increased access to capital to start or grow their business; 2)access to business and competency skill development for themselves and their business; and 3) access to tools, resources, and people to learn from and be inspired. FCC has dedicated \$500 million over the next three years specifically to help women entrepreneurs to start or grow their business.

Women Entrepreneurs in the Arts and Creative Industries

While the identity of "artist" is widely contested with distinctions often made between fine arts and commercial art and design and crafts, there is little doubt that a substantial proportion of artists, across disciplines, can be considered, in terms of the nature of their work and the way in which they make a living, entrepreneurs. Artists are rarely full time employees rather they tend to work in a number of irregular arrangements including contract or freelance work or pursuing arts as a "side gig" for their regular employment.

In Canada, for example, 52% of artists are self-employed, compared with only 12% of all Canadian workers. And Racialized Canadians are under-represented among artists (15%) compared with all workers (21%). Indigenous and immigrant workers are slightly under-represented among artists: Indigenous People (3.1% of artists and 3.9% of all workers) and immigrants (21% of artists and 24% of all workers).

FIGURE 16
Representation of Artists by Field



While many artists eschew associations with business, there is a growing body of research surrounding the nature of "artist entrepreneurs" and "entrepreneurial artists" or "cultural entrepreneurs".

According to Hernandez-Acosta for example, an artist entrepreneur in the fields of visual arts, performing arts, music or publishing is a cultural entrepreneur. Writers must pitch their work to editors; musicians seek promotors and gigs, negotiate contracts and copyright, fashion designers look for new projects, painters for exhibition opportunities, and photographers look for clients and exhibitors.


While Richard Florida famously focused on urban centres as drivers of the "Creative Economy" artist entrepreneurs are found across Canada. In parts of Canada – Cape Dorset Nunavut for example – as well as in many rural and tourist destinations such as Elora Ontario or Picton Ontario – artistentrepreneurs are an important part of the local economy. In some communities, for example, the Maritimes as will in Indigenous communities, economic exigency is one of the factors driving the growth of artistentrepreneurs. Tourism appears to be another.⁴⁰⁷

Core to the arts is creativity and the majority of artists across disciplines are self-employed and entrepreneurs. 408,409 Yet freelance artists and creatives are often overlooked in discussions of entrepreneurs and entrepreneurship 410,411 and artists themselves often resist the business side of their endeavors. 412



The 2016 Canadian census indicates that Canadian women dominate the arts sectors accounting for more than half of workers (52%) compared with the overall labour force (48%). Women artists tend to be more likely to have a bachelors degree or higher, compared to artists that are men (51% vs 42%), however there are fewer women directors, producers and choreographers (12% women vs 23% men), and women in the arts tend to have a lower income than men (\$22,300 vs. \$27,100).⁴¹³

While the majority of individuals in the arts in Canada are white, many non-white women entrepreneurs, particularly Indigenous women entrepreneurs are artists.414 Other art-adjacent sectors, such as fashion, also host many women from a variety of diverse backgrounds⁴¹⁵. However, the strength of social networks within these industries will often limit the success of a creative industry entrepreneur416,417 Artists of all types tend to cluster in cities, and even within similar neighbourhoods in cities, meaning that individuals outside those neighbourhoods may be placed at a disadvantage, relative to their better-connected counterparts.418 In addition, women entrepreneurs in the arts and creative industries face many barriers with respect to gaining recognition as entrepreneurs, access to finance and business specific training, and the assumption that since an artist is doing something they love, they are willing and able to do it for less (or no money).419 Others have argued that images of successful artists - whether writers, painters, musicians, photographers or fashion designers are highly gendered and have been for centuries presenting barriers to women.420



There is growing recognition among the artist community that entrepreneurship training, development and support are desirable. 421,422 However, specialized programs – incubators, internship funding or specialized training, specific entrepreneurship or business training tailored to Canadian artists, and women/diverse Canadian artists in particular, remains sparse.

Like tech entrepreneurs, who shape the external world through their technological innovations, artists and creatives actively shape the world and also play a critical role in the success of other industries which rely on design, on content creation and on experience.

Artists and creatives, much like scientists in a laboratory, are constantly experimenting in their chosen media. The result has been formal innovation and disruption, which has changed the way that people perceive and interpret their realities. Like tech entrepreneurs, who shape the external world through their technological innovations, artists and creatives actively shape the world and also play a critical role in the success of other industries which rely on design, on content creation and on experience. More research is needed to better understand the experiences and needs of artist entrepreneurs and particularly diverse women.

OCADU & FIFTH WAVE

OCAD U is leading a new Creative Women in Entrepreneurship initiative to dig more deeply in the field - to synthesize the knowledge, analysis, and data on entrepreneurs in the creative industries in Canada, OCAD U's Centre for Emerging Artists & Designers offers highly focused programming, mentorship and resources that dovetail with research activities and will develop capacity for creative women entrepreneurs in the context of the Knowledge Hub. One example of this is the Good w/ Food dinner series which has thus far brought together 75 women-identified creative entrepreneurs as part of a multi-phase, longitudinal effort to analyze how critical knowledge sharing and mobilization can best be facilitated for artists and designers.⁴²³ Ryerson's Diversity Institute, Scadding Court and OCAD U are also collaborating on an incubator and training program targeting low income women artists focusing on developing their business skills through their WE-Hub program. OCAD U is also collaborating on a new initiative with the Canadian Film Centre - the Fifth Wave - which will deliver an incubation program to accelerate 200 womenled companies in southern Ontario's digital media ecosystem through specialized boot camp training sessions, demonstration events to showcase products and companies, and networking.



Women and Social Entrepreneurship

As noted above, an entrepreneur is someone who creates something new. There is nothing in the definition that inherently associates entrepreneurship with for-profit enterprises. Increasingly, mainstream corporate organizations are embracing social missions within the private sector and yet social entrepreneurship, which is dominated by women, remains marginalized in entrepreneurship literature, policies, and programs in spite of its obvious importance in achieving social and economic goals. Usually framed using the SDGs, social entrepreneurs may utilize a variety of business models and different blends of for-profit and non-profit goals, but the definitions remain a challenge.

Starting in 2017, the Survey on Financing and Growth of Small and Medium Enterprises (SFGSME) began tracking social enterprises and found that 4.2% of all SMEs considered themselves to be a social enterprise with nearly all of them (97.8%) operating as forprofits. This demonstrates that majority women-owned enterprises are more likely to be social enterprises (11% vs. 5.3% for men), and more likely to be a not-for-profit or charity. Table 16 sets out social enterprises disaggregated by women-ownership share (">50 %" is for all majority women-owned).

Increasingly, businesses are recognizing the social missions of corporations (e.g., The US Business Roundtable⁴²⁵,⁴²⁶) and the importance of those social missions. However, many challenges exist for measuring social ventures, social enterprises, and their impacts.

SheE0

The work of SheEO, a Canadian social enterprise, offers a unique business model that capitalizes on the power of women-centred networks to provide new women-led ventures with mentorship, training, and the financial and social capital otherwise out of reach for many women. Notably, SheEO is built around the importance of sustainable business and entrepreneurship for social good, while also demonstrating that social entrepreneurship can go handin-hand with growth and profit. SheEO pools contributions from its Activators, self-identified women who contribute \$1,100 annually to a perpetual fund. Ventures are selected through a voting process to receive interest free loans to fund new ideas as well as range of wrap around supports.

Even the language used by the organization—"Activators" rather than investors-challenges conventional definitions and rejects gendered notions such as the idea that business growth cannot coincide with work-life balance, mental health, and family⁴²⁷ In order to qualify as a SheEO venture, entrepreneurs must demonstrate that their business is working towards one of the UN Sustainable Development Goals (SDGs). This serves to open doors for social entrepreneurs, who are disproportionately women, while also addressing social, economic, and environmental issues on a broad scale.428

TABLE 6
Women ownership share by business type (2017)

Conial Entermaine	Women Ownership Share						0
Social Enterprises	None	1% - 49%	50%	51% - 99%	100%	>50%	Overall
All Social Enterprises	16,538	3,968	7,995	1,998	4,664	6,662	35,163
	(47.0%)	(11.3%)	(22.7%)	(5.7%)	(13.3%)	(18.9%)	(100%)
For Profit Social	16,194	3,851	7,873	1,857	4,607	6,464	34,382
Enterprises	(47.1%)	(11.2%)	(22.9%)	(5.4%)	(13.4%)	(18.8%)	(100%)
Not-for-Profit/Charity	344	117	122	141	57	198	781
Social Enterprises	(44.0%)	(15.0%)	(15.6%)	(18.1%)	(7.3%)	(25.4%)	(100%)

Source: Survey on Financing and Growth of Small and Medium Enterprises (SFGSME), 2017, https://www.ic.gc.ca/eic/site/061.nsf/eng/03087. https://www.ic.gc.ca/eic/site/061.nsf/eng/03087.

FIGURE 16

UN Sustainable Development Goals






























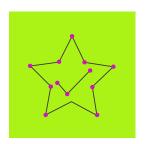












Conclusions & Implications

Overall Findings

This report on the current State of Women Entrepreneurship provides evidence both of progress as well as opportunities for improvement in advancing women entrepreneurship in Canada. Existing research drawn on for this report highlight structural barriers and enablers in the current entrepreneurship ecosystem, including initiatives that are driving change. By taking an intersectional lens, it has demonstrated that additional and augmented barriers exist for racialized women, Indigenous women, women with disabilities, immigrant women, women in rural areas and older women. We expect that the impact of COVID-19 could excentuate these barriers. Highlights of the report include:

- Definitions matter Women account for 15.6% of majority owners of SMEs with one or more employee but 37.4% of self-employed Canadians. Which definition is adopted can have massive implications for women entrepreneurs' access to financing and government supports.
- > Women entrepreneurs are different than men entrepreneurs
 Women entrepreneurs are more likely to be concentrated in services industries and they are more likely to have smaller enterprises with fewer employees.
- The entrepreneurship and innovation ecosystem presents many barriers to women entrepreneurs While there are increasingly programs targeting women, they are mostly small and fragmented. Women still face many barriers in accessing "mainstream" resources

- partly because of the fragmentation and difficulties in accessing information and partly because of the persistence of bias.
- > Women entrepreneurs face barriers to resources and supports they need They are less likely to seek and receive financing and they are less likely to export. They also identify barriers to accessing supports and resources in forms that suit them. However, newer research suggests that when structural factors are considered - for example, sector and size, some of these gaps are reduced.
- > The solutions to tackle barriers in the ecosystem are multilayered There are no simple solutions to complex problems. We need to challenge stereotypes, to address policy gaps and programming at the societal level. We need to use the levers at our disposal, including funding instruments as well as advocacy, to change organizational practices to be more inclusive. We need to address the individual issues that affect perceptions and choices and behaviours ensuring that individual women see the opportunity entrepreneurship presents, have access to the skills, information and support they need to succeed.
- > We also need to rigorously assess what works and what does not work for whom in order to develop a coherent strategy. There are lessons to be learned from thirty years of work to advance women in technology, for example, which have produced few results. By taking a systems perspective and applying rigorous and appropriate evaluation we can better understand the combination of interventions we need at all levels in the innovation ecosystem.



Better knowledge and addressing specific challenges and dynamics experienced by racialized and immigrant women, Indigenous women, and other specific populations as well as women operating in different sectors – tech, agriculture, social entrepreneurship and others – is fundamental to advancing women entrepreneurship in Canada.

Our State of Women Entrepreneurship report also underscored the critical need to improve understanding of the differences among women entrepreneurs. This includes understanding geographic differences which may be linked to both structural issues such as the nature of the economy, culture, as well as policies such as access to childcare. It includes understanding unique challenges faced by women in rural and remote locations in terms of access to basic infrastructure such as broadband connectivity, which is also critical. Better knowledge and addressing specific challenges and dynamics experienced by racialized and immigrant women, Indigenous women, and other specific populations as well as women operating in different sectors tech, agriculture, social entrepreneurship and others - is fundamental to advancing women entrepreneurship in Canada.

Further Research

Our first State of Women Entrepreneurship report identifies important areas for additional research and many projects are currently in progress to address these needs. Specifically we need to:

- collect more granular, disaggregated data to better understand differences across sectors and populations,
- challenge stereotypes related to entrepreneurs and entrepreneurship, and celebrate and amplify the success stories of women entrepreneurs,
- > identify new ways to capitalize on the high levels of entrepreneurial intent among women across Canada and move these women along the pipeline so they can access supports they need to confidently build SMEs,
- increase access to financing, both by providing targeting funding opportunities and also by tackling barriers and bias within the existing system,
- > work with financial institutions, regional development agencies and the superclusters, using tools like the Diversity Assessment Tool, to develop meaningful strategies to better support women at all levels.
- leverage the power of procurement across government and the corporate sector to encourage diversity and inclusion,
- > provide effective approaches to encourage and support women who wish to export, and
- > honour women's preferences by recognizing the unique and important ways that women often prefer to approach entrepreneurship.
- > continue to focus on applying a gender and diversity lens to the COVID-19 recovery strategy.



Epilogue

The report was completed before the impact of COVID-19 became clear. But even preliminary evidence suggests that COVID-19, and the responses to it, simply exacerbated the barriers faced by women entrepreneurs and the deep gaps in the entrepreneurship and innovation ecosystem. Without a strong gender and diversity lens on both the impacts and the recovery, we run the risk that COVID-19 will turn back the clock on women entrepreneurship.

Canada has responded with unprecedented speed to support small businesses during the COVID-19 crisis and it has pivoted and adapted to fill gaps that have been identified with new targeted programs launched in record time. At the same time, women in all walks of life are bearing a disproportionate burden and we need to bring gender and diversity lens to the COVID-19 crisis and responses or our hard-won gains will be lost.

Recent Statistics Canada data has confirmed that the impact of COVID-19 on SMEs with those under 20 employees and those in services sectors hardest hit.429 While women account for only 15.6% of SMEs with one or more employees, they account for 37.4% of self-employed Canadians. While they represent a disproportionate number of new businesses, their businesses are new, smaller and more fragile. If they are not supported and nurtured we run the risk that will lose decades of progress. Many existing programs target SMEs with employees unintentionally leave women falling between the cracks.430 Women entrepreneurs have reported frustrations with fitting into the criteria - for example many lead successful ventures that rely on contractors rather than employees and are not eligible or the timing does not work in terms of meeting their urgent needs.431

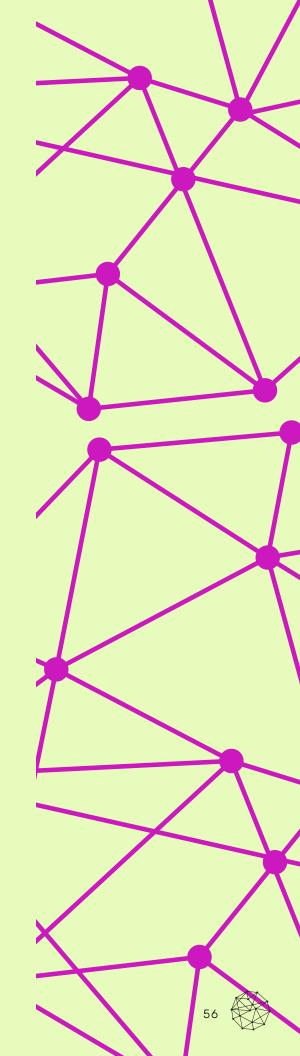
COVID-19 is exacerbating structural inequalities. Not only are women bearing the brunt of unemployment but women carry the burden of unpaid caregiving including child care, household duties, and elder care.432 With the closing of daycare and homeschooling, women in all walks of life are being crushed by the burden of childcare. It is one of the top challenges identified by women entrepreneurs (53% compared to 12% of men).433 For women who have kept their jobs, child care responsibilities have mediated their experience of being a worker and parent, such that women report feeling like failures at both and this is adding to mental health challenges and family stress. 434 These issues are exacerbated for racialized, Indigenous and disabled women who are over-represented in low income groups often in occupations with fewer choices and more risks. Immigrant and newcomers face challenges such as discrimination, a lack of access to support programs, and a general lack of knowledge about Canadian business practices and legislation, making them less likely to access government programs and disadvantage them in accessing other supports and loans. 435 Indigenous entrepreneurs also face unique structural inequalities particularly if they are on reserve as the Indian Act prohibits reserve land from being used as collateral for banks discrimination, and a lack of access to resources and goods.436 Under represented groups often lack the space, the infrastructure, the choices others have for working at home, and in rural communities, access to internet is a particular challenge.437

Increasing access to venture capital (VC) is well-intended, but women led businesses receive virtually none of the VC or angel investments. The new loan packages are also helpful but there is longstanding evidence that indicates that women are less likely to seek credit, are less receive it and

more likely to receive unfavorable terms.⁴³⁹,⁴⁴⁰ Our consultation with more than 200 groups serving women entrepreneurs reinforced the fact that many were unwilling to assume more debt. Self-employed women, for example, often have to put personal assets at risk, unlike those for incorporated companies.⁴⁴¹ Indigenous women, on reserve, often have no "income" to report and no property to use as collateral.⁴⁴² There remain pervasive issues around financial literacy and expert advice that present challenges. Innovative approaches such as microgrants and crowdfunding, have helped level the playing field for women entrepreneurs⁴⁴³ but these innovative models are not a priority.

Women entrepreneurs are less represented in the technology sector so are also less likely to benefit from investments in STEM companies and research. The STEM bias in innovation and entrepreneurship and has been well documented.444 There is a risk of the exclusion of women from the ecosystem will be amplified by COVID as other priorities take precedence - particularly high growth, high tech businesses. While all SMEs in Canada under-utilize technology, digital transformation is critical to survival. Again women entrepreneurs face well documented barriers to digital services and need more support to implement technology solutions that underpin new business models. Women entrepreneurs are more likely to combine social with economic goals but social enterprises are usually ignored in discussions about research, commercialization and innovation.445

Research also shows women entrepreneurs thrive in different environments and need different supports than men counterparts whether in accessing incubators, mentors and advisors, training or business supports. Add Not only are there often different considerations because of the structures of inequality, such as childcare, but also the socialization of women, the gendered nature of entrepreneurship and lack of role models. Women entrepreneurs urgently need one-on-one coaching and mentoring which extends beyond technical and financial advice but also encouragement, confidence building and support in navigating the post COVID realities.



Canada's Women
Entrepreneurship
Knowledge Hub has
been leading efforts to
understand the impacts of
COVID-19, the economic
response and channel
feedback from more than
200 business support
organizations.

And preliminary research shows that while diverse women are leading the COVID-19 health care response across Canada and around the world,448 women's voices have been largely drowned out in the discussions about economic recovery. "We have seen a shocking revival of "manels" and mansplaining by pundits who largely ignore the perspectives of half of the Canadian population and are oblivious to the particular challenges women entrepreneurs face".449 Canada's Women Entrepreneurship Knowledge Hub has been leading efforts to understand the impacts of COVID-19, the economic response and channel feedback from more than 200 business support organizations.450

Among the recommendations:

- > Applying a gender and diversity lens and collecting disaggregated data on COVID-19 impacts as well as on programs to support entrepreneurs
- Ensuring definitions of entrepreneurship are inclusive to encompass self-employed women as well as owners of SMEs as well across sectors including services, arts and social enterprises

- Considering innovative approaches to meet women's needs – crowdfunding, microgrants, customized counselling, mentoring and sponsorship that respond to their needs and preferences
- Redoubling efforts to advance affirmative action and set asides for women and diverse groups in procurement
- > Focusing on strengthening capacity in financial and digital literacy and programs to assist women in considering their options for digitization, for financing, for incorporation and exporting and providing human capital and people power to support research development and implementation for example harnessing student subsidies to provide support
- Ensuring adequate attention is paid to supports such as affordable, accessible childcare As Economist Armine Yalnizyan has said: "No recovery without a she-covery, no she-covery without child care," and experts are calling on all of us to consider childcare an essential service. 451 Similarly, supports for homeschooling of children particularly for immigrant women is critical 452

As Canada responds to the pandemic, there is added risk that we will lose the traction we have gained on gender and diversity. Women led businesses represent a growing proportion of new startups in Canada but their businesses are younger and more fragile than those led by men. More than ever, it is critical to maintain intentional focus on women and other under-represented groups and to nurture their fledgling micro businesses from which larger businesses may grow.⁴⁵³

Appendix 1:

Women Entrepreneurship Knowledge Hub (WEKH)

Funded by the Government of Canada, the WEKH is working to:

- > Build a community of practice among organizations supporting women entrepreneurs.
- > Advance gender and diversity analysis to develop inclusive policies, programs and practices across the innovation ecosystem.
- > Share research, knowledge, and tested practices among organizations supporting women entrepreneurs.
- > Challenge stereotypes and build awareness of women's entrepreneurial success.
- > Develop a digital platform and tools to better connect available supports and resources reducing fragmentation and duplication

The growing WEKH network

WEKH operates in both official languages and includes a network of partners that reaches more than 100,000 women entrepreneurs at different stages of development and more than 250 organizations. It includes:

10 Regional Hubs

- > Asper School of Business University of Manitoba (Winnipeg, Manitoba) http://umanitoba.ca/asper/
- > Bissett School of Business Mount Royal University (Calgary, Alberta) http://www.mtroyal.ca/ProgramsCourses/FacultiesSchoolsCentres/Business/
- > BMO Chair for Diversity and Governance Université de Montréal (Montréal, Quebec) https://www.umontreal.ca/
- > Impact Hub Ottawa (Ottawa, Ontario) https://ottawa.impacthub.net/
- > Rowe School of Business, Dalhousie University (Halifax, Nova Scotia) https://www.dal.ca/faculty/management/nnce.html
- > PARO Centre for Women's Enterprise (Thunder Bay, Ontario) www.paro.ca
- > Hill and Levene Schools of Business University of Regina (Regina, Saskatchewan) https://www.uregina.ca/business/



> OCAD University (Toronto, Ontario) https://www.ocadu.ca/

> VentureLabs® and Beedie School of Business

Simon Fraser University (Vancouver, British Columbia)

http://venturelabs.ca/

> Yukon University

(Whitehorse, Yukon)

https://www.yukoncollege.yk.ca/

WFKH Partners

WOMEN'S NETWORKS

> Canadian Women's Chamber of Commerce https://canwcc.ca/

> Canadian Women's Foundation https://www.canadianwomen.org/

> Forum for Women Entrepreneurs

http://www.fwe.ca/

> Organization for Women in International Trade – Toronto (OWIT-Toronto) http://www.owit-toronto.ca/

> Réseau des Femmes d'affaires du Québec (RFAQ) https://www.rfaq.ca/

> SheE0

https://sheeo.world/

- > WE EMPOWER Programme of the European Union, UN Women and International Labour Organization https://www.empowerwomen.org/
- > Women in Capital Markets https://wcm.ca/

> Women of Influence

https://www.womenofinfluence.ca/

> Women's Enterprise Centre of Manitoba

https://wecm.ca/

> YWCA Canada

https://ywcacanada.ca/

FINANCING AND CONSULTANTS

> Bank of Montreal

https://www.bmo.com/

> Boss Insights

https://bossinsights.com/

> Business Development Bank of Canada (BDC)

https://www.bdc.ca/



- > Ernst & Young LLP https://www.ey.com/
- > Femmessor

https://femmessor.com/

> Futurpreneur Canada https://www.futurpreneur.ca/

> Vancity Credit Union https://www.vancity.com/

ORGANIZATIONS FOCUSED ON SPECIFIC POPULATIONS OF WOMEN ENTREPRENEURS

> ACCES Employment

http://accesemployment.ca/

> Afghan Women's Organization

http://afghanwomen.org/

> Canada Pakistan Business Council

https://cpbconline.org/

> CPAC (Formerly Chinese Professionals Association of Canada)

https://www.cpac-canada.ca/

> Enactus Canada

http://enactus.ca/

> NexusBC

https://www.nexusbc.ca/

> Pauktuutit Inuit Women of Canada

https://www.pauktuutit.ca/

> Red River College

https://www.rrc.ca/

> Sackville Commons Co-op

http://www.coworksackville.com/

> Saint John Community Loan Fund

http://www.loanfund.ca/

> Scadding Court Community Centre

https://scaddingcourt.org/

- > Innovation and the Indigenous District (Toronto)
- > Skills for Change

https://skillsforchange.org/

> S.U.C.C.E.S.S

https://www.successbc.ca/

> Youth Employment Services (Toronto)

https://www.yes.on.ca/

ORGANIZATIONS SUPPORTING WOMEN ENTREPRENEURS IN SPECIFIC SECTORS

> Ashoka Canada

https://www.ashoka.org/en-CA/country/canada

> Tech Manitoba

https://techmanitoba.ca/

> TECHNATION (formerly ITAC)

https://technationcanada.ca

> Manitoba Institute of Trades and Technology http://mitt.ca/

> YES (Montreal)

https://www.yesmontreal.ca/

LEADING BUSINESS INCUBATORS AND SUPPORT SERVICES

- > Accelerator for Centennial Community Entrepreneurs and Leaders (ACCEL), Centennial College https://www.centennialcollege.ca/programs-courses/schools/school-of-communications-media-arts-design/ accel/
- > Canadian Council for Small Business and Entrepreneurship http://ccsbe.org/
- > Canadian Society for Entrepreneurship and Innovation https://www.csei.ca/
- > City of Toronto Entrepreneurship Services https://www.toronto.ca/business-economy/business-start-ups/
- > Communitech

https://www.communitech.ca/

> Conference Board of Canada

https://www.conferenceboard.ca/

> Economic Development Greater Saint John

https://edgsj.com/en

- > Hunter Hub for Entrepreneurial Thinking, University of Calgary https://www.ucalgary.ca/hunter-hub/
- > Incubate, Innovate, Network of Canada (I-INC) network of 11 universities and 16 incubators https://www.iincanada.ca/
- > Magnet

https://magnet.today/

> LeaderBoom

http://www.leaderboom.com/

> Offset Market Exchange (OMX)

https://theomx.com/

> Ontario Chamber of Commerce

https://occ.ca/

> ReMAP (Refined Manufacturing Acceleration Process)

https://www.remapnetwork.org/

> Spark Niagara

https://sparkniagara.com/

> University of New Brunswick

https://www.unb.ca/

> Venture Labs and Beedie School, Simon Fraser University https://venturelabs.ca/



Appendix 2:

List of WES-Funded Ecosystem Projects

Region	Organization	Funded Project	URL	
National	Asia Pacific Foundation	The project will focus on addressing barriers faced by women entrepreneurs looking to access growth opportunities across the Asian markets by organizing and leading international trade missions.	https://www.asiapacific.ca/	
National	Manitoba Women's Enterprise Centre Inc.	The project will establish a centralized, national headquarters for the Women's Enterprise Organizations of Canada to deliver focused, business-growth services to Canadian women entrepreneurs, including business training opportunities, export and trade support, pathfinding services, and advocacy.	https://www.weoc.ca/	
National	National Aboriginal Capital Corp. Association (NACCA)	The project will develop capacity, tools, and supports for Indigenous women to undertake entrepreneurship to build or grow a business as well as develop a proof of concept for an Indigenous women's microfinance fund.	https://www.nacca.ca	
National	Native Women's Association of Canada (NWAC)	The project aims to support the Native Women's Association of Canada to develop an incubator program to assist and provide ongoing mentorships, networking opportunities, workshops, and resources to Indigenous, Two Spirit, and gender-diverse entrepreneurs.	https://www.nwac.ca/	
National	Pauktuutit Inuit Women of Canada	The project focuses on supporting Inuit women entrepreneurs by sustaining and enhancing existing networking and mentorships initiatives while identifying and addressing Inuit women's key economic development issues and priorities.	https://www.pauktuutit.ca/iwbn/	
National	Restigouche CBDC Inc.	The project's goal is to increase the volume of women entrepreneurs who access business financing by providing tools, awareness, and training to loan officers to ensure a better understanding of the specific needs and barriers that women entrepreneurs face.	https://www.cbdc.ca/	
National	SheE0	The project will enable SheEO to expand its existing programs and services across Canada to help women entrepreneurs access non-traditional financing along with customized training.	https://sheeo.world/	

Alberta	Banff Television Festival Foundation	The project aims to develop the Banff Accelerator for Women in the Business of Media, which will empower women entrepreneurs to build and grow their businesses within the screen-based industries. https://banffmediafesti		
Alberta	Momentum Community Economic Development Society	The project objective is to deliver a 'Women in Business by Design' program which will provide business development training to vulnerable women in the Calgary area.	https://momentum.org/	
Alberta	Alberta Women Entrepreneurs Association	This project will launch a new digital business training program for women entrepreneurs.	https://www.awebusiness.com/	
Alberta	Lethbridge Economic Development Initiative Society	The aim of this project is to develop a STEM-centric community of practice that includes mentors, entrepreneur service providers and trainers, angel investors, and venture capitalists to embrace emerging technologies and innovation.	https://chooselethbridge.ca/	
Alberta	Community Futures Lloydminster and Region Development Corp.	The project objective is to create and enhance incubator space in rural and remote northeastern Alberta and northwestern Saskatchewan to promote entrepreneurship to underrepresented women.	http://lloydminsterandregion. albertacf.com/	
Alberta	Community Futures Central Alberta	The project will focus on the creation of an Indigenous entrepreneurship program which will be delivered in rural and remote areas in central Alberta.	http://central.albertacf.com/	
Atlantic Canada	Centre for Women in Business	The project objective is to develop and deliver an intensive management program called Greater Heights for Growth (GHG). The program will target women-owned high-growth businesses.	https://www. centreforwomeninbusiness. ca/en/home/learning/ highgrowthprograms/	
British Columbia	Women's Enterprise Centre	The objective of this project is to improve the competitiveness of diverse women entrepreneurs impacted by geographical, sectoral, and demographic representation. Activities will enable enhanced export readiness, finance, technology, business and networking skills, and provide mentorship opportunities.	d by ca/ca/caphic ca/caphic ca/caphic caphic	
British Columbia	Community Futures Development Corp. of Fraser Fort George	The focus of the project is to support the creation and implementation of a business resource center for women entrepreneurs in Northern British Columbia.	https://www.cfdc.bc.ca/	



British Columbia	Community Futures Shuswap	The project will support the delivery of business advisory services (e.g., small business training and knowledge transfer activities etc.) to diverse groups of women entrepreneurs, such as women with disabilities, Indigenous and Metis women, immigrants, and women located in the Shuswap Region of British Columbia (Tsuts'weye Project).	https://www.beyourfuture.ca/
British Columbia	Groundswell Education Society	The project will focus on social entrepreneurship programs specifically targeting underserved, diverse women (LGBTQ+, immigrant, Indigenous or low income) in order to address gaps in the entrepreneurship ecosystem for women, including practical business education instruction, workshops, and mentorship.	https://groundswellcommunity. ca/
British Columbia	S.U.C.C.E.S.S.	The project will develop an entrepreneurship program tailored for racialized people and recent immigrant women. Activities will include one-on-one business coaching, group-based workshops, networking and training activities, mentoring, and the creation of a business centre and website to provide in-person services and online support.	https://www.successbc.ca/eng/
British Columbia	Community Futures North Okanagan	The project objective is to develop and deliver a business scale-up program for women entrepreneurs within the Okanagan region of British Columbia.	https://www.futuresbc. com/momentum-womens- entrepreneurship-accelerator
Manitoba	Community Futures Parkland Inc.	The Hubs Manitoba project will aim to close service gaps in the ecosystem unique to rural and northern women entrepreneurs. This objective will be met by establishing rural business "Hubs" which will provide services such as tools, resources, training, and mentorship.	https://www.thehubs.ca/
Manitoba	SEED Winnipeg Inc.	The project will aim to provide opportunities in skill building, networking, matchmaking, and mentorship in order to strengthen business and entrepreneurial skills in diverse women's communities. The focus will be on low-income, financially vulnerable Indigenous and newcomer women.	http://seedwinnipeg.ca/
Newfoundland and Labrador	Newfoundland and Labrador Organization of Women Entrepreneurs	The project will target women in underrepresented groups and sectors to help scale up and diversify their products/services, through services such as skills training in finances, operations management, new market identification, exporting, networking, mentoring, and human resources.	https://www.nlowe.org/page- 1807575

New Brunswick	Conseil économique du Nouveau- Brunswick Inc.	This project aims to develop and implement a provincial program to support women throughout the process of taking over a business. Activities will include the adaptation of tools to meet individual needs, as well as leveraging resources and services already offered in the ecosystem. Efforts will focus on community economic development in New Brunswick's Acadian and Francophone communities and businesses in underrepresented traditional sectors (e.g., manufacturing sector).	https://www.cenb.com/
Nova Scotia	Centre for Women in Business	The project objective is to develop and deliver an intensive management program called Greater Heights for Growth (GHG). The program will target women-owned high-growth businesses.	https://www. centreforwomeninbusiness. ca/en/home/learning/ highgrowthprograms
Ontario	Community Futures Development Corporation of North & Central Hastings and South Algonquin	This project, in collaboration with the Kijicho Manito Madaouskarini Algonquin First Nations, will provide customized training to Indigenous women entrepreneurs residing in the remote region of the Algonquin community. The Kijicho Manito Madaouskarini Algonquin First Nations will host training sessions from their centre to help women start and scale-up their businesses and leverage resources, such as training material from the CFDC.	https://www.community-futures. ca/our-services/wes-regional- ecosystem
Ontario	Haltech Regional Innovation Centre	The project will create an accelerator to help diverse women entrepreneurs to scale-up and reach global markets. Activities will include training sessions through cohort-based programming and mentorship opportunities.	https://www.haltech.ca/ beyondboundaries/
Ontario	Northumberland Community Futures Development Corporation	This project will support the development of a fintech algorithmic coding platform; its aim is to correct bias and advance gender equality for women entrepreneurs applying for loans through the Community Futures Program Investment Fund. The project will also provide women entrepreneurs access to working space and business advisory/counselling services.	https://financingandstrategy. com/delia
Ontario	LaCloche Manitoulin Business Assistance Corporation	This project will stimulate women-owned and women-led business start-up and scale-up by increasing their access to business development supports throughout the region. Women will be connected to industry experts to address their specific growth needs.	http://lambac.org/now/



Ontario	Innovation Guelph Resource Centre	This project seeks to develop and accelerate the "growth to scale" of women-led companies through customized mentoring, facilitated learning and skill-building training, and market development. Innovation Guelph and partners will run the proposed program with a focus on STEM, rural, and social enterprises. Diverse women entrepreneurs to be supported include refugees, immigrants, and Indigenous women.	https://innovationguelph.ca/
Ontario	The Hamilton Young Women's Christian Association (YWCA Hamilton)	This project will support women with business training and coaching to successfully start up or grow their own small businesses.	
Ontario	Société de développement communautaire de Prescott-Russell	This project will deliver entrepreneurial programming, services and provide easier access to capital for women entrepreneurs in Official Languages Minority Communities (OLMC's) in southern Ontario. Activities will develop a new network of women in business through strategic alliances with Francophone and bilingual stakeholders in various and diverse sectors.	https://www.sdcpr-prcdc.ca/
Ontario	Ontario East Economic Development Commission	The project aims to promote, launch, deliver, and evaluate a Women's Virtual Entrepreneurship Incubator Pilot Project, which includes on-line training, workshops, virtual one-on-one discussions, and access to networking, matchmaking, and mentoring via virtual activities.	https://ontarioeast.ca/
Ontario	Queen's University at Kingston	The WE-CAN project will deliver a suite of programming for women in tech and Indigenous women entrepreneurs that will accelerate the commercialization of new technologies and will include mentorship and matchmaking services within the regional ecosystem.	https://www.queensu.ca/ partnershipsandinnovation/ entrepreneurs-startups-smes/ women
Ontario	Pillar Nonprofit Network	The project will aim to broaden and diversify the entrepreneurial ecosystem supporting women entrepreneurs. Inclusion of Indigenous knowledge/ practices across programming, support and expansion of women-led social enterprises, training sessions, and access to capital will be integral activities.	https://pillarnonprofit.ca/

Ontario	ventureLAB	This project will aim to increase the	https://venturelab.ca/tech-	
	Innovation Centre	number of women-led tech companies that specifically build software- or hardware-enabled solutions for various priority economic sectors. Activities will include the development of training materials, delivery of a cohort-based program for women tech founders, and mentorship opportunities.	undivided/	
Ontario	Tecumseh Community Development Corporation	The project objective is to deliver the Pathway to Personal Success program with an aim to foster stronger economic development growth by utilizing a holistic approach to assist, equip, and enable women entrepreneurs from varying diverse groups.	https://www.tcdc.on.ca/	
Ontario	PARO Centre for Women's Enterprise	The Enterprising Indigenous Women project will support Indigenous women in remote and rural communities to start and scale-up their businesses. PARO will provide holistic business and entrepreneurship supports and training to facilitate business start and/or scale in growth sectors such as mining, forestry, transportation, and power.	https://paro.ca/2013/ paro-services/enterprising- indigenous-women/	
Ontario	Canadian Film Centre	The project will deliver an incubation program that will accelerate 200 women-led companies in southern Ontario's digital media ecosystem through specialized boot camp training sessions, demonstration events to showcase products and companies, and networking.	http://cfccreates.com/ programs/148-fifth-wave- initiative	
Ontario	Elizabeth Fry Society (Elizabeth Fry Toronto)	The project will initiate a second cohort of My Start-up to support marginalized women who may have struggled with mental health issues or conflict with law to launch their own viable business.	https://efrytoronto.org/my-start- up	
Ontario	York University	This project will develop and deliver the Fempower program, which will support women entrepreneurs by providing business education and resources, women centred supports, real solutions to overcome barriers, access to resources, and networking.	https://ella.yorku.ca/	
Ontario	Wilfrid Laurier University	The project will utilize existing incubation/acceleration space to offer support to women entrepreneurs at the early start-up stage and those looking to accelerate and scale their businesses, focusing on the non-tech sectors and those creating social enterprises.	https://www.wlu.ca/about/ governance/senior-leadership/ president/news/2019/summer/ women-entrepreneurship- strategy-announcement.html	



	1	I	T	
Ontario	WindsorEssex Economic Development Corporation	This project will encourage women entrepreneurs to start and grow emerging technology businesses, such as agri-food, automation, automotive, and mobility.	http://www. windsoressexsmallbusiness. com/women	
Quebec	Collège d'Alma	The project will aim to support COlab, which works to train and mentor women entrepreneurs in a 4.0 digital culture framework.	https://www.collegealma.ca/ colabnumerique/	
Quebec	Fédération des agricultrices du Québec	The project aims to implement an adapted program to support access to networking and mentoring activities for women entrepreneurs in the agricultural sector.	https://www.agricultrices.com/	
Quebec	Association Communautaire d'Emprunt de Montréal (Microcrédit Montréal)	The project aims to offer a support service adapted to immigrant women in order to develop their entrepreneurial potential.	https://microcreditmontreal.ca/ en/women_entrepreneurship/	
Quebec	École des entrepreneurs du Québec	The project will aim to stimulate the creation and growth of women-led businesses with a cohort approach and tailor-made solutions in all regions of Québec.	https://eequebec.com/	
Quebec	Youth Employment Services Foundation	The project aims to support Official Languages Minority Communities (OLMC) women start and grow their SMEs in all regions of Quebec through the delivery of Youth Employment Services's ELLEvate Women Entrepreneurs Project.	https://www.yesmontreal.ca/en/entrepreneurs/services/ellevate	
Quebec	Femmessor Québec	The project aims to provide support and facilitate access to financing for women entrepreneurs in underrepresented sectors, diverse women, rural and remote areas, and those in their early stages of growth.	https://femmessor.com/	
Saskatchewan	Saskatchewan Food Industry Development Centre Inc.	The project will help women entrepreneurs in the food processing sector by creating business development services such as mentoring, networking, coaching, and training.	https://www.beawesome.ca/	
Saskatchewan	Saskatoon Open Door Society Inc.	The project will support the creation of a business incubator and start-up business training services for newcomer and recent immigrant women entrepreneurs.	https://www.sods.sk.ca/	
Saskatchewan	Women Entrepreneurs of Saskatchewan Inc.	This project will aim to develop and deliver a new program called "The Exchange," which will focus on scaling up existing women-owned businesses in Saskatchewan.	https://wesk.ca/programs/ the-exchange/	



Appendix 3: Performance Metrics

Indicator	Data Source			
Micro Level (Individuals and Business Owners)				
%age of self-employed who are (diverse) women	Statistics Canada, <u>Labour Force Survey</u> ⁴⁵⁴ , <u>Census</u> of <u>Population</u> ⁴⁵⁵			
%age of (diverse) women who are self-employed	Statistics Canada, <u>Labour Force Survey</u> ³⁸⁴ , <u>Census of</u> <u>Population</u> ³⁸⁵			
Earnings (versus men)	Statistics Canada, <u>Canadian Income Survey</u> ⁴⁵⁶			
Changes over time in income	Statistics Canada, <u>Canadian Income Survey</u> ³⁸⁶			
Educational attainment	Statistics Canada, <u>Labour Force Survey</u> ³⁸⁴ , <u>Census of</u> <u>Population</u> ³⁸⁵			
Full- or part-time employment	Statistics Canada, <u>Labour Force Survey</u> ³⁸⁴ , <u>Census of</u> <u>Population</u> ³⁸⁵			
Individual attitudes and behaviours (entrepreneurial intent, activity, processes, results, satisfaction/happiness)	Global Entrepreneurship Monitor (GEM) <u>Adult</u> <u>Population Survey</u> ⁴⁵⁷ (oversampling needed for women for meaningful provincial/regional results)			
Preferences and motivations beyond attitudes	Global Entrepreneurship Monitor (GEM) <u>Adult</u> <u>Population Survey</u> ³⁸⁷ , Entrepreneurial revealed behaviour differences by gender			
Necessity entrepreneurship rates (men/women)	Global Entrepreneurship Monitor (GEM) <u>Adult</u> <u>Population Survey</u> ³⁸⁷ , (oversampling needed for women for meaningful provincial/regional results)			
Opportunity entrepreneurship rates (men/women)	Global Entrepreneurship Monitor (GEM) <u>Adult</u> <u>Population Survey</u> ³⁸⁷ , (oversampling needed for women for meaningful provincial/regional results)			
Women's labour force participation rate	Statistics Canada, Labour Force Survey ³⁸⁴			



Meso Level (Women-Owned Firms)				
%age of venture capital and new business financing going to women	Canadian Venture Capital Association (CVCA) Quarterly Report ⁴⁵⁸ (internal CVCA data includes separate results for women, but this data has not been made public)			
%age of venture capital-backed start-ups founded by women	Canadian Venture Capital Association (CVCA) Quarterly Report ³⁸⁸ (internal CVCA data includes separate results for women, but this data has not been made public)			
Women's access to business loans and banking	Statistics Canada, <u>Survey on Financing and Growth</u> of Small and Medium Enterprises ⁴⁵⁹			
Number of employees (versus men)	Statistics Canada, <u>Canadian Employer Employee</u> <u>Dynamics Database</u> ⁴⁶⁰			
Firm growth – employees and revenue	Statistics Canada, <u>National Accounts Longitudinal</u> <u>Microdata File</u> ⁴⁶¹			
Industry sectors (versus men)	Statistics Canada, <u>Labour Force Survey</u> ³⁸⁴			
Exporting behaviour	Statistics Canada, <u>Survey on Financing and Growth</u> of Small and Medium Enterprises ³⁸⁹			
Geographic location, various definitions (e.g., by province, by census area, etc.)	Statistics Canada, <u>various sources</u> ⁴⁶²			
Women's share of business ownership	Statistics Canada, <u>Survey on Financing and Growth</u> of Small and Medium Enterprises ³⁸⁹			
Diversity of hiring, social impact hiring, the living wage paid to employees	<u>SheEO</u> (internal SheEO data which has not been made public) ⁴⁶³			
Sustainability of business and firm	SheEO_(internal SheEO data which has not been made public) ³⁹³			
Number of women connected with networking, matchmaking, or mentorship opportunities	SheEO (internal SheEO data which has not been made public) ³⁹³			
Total number of firms; employment, sales, exports for women-owned, Indigenous-owned, veteran-owned firms	OMX (internal OMX data which has not been made public)464			
Follow-on funding	Statistics Canada, <u>Survey on Financing and Growth</u> of Small and Medium Enterprises ³⁸⁹			

Meso Level (Diversity Assessr	nent Tool Policies & Practices)
> Governance, Leadership, Strategy	Global Entrepreneurship Monitor (GEM) National
> Benchmarks and Targets	Experts Survey ⁴⁶⁵
> HR Policies	
> Culture	
> Value Chain - Procurement, Design and	
> Development, Operation and Production, Marketing and Sales, Services	
> Outreach and building the pipeline	
The Global Competitiveness Index Framework: The 12 Pillars of Competitiveness	World Economic Forum (WEF) <u>Global</u> <u>Competitiveness Index</u> ⁴⁶⁶
Sub-index A: Basic requirements	
> 1st pillar: Institutions	
> 2nd pillar: Infrastructure	
> 3rd pillar: Macroeconomic environment	
> 4th pillar: Health and primary education	
Sub-index B: Efficiency enhancers	
> 5th pillar: Higher education and training	
> 6th pillar: Goods market efficiency	
> 7th pillar: Labour market efficiency	
> 8th pillar: Financial market development	
> 9th pillar: Technological readiness	
> 10th pillar: Market size	
Sub index C: Innovation and sophistication factors	
> 11th pillar: Business sophistication	
> 12th pillar: Innovation	
GEM entrepreneurial framework conditions	Global Entrepreneurship Monitor (GEM) National
> Entrepreneurial finance	Experts Survey ³⁹⁵
> Government policy	
> Government entrepreneurship programmes	
> Entrepreneurship education	
> Research & development transfer	
> Commercial & legal infrastructure	
> Market openness	
> Physical infrastructure	
> Cultural & social norms	
Social values towards entrepreneurship	Global Entrepreneurship Monitor (GEM) <u>Adult</u>
> Social valuation of entrepreneurship as a career	Population Survey ³⁸⁷ and Global Entrepreneurship
> Social status of entrepreneurs	Monitor (GEM) <u>National Experts Survey</u> ³⁹⁵
> Media attention to entrepreneurship (positive or negative)	
> Existence of a national entrepreneurial culture	



	T
Individual attributes (geographically aggregated) > Psychological > Perceived opportunities > Perceived capabilities > Fear of failure > Demographic > Age > Gender > Education level > Motivational > Necessity/opportunity spectrum > Total entrepreneurship activity (TEA) > Business lifecycle	Global Entrepreneurship Monitor (GEM) Adult Population Survey ⁴ (oversampling needed for women for meaningful provincial/regional results)
%age of government entrepreneurial funding and program funding going to women	Government of Canada, <u>gender-based analysis of budgets</u> ⁴⁶⁷
Social impact of women-owned businesses	Sustainable Development Goals ⁴⁶⁸ (RBC's evaluation ⁴⁶⁹)
Societal attitudes and behaviours – entrepreneurship in general	Global Entrepreneurship Monitor (GEM) <u>Adult</u> <u>Population Survey</u> ³⁸⁷
Societal attitudes and behaviours – women entrepreneurship	Global Entrepreneurship Monitor (GEM) <u>Adult</u> <u>Population Survey</u> ³⁸⁷
Media portrayals of entrepreneurs	Number of women and diverse people portrayed; (diverse) women as share of portrayals
Global Co	mparisons
GEM participating countries	Global Entrepreneurship Monitor (GEM) <u>Adult</u> <u>Population Survey</u> ³⁸⁷ , Global Entrepreneurship Monitor (GEM) <u>National Experts Survey</u> ³⁹⁵ and Global Entrepreneurship Monitor (GEM) <u>national reports</u> ⁴⁷⁰
OECD measures and indicators	<u>OECD</u> ⁴⁷¹ , various
> Included measures and indicators for all OECD member countries: agriculture, development, economy, education, energy, environment, Finance, government, health, innovation and technology, jobs, society	
World Bank Indicators	World Bank Indicators ⁴⁷²
> Included measures and indicators: agriculture & rural development, aid effectiveness, climate change, economy & growth, education, energy & mining, environment, external debt, financial sector, gender, health, infrastructure, poverty, private sector, public sector, science & technology, social development, social protection & labour, trade, urban development	



Appendix 4:

The Diversity Assessment Tool

We developed a Diversity Assessment Tool (DAT) for this report with six categories to methodically understand the ways organizations or sectors can increase diversity at the micro, meso and macro levels. The six categories are defined as:

- > Governance, Leadership & Strategy For diversity initiatives to be successful, they must have top-down support from diverse leadership groups.
- > Recruitment, Selection, Training & Retention, Promotion & Termination Considers how potential new members are recruited, developed, managed and engaged with. Organizations must consider how they are reaching (or failing to reach) diverse groups.

> Values & Culture

Considers how inclusive the culture is for diverse individuals, aims to reduce barriers to entry. A culture that recognizes different forms of entrepreneurship and different communication styles is important for encouraging diverse entrepreneurs.

- > Measurement & Tracking Equity, Diversity & Inclusion
 Finding ways to effectively measure the diversity in a sector, benchmark it and track changes over time through mixed approaches (i.e., surveys and interviews).
- > Diversity Across the Value Chain
 Diversity policies and practices must extend throughout the whole value chain (in the case of entrepreneurship from early education, to incubation, to financing, and finally policy).
- > Outreach & Expanding the Pool Examines efforts of the organization to develop resources including reaching out to other groups and youth through networking and mentorship.

The six DAT categories of our diversity assessment tool not only allowed us to identify key changes that will bring about greater diversity and inclusion for stakeholders within the entrepreneurship ecosystem, but it will also help organizations to analyze organizational practices, processes, and policies in a comprehensive way.



Appendix 5: Supplementary Data Tables

A: TABLE 1

Women's ownership of SMEs by proportion (N = 732,152)

	2017		2011	
Women Ownership	Number of SMEs	%	Number of SMEs	%
0% (wholly men-owned)	390,548	53.3%	300,977	53.9%
1% to 49%	74,406	10.2%	69,584	12.5%
50%/50%	153,315	20.9%	101,107	18.1%
51% to 99%	18,329	2.5%	11,831	2.1%
100% (wholly women-owned)	95,554	13.1%	75,070	13.4%

Sources: Survey on Financing and Growth of Small and Medium Enterprises (SFGSME), 2017, 2011, https://www.ic.gc.ca/eic/site/061.nsf/eng/03087.html https://www.ic.gc.ca/eic/site/061.nsf/eng/02775.html.

A: TABLE 2

Women ownership share vs. total ownership share by highest education level (2017)

		Women Ownership Share								
Highest Level of Education	None	1% - 49%	50%	51% - 99%	100%	>50%	All Ownership Share Levels			
Less than high school	7.9%	5.4%	6.6%	1.9%	2.7%	2.5%	6.6%			
High school	24.7%	20.9%	25.2%	18.1%	19.5%	19.3%	23.6%			
College/CEGEP/Trade School	28.2%	29.4%	29.8%	36.6%	31.6%	32.4%	29.3%			
Bachelor degree	24.7%	26.4%	25.0%	28.8%	28.3%	28.4%	25.5%			
Master's degree or above	14.5%	17.9%	13.4%	14.6%	18.0%	17.4%	15.1%			
Total	390,518	74,401	153,230	18,141	95,717	113,858	732,152			

Sources: ISED (2018). Survey on financing and growth of small and medium enterprises (SFGSME), 2017. Innovation, Science, and Economic Development Canada, Government of Canada. https://www.ic.gc.ca/eic/site/061.nsf/eng/03086.html.

A: TABLE 3

Women ownership share vs. total ownership share by highest education level (2011)

		Women Ownership Share								
Highest Level of Education	None	1% - 49%	50%	51% - 99%	100%	>50%	All Ownership Share Levels			
Less than high school	9.7%	10.7%	10.1%	7.5%	7.4%	7.4%	9.5%			
High school	24.3%	21.8%	22.0%	31.5%	24.9%	25.8%	23.8%			
College/CEGEP/Trade School	30.8%	29.7%	38.4%	27.0%	31.7%	31.1%	32.1%			
Bachelor degree	23.5%	23.7%	19.1%	19.0%	17.5%	17.7%	21.8%			
Master's degree or above	11.7%	14.1%	10.4%	15.0%	18.5%	18.0%	12.7%			
Total	300,977	69,584	101,107	11,831	75,070	86,901	558569			

Source: Survey on Financing and Growth of Small and Medium Enterprises (SFGSME), 2011, https://www.ic.gc.ca/eic/site/061.nsf/eng/02775.html.

A: TABLE 4

Age of primary decision maker by women ownership share (2017)

Age of Primary Decision		W	omen Own	ership Sha	re		All Ownership Share Levels	
Maker	0%	1%-49%	50%	51%- 99%	100%	>50%		
<30 years old	1.8%	2.1%	1.5%	0.6%	1.9%	1.7%	1.7%	
30 to 39 years old	13.5%	11.9%	13.5%	15.7%	18.9%	18.3%	14.1%	
40 to 49 years old	25.1%	25.2%	26.3%	20.0%	24.0%	23.4%	25.1%	
50 to 64 years old	46.8%	45.2%	47.4%	55.9%	45.4%	47.1%	46.8%	
65+ years old	12.8%	15.6%	11.4%	7.8%	9.8%	9.5%	12.3%	
Total	390,385	74,316	153,227	18,394	95,740	114,134	732,062	

Source: ISED (2018). Survey on financing and growth of small and medium enterprises (SFGSME), 2017. Innovation, Science, and Economic Development Canada, Government of Canada. https://www.ic.gc.ca/eic/site/061.nsf/eng/03086.html.



A: TABLE 5

Age of primary decision maker by women ownership share (2011)

A way of Duimanus Danisian		W	omen Own	ership Sha	re		All Ownership Share Levels	
Age of Primary Decision Maker	0%	1%-49%	50%	51%- 99%	100%	>50%		
<30 years old	1.9%	1.5%	X	X	2.1%	1.8%	1.5%	
30 to 39 years old	11.9%	9.1%	X	X	11.5%	10.1%	9.2%	
40 to 49 years old	29.0%	22.5%	29.8%	16.1%	30.1%	28.6%	28.7%	
50 to 64 years old	46.2%	55.8%	50.7%	58.7%	45.5%	47.9%	49.1%	
65+ years old	11.0%	11.1%	12.0%	15.7%	10.8%	11.6%	11.4%	
Total	300,977	69,584	101,107	11,831	75,070	86,901	558,569	

X: Statistics Canada suppressed these data points to protect the confidentiality of individual survey respondents

Source: Survey on Financing and Growth of Small and Medium Enterprises (SFGSME), 2011, $\frac{https://www.ic.gc.ca/eic/site/061.nsf/eng/02775.html}{nttps://www.ic.gc.ca/eic/site/061.nsf/eng/0275.html}{nttps://www.ic.gc.ca/eic/site/061.nsf/eng/0275.html}{nttps://www.i$

A: TABLE 6

Firm growth by women ownership share (2017)

		Woi	men Owne	rship Share			All Ownership
Firm Growth Rate	None	1% - 49%	0.5	51% - 99%	1	>50%	All Ownership Share Levels
High Growth Firms (20% or more growth per year)	8.6%	8.2%	6.5%	11.2%	7.2%	7.9%	8.0%
Medium Growth Firms (11% to 19% growth per year)	12.6%	10.8%	12.6%	9.5%	10.9%	10.8%	12.1%
Slow Growth Firms (1% to 10% growth per year)	44.3%	48.6%	49.0%	49.5%	47.6%	48.5%	46.3%
No Growth Firms (0% growth per year)	21.8%	19.4%	17.1%	16.8%	21.1%	17.6%	20.4%
Negative Growth Firms (Less than 0% growth per year)	12.7%	13.0%	14.8%	13.1%	13.3%	13.4%	13.2%
Total	349,091	67,412	138,038	15,918	84,155	100,073	654,865

^{*}fewer total firms as 4 years of history is required to calculate 3-year growth rates.

Source: ISED (2018). Survey on financing and growth of small and medium enterprises (SFGSME), 2017. Innovation, Science, and Economic Development Canada, Government of Canada. https://www.ic.gc.ca/eic/site/061.nsf/eng/03086.html.

A: TABLE 7

Firm growth by women ownership share (2011)

		Wo	omen Ow	nership Shar	е		All Ownership
Firm Growth Rate	None	1% - 49%	0.5	51% - 99%	1	>50%	Share Levels
High Growth Firms (20% or more growth per year)	7.8%	7.3%	8.0%	9.0%	7.1%	7.4%	7.7%
Medium Growth Firms (11% to 19% growth per year)	10.8%	9.6%	11.5%	8.9%	9.1%	9.1%	10.5%
Slow Growth Firms (1% to 10% growth per year)	43.8%	45.4%	44.1%	41.7%	41.1%	41.2%	43.7%
No Growth Firms (0% growth per year)	20.8%	21.7%	23.6%	22.0%	25.3%	24.8%	22.1%
Negative Growth Firms (Less than 0% growth per year)	16.7%	16.1%	12.8%	18.5%	17.4%	17.5%	16.1%
Total	300977	69584	101107	11831	75070	86913	558349

^{*}fewer total firms as 4 years of history is required to calculate 3-year growth rates.

Source: Survey on Financing and Growth of Small and Medium Enterprises (SFGSME), 2011, https://www.ic.gc.ca/eic/site/061.nsf/eng/02775.html.

A: TABLE 8

Share of women ownership by geographic location (2017)

	None	1% - 49%	50%	51% - 99%	100%	>50%				
All SMEs (Total Estimate)	390,548	74,406	153,315	18,329	95,554	113,873				
(Share of all SMEs)	53.3%	10.2%	20.9%	2.5%	13.1%	15.6%				
	Prov	rince/Region								
Atlantic	Atlantic 51.3% 10.8% 20.8% 1.7% 15.4% 17.1%									
Quebec	64.9%	9.7%	9.3%	2.6%	13.6%	16.2%				
Ontario	54.0%	8.6%	22.2%	2.2%	13.0%	15.2%				
Northern Ontario	53.1%	8.9%	21.0%	4.6%	12.4%	17.0%				
Southern Ontario	54.0%	8.6%	22.3%	2.1%	13.0%	15.1%				
Prairies	43.0%	12.7%	31.1%	2.0%	11.3%	13.3%				
Manitoba	48.7%	8.3%	30.4%	1.5%	11.0%	12.5%				
Saskatchewan	37.7%	14.5%	36.0%	2.3%	9.5%	11.8%				
Alberta	43.0%	13.2%	30.1%	2.0%	11.7%	13.7%				
British Columbia and Territories	49.6%	10.9%	21.8%	3.9%	13.7%	17.6%				
Location										
Rural	49.9%	12.2%	26.1%	1.7%	10.1%	11.8%				
Urban	54.2%	9.7%	19.7%	2.7%	13.8%	16.5%				





A: TABLE 9
Women self-employed in selected industries, Canada, 1987 and 2018 (in thousands)

	Women's share of total self-employed workers (%)			r of self- ed women	% change	
	2018	1987	2018	1987	1987 to 2018	
All industries	37.7	30.2	1,079.0	513.2	110.2%	
Healthcare and social assistance	69.7	63.1	219.7	75.1	192.5%	
Educational services	66.0	68.4	54.7	11.9	359.7%	
Other services	55.2	54.7	129.8	101.2	28.3%	
Business, building, and other support services	49.2	39.3	97.9	20.6	375.2%	
Information, culture and recreation	44.4	35.2	60.0	22.2	170.3%	
Accommodation and food services	42.7	34.1	44.4	25.0	77.6%	
Finance, insurance, real estate, rental, and leasing	38.6	21.1	84.2	13.9	505.8%	
Professional, scientific, and technical services	37.6	23.0	174.7	30.9	465.4%	
Agriculture	26.7	26.0	42.6	82.5	-48.4%	
Construction	9.0	6.1	35.1	11.7	200.0	

Note: The "other services" industry includes repair and maintenance services, services related to civic and professional organizations, as well as personal and laundry services.

Source: Yssaad, L., & Ferrao, V. (2019). Self-employed Canadians: Who and why? Statistics Canada. $\underline{\text{https://www150.statcan.gc.ca/n1/pub/71-222-x/2019002-eng.htm}}.$

A: TABLE 10

Incorporation and use of paid help - Self-employed men and women (2019)

		2019			2011	
	Total	Women	Men	Total	Women	Men
All Self-Employed Women and Men	2,809,788	1,049,799	1,759,989	2,662,400	942,400	1,720,000
Self-Employed, Unincorporated	53.6%	66.0%	46.2%	58.1%	69.1%	52.1%
Self-Employed, Incorporated	46.4%	34.0%	53.8%	41.9%	30.9%	47.9%
Self-Employed, No Paid Help	71.5%	78.4%	67.5%	68.3%	75.5%	64.4%
Self-Employed, With Paid Help	28.5%	21.6%	32.5%	31.7%	24.5%	35.6%
Self-Employed, Unincorporated, No Paid Help	47.3%	59.7%	39.9%	49.6%	61.5%	43.2%
Self-Employed, Unincorporated, Paid Help	6.3%	6.3%	6.3%	8.5%	7.6%	8.9%
Self-Employed, Incorporated, No Paid Help	24.3%	18.7%	27.6%	18.7%	14.0%	21.3%
Self-Employed, Incorporated, Paid Help	22.1%	15.3%	26.2%	23.2%	16.9%	26.6%

Source: Statistics Canada (2020). Labour Force Survey (LFS): Public Use Microdata File. January 2019. Accessed via ODESI.



A: TABLE 11

Firm ownership by gender and ethnicity (2017)

	Majo	rity ownership held by	person(s) who is/a	re	
Female Ownership	Aboriginal [Indigenous]	Visible [Racialized] Minority [People]	Person(s) with a disability	Members of the same family	Overall
0%	51.7%	50.7%	68.1%	31.4%	53.3%
1% to 49%	12.7%	7.1%	10.8%	16.8%	10.2%
50%	10.1%	18.7%	4.5%	40.1%	20.9%
51% to 99%	2.9%	4.1%	0.0%	4.2%	2.5%
100%	22.6%	19.4%	16.7%	7.5%	13.1%
Total SMEs	10,581	89,319	3,442	304,505	732,152

Source: ISED (2018). Survey on financing and growth of small and medium enterprises (SFGSME), 2017. Innovation, Science, and Economic Development Canada, Government of Canada. https://www.ic.gc.ca/eic/site/061.nsf/eng/03086.html.

A: TABLE 12

Firm ownership by gender and ethnicity (2011)

	Majority owners	ship held by person	(s) who is/are
Female Ownership	Aboriginal [Indigenous]	Visible [Racialized] Minority	Overall
0%	52.4%	55.6%	53.9%
1% to 49%	12.1%	11.3%	12.5%
50%	18.8%	18.9%	18.1%
51% to 99%	1.9%	2.2%	2.1%
100%	14.8%	12.0%	13.4%
Total SMEs	8,618	54,631	558,571

Source: Survey on Financing and Growth of Small and Medium Enterprises (SFGSME), 2011, https://www.ic.gc.ca/eic/site/061.nsf/eng/02775. html

A: TABLE 13

Export status by women ownership share (2017)

			Women Ownership Share							
	Export Status	None	1% - 49%	50%	51% - 99%	100%	>50%	Total		
0047	Exporter	45,898	10,875	16,184	2,911	9,762	28,858	85,631		
2017	% Exporting	11.80%	14.60%	10.60%	15.80%	10.20%	10.80%	11.70%		
0044	Exporter	33,709	10,020	10,111	473	3,829	4,302	58,142		
2011	% Exporting	11.20%	14.40%	10.00%	4.00%	5.10%	5.73%	10.41%		

Source: Survey on Financing and Growth of Small and Medium Enterprises (SFGSME), 2017, 2011, https://www.ic.gc.ca/eic/site/061.nsf/eng/03087.html, https://www.ic.gc.ca/eic/site/061.nsf/eng/02775.html.



<u>A: TABLE 14</u> Geographic distribution of identified ecosystem players

	Count of Organizations	Proportion of Organizations (Provincial Only)	Proportion of companies ? in each province (not clear)
International	63		
Canada	115		
Atlantic	21		
Western	2		
АВ	308	13.1%	13.9%
ВС	297	12.6%	15.5%
МВ	130	5.5%	3.3%
NB	69	2.9%	2.2%
NL	35	1.5%	1.4%
NS	66	2.8%	2.5%
NU	10	0.4%	0.4%
NWT	13	0.6%	0.4%
ON	985	41.9%	36.3%
PEI	13	0.6%	0.5%
QC	345	14.7%	20.5%
SK	73	3.1%	3.5%
YT	5	0.2%	0.4%
Total	2550		

Endnotes

- 1 Government of Canada (2019, December 6). Key small business statistics January 2019. https://www.ic.gc.ca/eic/site/061.nsf/eng/h_03090.html
- 2 Government of Canada (2017, November 30). The contribution to Canadian net employment change by high-growth firms, December 2017. https://www.ic.gc.ca/eic/site/061.nsf/eng/h_03058.html#section-2-2
- 3 Unnikrishnan, S., & Blair, C. (2019, July 30). Want to boost the global economy by \$5 trillion? Support women as entrepreneurs. https://www.bcg.com/publications/2019/boost-global-economy-5-trillion-dollar-support-women-entrepreneurs.aspx
- 4 Cooper, L. (2013). Canadian women grabbing the baton. RBC Economics. http://www.rbc.com/economics/economic
- 5 Grekou, D., Li, J., & Liu, H. (2018). Women-owned enterprises in Canada. Economic Analysis Division, Statistics Canada. https://www150.statcan.gc.ca/n1/pub/11-626-x/11-626-x2018083-eng.htm
- 6 Statistics Canada (2020). Labour Force Survey (LFS): Public Use Microdata File. January 2019. Accessed via ODESI.
- 7 Bosma, N. & Kelley, D. (2019). *Global Entrepreneurship Monitor, 2018/2019 Report*. GEM. https://www.gemconsortium.org/report/gem-2018-2019-global-report.
- 8 Government of Canada (2019, December 6). *Key small business statistics January 2019*. https://www.ic.gc.ca/eic/site/061.nsf/eng/h_03090.html
- 9 Government of Canada (2017, November 30). The contribution to Canadian net employment change by high-growth firms, December 2017. https://www.ic.gc.ca/eic/site/061.nsf/eng/h_03058.html#section-2-2
- 10 Unnikrishnan, S., & Blair, C. (2019, July 30). Want to boost the global economy by \$5 trillion? Support women as entrepreneurs. https://www.bcg.com/publications/2019/boost-global-economy-5-trillion-dollar-support-women-entrepreneurs.aspx
- 11 Cooper, L. (2013). Canadian women grabbing the baton. RBC Economics. https://www.rbc.com/economics/economics/economics-reports/pdf/other-reports/canadianwomengrabbingthebaton.pdf
- 12 http://wekh.alphabureau.ca/research/
- 13 Government of Canada (2019, March 8). Canadian women-owned SME exporters. https://www.tradecommissioner.gc.ca/canadexport/0003553.aspx?lang=eng
- 14 Statistics Canada (2020). Labour Force Survey (LFS): Public Use Microdata File. January 2019. Accessed via ODESI.
- 15 Baur, A. B. (2020, January 14). Women-owned exporting small and medium enterprises Descriptive and comparative analysis. Government of Canada. <a href="https://www.international.gc.ca/trade-commerce/economist-ec
- 16 Goodness to Go Energy (2020). Young Woman's Grant for Entrepreneurs. https://goodnesstogoenergy.ca/pages/goodness-for-people
- 17 Gender Equality Network Canada (2018). Women's Equality in Canada: An Environmental Scan. https://www.canadianwomen.org/wp-content/uploads/2018/04/GENC-Environmental-Scan-Report-Final-EN.pdf
- 18 StartupBlink (2020). *Map of startups in Canada, listed by industry and ranking*. https://www.startupblink.com/startups/canada
- 19 Ratte, S. (2016) The Scale up Challenge: How are Canadian Companies Performing?. https://www.bdc.ca/en/documents/marketing/BDC-etude-canadian-firms-EN-9sept.pdf
- 20 Acs, Z. J., Estrin, S., Mickiewicz, T., & Szerb, L. (2018). Entrepreneurship, institutional economics, and economic growth: an ecosystem perspective. Small Business Economics, 51(2), 501-514
- 21 Omran, F., & Kronick, J. (2019). *Productivity and the Financial Services Sector How to Achieve New Heights*. Toronto, Canada. https://www.cdhowe.org/sites/default/files/attachments/research_papers/mixed/Commentary%20555.pdf
- 22 University of Ottawa (2011). Action strategies to support women's enterprise development. Canadian Taskforce for Women's Business Growth. Telfer School of Management, University of Ottawa, Canada http://sites.telfer.uottawa.ca/womensenterprise/files/2014/06/taskforce-report-2011.pdf
- 23 Schillo, R. S., & Robinson, R. M. (2017). *Inclusive innovation in developed countries: The who, what, why, and how.* Technology Innovation Management Review, 7(7), 34-46



- 24 Hughes, K. D. (2017). GEM Canada Report on Women's Entrepreneurship. London: Global Entrepreneurship Monitor.
- 25 Cukier, W. (2018). Towards an inclusive Canadian innovation strategy: Applying a gender and diversity lens to the innovation ecosystem. Diversity Institute, Toronto, ON.
- 26 Schumpeter, J. A. (1969). The theory of economic development. An inquiry into profits, capital, credit, interest, and the business cycle. (Redvers, O. P. I. E., Trans.) Harvard University Press. (Original work published 1934)
- 27 Beckton, C., McDonald, J., & Marquis-Bissonnette, M. (2016). Everywhere, every day innovating: Women entrepreneurs and innovation. The Beacon Agency. https://phasenyne.com/wp-content/uploads/2018/04/beacon_womens_report_eng_web.pdf
- 28 Stevenson, H. H. (1983). A perspective on entrepreneurship (Vol. 13). Harvard Business School.
- 29 Drucker, P. F. (1985). Entrepreneurial strategies. California Management Review, 27(2).
- 30 George, G. and Zahra, S.A. (2002), "Culture and its consequences for entrepreneurship", Entrepreneurship Theory and Practice, 26(4), 5-8.
- 31 Desa, G. (2010). Social entrepreneurship: snapshots of a research field in emergence. In Values and opportunities in social entrepreneurship (pp. 6-28). Palgrave Macmillan, London.
- 32 Forson, C., Özbilgin, M., Ozturk, M. B., & Tatli, A. (2014). *Multi-level approaches to entrepreneurship and small business research-transcending dichotomies with Bourdieu*. In Handbook of research on small business and entrepreneurship. Edward Elgar Publishing.
- 33 Valliere, D. (2017). *Multidimensional entrepreneurial intent: an internationally validated measurement approach.* International Journal of Entrepreneurial Behavior & Research. 23(1):59-77. http://dx.doi.org/10.1108/JEBR-08-2015-0182
- 34 Cukier, W., Gagnon, S., Mae Lindo, L., Hannan, C. and Amato, S. (2014), "A [critical] ecological model to enabling change: Promoting diversity and inclusion", In Malin, V., Murphy, J. and Siltaoja, M. (Eds), *Getting Things Done: Dialogues in Critical Management Studies*. Emerald, Bingley pp. 245–275.
- 35 Roy, M. J., & Hazenberg, R. (2019). An evolutionary perspective on social entrepreneurship 'ecosystems'. In A Research Agenda for Social Entrepreneurship. Edward Elgar Publishing.
- 36 Gast, A., Vershinina, N., & Woldesenbet, K. (2016). Beyond the entrepreneurial ecosystem and mixed embeddedness approaches: A review and research agenda. Paper presented at ISBE 2016 Conference, 27-28 October, Paris, France.
- 37 Bosma, N. & Levie, J. (2009). *Global Entrepreneurship Monitor: 2009 Executive Report*. https://www.gemconsortium.org/report/gem-2009-global-report
- 38 Huang, L. (2020). SME Profile: Ownership Demographics Statistics. Innovation, Science and Economic Development Canada. https://www.ic.gc.ca/eic/site/061.nsf/vwapj/SME_Profile-Ownership_Demographics_Statistics2020.pdf
- 39 CATA Alliance (2019). 51% equity definition for women owned businesses introduces yet another form of discrimination against women. https://cata.ca/2019/feds-51-%-equity-definition/
- 40 Statistics Canada (2020). *Labour Force Survey (LFS): Public Use Microdata File*. January 2019. Accessed via ODESI.
- 41 Statistics Canada (2020). Labour Force Survey (LFS): Public Use File. January 2019. Accessed via ODESI.
- 42 Industry Canada. (2015). Majority female-owned small and medium-sized enterprises. https://www.ic.gc.ca/eic/site/061.nsf/vwapj/MFOSMEs_KSBS-PMEDMF_PSRPE_2015-05_eng.pdf
- 43 Grekou, D., Li, J., Liu, H. (2018). Women-owned enterprises in Canada. Statistics Canada. https://www150.statcan.gc.ca/n1/en/pub/11-626-x2018083-eng.pdf?st=Hzr_fFYB
- 44 ISED (2018). Survey on financing and growth of small and medium enterprises (SFGSME), 2017. Innovation, Science, and Economic Development Canada. Government of Canada. https://www.ic.gc.ca/eic/site/061.nsf/eng/03086.html
- 45 ISED (2018). Survey on financing and growth of small and medium enterprises (SFGSME), 2017. Innovation, Science, and Economic Development Canada. Government of Canada.
- 46 Jung, O. (2010). Small Business Financing Profiles: Women Entrepreneurs. Small Business and Tourism Branch, Industry Canada. https://www.ic.gc.ca/eic/site/061.nsf/vwapj/Profile-Profil_Oct2010_eng.pdf
- 47 Grekou, D., Li, J., & Liu, H. (2018). Women-owned enterprises in Canada. Economic Analysis Division, Statistics Canada. https://www150.statcan.gc.ca/n1/pub/11-626-x/11-626-x2018083-eng.htm

- 48 Grekou, D., & Liu, H. (2018). The entry into and exit out of self-employment and business ownership in Canada. Economic Analysis Division, Statistics Canada. https://www150.statcan.gc.ca/n1/pub/11f0019m/11f0019m2018407-eng.htm
- 49 Grekou, D., & Liu, H. (2018). *The entry into and exit out of self-employment and business ownership in Canada*. Economic Analysis Division, Statistics Canada. https://www150.statcan.gc.ca/n1/pub/11f0019m/11f0019m2018407-eng.htm
- 50 Grekou, D., Li, J., & Liu, H. (2018). *The measurement of business ownership by gender in the Canadian Employer-Employee Dynamics Database*. Economic Analysis Division, Statistics Canada. https://www150.statcan.gc.ca/n1/pub/11-633-x/11-633-x/2018017-eng.htm
- 51 Grekou, D., Li, J., & Liu, H. (2018). *The measurement of business ownership by gender in the Canadian Employer-Employee Dynamics Database*. Economic Analysis Division, Statistics Canada. <a href="https://www150.statcan.gc.ca/n1/pub/11-633-x/1
- 52 ISED (2018). Survey on financing and growth of small and medium enterprises (SFGSME), 2017. Innovation, Science, and Economic Development Canada, Government of Canada. https://www.ic.gc.ca/eic/site/061.nsf/eng/03086.html
- 53 ISED (2018). Survey on financing and growth of small and medium enterprises (SFGSME), 2017. Innovation, Science, and Economic Development Canada, Government of Canada. https://www.ic.gc.ca/eic/site/061.nsf/eng/03086.html
- 54 ISED (2018). Survey on financing and growth of small and medium enterprises (SFGSME), 2017. Innovation, Science, and Economic Development Canada, Government of Canada. https://www.ic.gc.ca/eic/site/061.nsf/eng/03086.html
- 55 Kelley, D.J., Baumer, B.S., Brush, C., Greene, P.G., Mahdavi, M., Majbouri, M., Cole, M., Dean, M., & Heavlow, R. (2017). *GEM 2016/2017 Women's Entrepreneurship Report*. https://www.gemconsortium.org/report/gem-20162017-womens-entrepreneurship-report
- 56 Grekou, D., Li, J., & Liu, H. (2018). *Women-owned enterprises in Canada*. Economic Analysis Division, Statistics Canada. https://www150.statcan.gc.ca/n1/pub/11-626-x/11-626-x2018083-eng.htm
- 57 Grekou, D., Li, J., & Liu, H. (2018). *The measurement of business ownership by gender in the Canadian Employer-Employee Dynamics Database.* Economic Analysis Division, Statistics Canada. https://www150.statcan.gc.ca/n1/pub/11-633-x/11-633-x/2018017-eng.htm
- 58 Statistics Canada (2019). *Labour force survey (LFS) public use file*. January 2019. Accessed via ODESI. https://www150.statcan.gc.ca/n1/daily-quotidien/190208/dq190208a-eng.pdf
- 59 Statistics Canada (2016). 2016 Census Public Use Microdata File (PUMF), Hierarchical File. https://www150.statcan.gc.ca/n1/daily-quotidien/190618/dq190618e-eng.htm
- 60 Yssaad, L., & Ferrao, V. (2019) *Self-employed Canadians: Who and why?*. Statistics Canada. https://www150.statcan.gc.ca/n1/pub/71-222-x/71-222-x2019002-eng.htm
- 61 Statistics Canada (2019). Labour force survey (LFS) public use file. January 2019. Accessed via ODESI. https://www150.statcan.gc.ca/n1/daily-quotidien/190208/dq190208a-eng.pdf
- 62 Statistics Canada (2019). *Labour force survey (LFS) public use file.* January 2019. Accessed via ODESI. https://www150.statcan.gc.ca/n1/daily-quotidien/190208/dq190208a-eng.pdf
- 63 ISED (2018). Survey on financing and growth of small and medium enterprises (SFGSME), 2017. Innovation, Science, and Economic Development Canada, Government of Canada. https://www.ic.gc.ca/eic/site/061.nsf/eng/03086.html
- 64 ISED (2018). Survey on financing and growth of small and medium enterprises (SFGSME), 2017. Innovation, Science, and Economic Development Canada, Government of Canada. https://www.ic.gc.ca/eic/site/061.nsf/eng/03086.html
- 65 ISED (2018). Survey on financing and growth of small and medium enterprises (SFGSME), 2017. Innovation, Science, and Economic Development Canada, Government of Canada. https://www.ic.gc.ca/eic/site/061.nsf/eng/03086.html
- 66 Sayce, S., & Acker, J. (2012). *Gendered organizations and intersectionality: Problems and possibilities*. Equality, Diversity and Inclusion: An International Journal, 31(3), 214-224.
- 67 Intersectionality is the "idea that gendered processes do not stand alone, but intersect with and are shaped by race and class processes, as well as other forms of inequality and exclusion" (Sayce & Acker, 2012 p. 214).
- 68 Acker, J. (2012). Gendered organizations and intersectionality: Problems and possibilities. Equality, Diversity and Inclusion: An International Journal, 13(3), 214-224



- 69 ISED (2018). Survey on financing and growth of small and medium enterprises (SFGSME), 2017. Innovation, Science, and Economic Development Canada, Government of Canada. https://www.ic.gc.ca/eic/site/061.nsf/eng/03086.html
- 70 Statistics Canada (2018). Visible Minority and Population Group Reference Guide, National Household Survey, 2011. https://www12.statcan.gc.ca/nhs-enm/2011/ref/quides/99-010-x/99-010-x2011009-eng.cfm
- 71 Statistics Canada (2016). 2016 Census Public Use Microdata File (PUMF), Hierarchical File. https://www150.statcan.gc.ca/n1/daily-quotidien/190618/dq190618e-eng.htm
- 72 Maitra, S. (2013). *Points of entry: South Asian immigrant women's entry into enclave entrepreneurship in Toronto*. South Asian Diaspora, 5(1), 123-137.
- 73 Roundy, P. T. (2017). Social Entrepreneurship and Entrepreneurial Ecosystems: Complementary or Disjointed Phenomena?. International Journal of Social Economic, 44 (9), 1-18
- 74 Irani, Z., & Elliman, T. (2008). *Creating social entrepreneurship in local government*. European Journal of Information Systems, 17(4), 336-342.
- 75 Haugh, H. M., & Talwar, A. (2016). Linking social entrepreneurship and social change: The mediating role of empowerment. Journal of Business Ethics, 133(4), 643-658.
- 76 Brown, P., Lauder, H., & Ashton, D. (2010). *The global auction: The broken promises of education, jobs, and incomes.* Oxford University Press.
- 77 Kelley, D.J., Baumer, B.S., Brush, C., Greene, P.G., Mahdavi, M., Majbouri, M., Cole, M., Dean, M., & Heavlow, R. (2017). *GEM 2016/2017 Women's Entrepreneurship Report*. https://www.gemconsortium.org/report/gem-20162017-womens-entrepreneurship-report
- 78 Global Entrepreneurship Monitor (2017). *GEM 2016/2017 Global Report*. https://www.gemconsortium.org/report/gem-2016-2017-global-report
- 79 Acs, Z., Szerb, L., Autio, E., & Lloyd, A. (2016). *Global Entrepreneurship Index 2017*, GEDI-Global Entrepreneurship Network.
- 80 Acs, Z., Szerb, L., Autio, E., & Lloyd, A. (2016). *Global Entrepreneurship Index 2017*, GEDI-Global Entrepreneurship Network.
- 81 Acs, Z. J., Szerb, L., & Lloyd, A. (2018). *Global Entrepreneurship Index 2018*. GEDI-Global Entrepreneurship Network.
- 82 Acs, Z. J., Szerb, L., & Lloyd, A. (2018). *Global Entrepreneurship Index 2018*. GEDI-Global Entrepreneurship Network.
- 83 Robichaud, Y., LeBrasseur, R., & Nagarajan, K. V. (2010). *Necessity and opportunity-driven entrepreneurs in Canada: An investigation into their characteristics and an appraisal of the role of gender.* Journal of Applied Business & Economics, 11(1).
- 84 Ezzedeen, S. R., & Zikic, J. (2012). *Entrepreneurial experiences of women in Canadian high technology.* International Journal of Gender and Entrepreneurship, 4(1), 44-64.
- 85 Jung, O. (2010). Small Business Financing Profiles: Women Entrepreneurs. Small Business and Tourism Branch, Industry Canada. https://www.ic.gc.ca/eic/site/061.nsf/vwapj/Profile-Profil_Oct2010_eng.pdf
- 86 Hughes, K. D. (2017). *GEM Canada report on women's entrepreneurship*. Global Entrepreneurship Monitor: Calgary. https://journals-sagepub-com.ezproxy.lib.ryerson.ca/doi/pdf/10.1525/cmr.2016.58.2.72
- 87 Hvide, H. K., & Oyer, P. (2018). *Dinner table human capital and entrepreneurship (No. w24198)*. National Bureau of Economic Research. https://www.nber.org/papers/w24198.pdf
- 88 PwC (2018). Women Entrepreneurship in Canada: Report Prepared for WESK by PwC. https://wesk.ca/wpcontent/uploads/2018/10/WESK-Report-Oct.-15-2018-PwC-1.pdf
- 89 Grekou, D., Li, J., & Liu, H. (2018). Women-owned enterprises in Canada. Economic Analysis Division, Statistics Canada. https://www150.statcan.gc.ca/n1/pub/11-626-x/11-626-x2018083-eng.htm
- 90 Ratté, S. (2016). *The scale up challenge: how are Canadian companies performing.* Ottawa: Business Development Bank of Canada, September.
- 91 Ruffolo, J. (2018). Canada must learn to scale up to turn innovators to employers. https://www.theglobeandmail.com/report-on-business/rob-commentary/canada-must-learn-to-scale-up-to-turn-innovators-into-employers/ article 28269017/
- 92 Moresby, P., & Guinea, P. N. (2018). APEC/OECD Capacity Building Package to Accelerate Infrastructure Development and Financing in APEC Economies.

- 93 Rowe, A., Dong, L., Landon, J., & Rezkalla, E. (2019). *Scaling Start-ups: Challenges in Canada's Innovation Ecosystem*. In ISPIM Conference Proceedings (pp. 1-17). The International Society for Professional Innovation Management (ISPIM).
- 94 Morris, M. H., Miyasaki, N. N., Watters, C. E., & Coombes, S. M. (2006). *The dilemma of growth: Understanding venture size choices of women entrepreneurs*. Journal of small business management, 44(2), 221-244.
- 95 Stam, E., & Spigel, B. (2016). Entrepreneurial ecosystems. USE Discussion Paper Series, 16(13).
- 96 Stam, E. (2018). *Measuring entrepreneurial ecosystems*. In A. O'Connor, E. Stam, F. Sussan & D.B. Andretsch (Eds.), Entrepreneurial ecosystems (pp. 173-197). Springer.
- 97 Cukier, W., Gagnon, S., Mae Lindo, L., Hannan, C., & Amato, S. (2014). *A [critical] ecological model to enabling change: Promoting diversity and inclusion.* In V. Malin, J. Murphy, & M. Siltaoja (Eds.), Getting things Done: Dialogues in Critical Management Studies (pp. 245-275). Bingley: Emerald.
- 98 Orser, B., Elliott, C., & Cukier, W. (2019). Strengthening ecosystem supports for women entrepreneurs. Telfer School of Management. https://telfer.uottawa.ca/assets/documents/2019/5515_TELFER-Orser-Inclusive-Innovation-report_0419_final-aoda.pdf
- 99 Neumeyer, X., Santos, S.C. & Morris, M.H. (2019). Who is left out: exploring social boundaries in entrepreneurial ecosystems. The Journal of Technology Transfer, 44, 462-484.
- 100 Kruegar, N., & Carsrud, A. (1993). *Entrepreneurial intentions: Applying the theory of planned behaviour.* Entrepreneurship and Regional Development, 5(4), 315-330.
- 101 Baron, R. (2006). Opportunity recognition as pattern recognition: How entrepreneurs "connect the dots" to identify new business opportunities. Academy of Management Perspectives, 20(1), 104-119.
- 102 Valliere, D. (2013). Entrepreneurial alertness and paying attention. Journal of Enterprising Culture, 21(1), 1-17.
- 103 Naffziger, D., Hornsby, J., & Kuratko, D. (1994). *A Proposed Research Model of Entrepreneurial Motivation*. Entrepreneurship Theory and Practice, 18(3), 29-42.
- 104 Hughes, K. D. (2017). *GEM Canada report on women's entrepreneurship.* Global Entrepreneurship Monitor: Calgary.
- 105 Treviranus, J. (2014). Leveraging the web as a platform for economic inclusion. The World Wide Web and People with Disabilities, 31(1), 94-103.
- 106 De Clercq, D., & Voronov, M. (2009). The role of cultural and symbolic capital in entrepreneurs' ability to meet expectations about conformity and innovation. Journal of Small Business Management, 47(3), 398-420.
- 107 Thoelen, A., & Zanoni, P. (2011, July). *Legitimate identity construction of successful ethnic minority entrepreneurs in the creative industries.* Presented at 7th Critical Management Studies, Napoli, Italy.
- 108 Minniti, M. (2005). *Entrepreneurship & network externalities*. Journal of Economic Behavior & Organization, 57(1), 1-27.
- 109 Industry Canada. (2011). Innovation Canada: A call to action: Review of federal support to research and development Expert panel report. Ottawa: Industry Canada. https://boastcapital.com/wp-content/uploads/2012/12/R-D_InnovationCanada_Jenkins_Report_FINAL-eng.pdf
- 110 Bruton, G., Ketchen, D., & Ireland, D. (2013). *Entrepreneurship as a solution to poverty.* Journal of Business Venturing, 28(6), 683-689.
- 111 Cukier, W., Stolarik, K., Ngwenyama, O., Elmi, M. (2016). *Mapping the innovation ecosystem in Eastern Ontario. Towards an inclusive Canadian innovation strategy.* Eastern Ontario Regional Network. https://www.eorn.ca/en/resources/Municipal-Wi-Fi/IITM_Nov2_Final_printv2.compressed.pdf
- 112 Lee, J. H., & Venkataraman, S. (2006). *Aspirations, market offerings, and the pursuit of entrepreneurial opportunities.* Journal of Business Venturing, 21(1), 107-123.
- 113 Wicks, D., & Grandy, G. (2007). What cultures exist in the tattooing collectivity? Ambiguity, membership and participation. Culture and Organization, 13(4), 349-363.
- 114 Vershinina, N., Woldesenbet Beta, K., & Murithi, W. (2018). *How does national culture enable or constrain entrepreneurship? Exploring the role of Harambee in Kenya.* Journal of Small Business and Enterprise Development, 25(4), 687-704.
- 115 Valliere, D. (2019). Entrepreneurial Thinking: Think Different! Edward Elgar Publishing.
- 116 MacKay, N. (2011). Entrepreneurial talent: How to create a culture of innovation. MacKay & Associates.
- 117 OECD. (2011). Innovation: Opportunities without frontiers. The OECD Observer, 284. http://oecdobserver.org/ news/fullstory.php/aid/3524/Innovation:_Opportunities_without_frontiers.html



- 118 Lounsbury, M., Cornelissen, J., Granqvist, N., & Grodal, S. (2019). *Culture, innovation and entrepreneurship*. Innovation: Organization and Management, 21(1), 1-12.
- 119 Khazanchi, S., Lewis, M.W., & Boyer, K.K. (2007). *Innovation-supportive culture: The impact of organizational values on process innovation.* Journal of Operations Management, 25(4), 871-884.
- 120 Nicholls-Nixon, C., Valliere, D., & Hassannezhad, Z. (2018). *A Typology of university business incubators: Implications for research and practice.* European Conference on Innovation and Entrepreneurship, 535-543.
- 121 Orser, B., Elliot, C., & Cukier, W. (2019). Strengthening Ecosystems for Women Entrepreneurs. Ottawa: Telfer School of Management.
- 122 Cukier, W., Stolarik, K., Ngwenyama, O., Elmi, M. (2016). *Mapping the innovation ecosystem in Eastern Ontario. Towards an inclusive Canadian innovation strategy.* Eastern Ontario Regional Network. https://www.eorn.ca/en/resources/Municipal-Wi-Fi/IITM_Nov2_Final_printv2.compressed.pdf
- 123 Cukier, W., Stolarik, K., Ngwenyama, O., Elmi, M. (2016). *Mapping the innovation ecosystem in Eastern Ontario. Towards an inclusive Canadian innovation strategy.* Eastern Ontario Regional Network. https://www.eorn.ca/en/resources/Municipal-Wi-Fi/IITM_Nov2_Final_printv2.compressed.pdf
- 124 ISED (2018). Survey on financing and growth of small and medium enterprises (SFGSME), 2017. Innovation, Science, and Economic Development Canada. Government of Canada. https://www.ic.gc.ca/eic/site/061.nsf/eng/03086.html.
- 125 Jung, O. (2010). Small Business Financing Profiles: Women Entrepreneurs. Small Business and Tourism Branch, Industry Canada. https://www.ic.gc.ca/eic/site/061.nsf/vwapj/Profile-Profil_Oct2010_eng.pdf/\$file/Profile-Profil_Oct2010_eng.pdf
- 126 Vershinina, N., Rodionova, Y., & Marlow, S. (2015). *Does an entrepreneur's gender matter for credibility and financing of SMEs?* In V. Ramadani, S. Gërguri-Rashiti & A. Fayolle (Eds.), Female Entrepreneurship in Transition Economies (pp. 87-111). Palgrave Macmillan.
- 127 Saparito, P., Elam, A., & Brush, C. (2013), *Bank-firm relationships: do perceptions vary by gender?* Entrepreneurship Theory and Practice, 37(4), 837-858.
- 128 Malmstrom, M., Johansson, J., & Wincent, J. (2017). *Gender stereotypes and venture support decisions: How governmental venture capitalists socially construct entrepreneurs' potential.* Entrepreneurship Theory and Practice, 41(5), 833-860.
- 129 Malmstrom, M., Johansson, J., & Wincent, J. (2017). *Gender stereotypes and venture support decisions: How governmental venture capitalists socially construct entrepreneurs' potential.* Entrepreneurship Theory and Practice, 41(5), 833-860.
- 130 Eddleston, K., Ladge, J., Mitteness, C., & Balachandra, L. (2016). *Do you see what I see? Signaling effects of gender and firm characteristics on financing entrepreneurial ventures.* Entrepreneurship Theory and Practice, 40(3), 489-514.
- 131 Cukier, W., & Chavoushi, Z.H. (2020). Facilitating women entrepreneurship in Canada: the case of WEKH. Gender in Management: An International Journal. https://doi.org/10.1108/GM-11-2019-0204
- 132 Ozkazanc, Pan, B., & Clark Muntean, S. (2018). *Networking towards (in)equality: Women entrepreneurs in technology.* Gender, Work & Organization, 25(4), 379-400.
- 133 McGowan, P., Cooper, S., Durkin, M., & O'Kane, C. (2015). *The influence of social and human capital in developing young women as entrepreneurial business leaders.* Journal of Small Business Management, 53(3), 645-661.
- 134 Korreck, S. (2019). Women entrepreneurs in India: What is holding them back? Observer Research Foundation Issue Brief, Forthcoming.
- 135 Solon, O., & Wong, J. (2017, Jun 21). With Uber's Travis Kalanick out, will Silicon Valley clean up its bro culture? The Guardian. https://www.theguardian.com/technology/2017/jun/21/uber-travis-kalanick-what-next-silicon-valley
- 136 Ezzedeen, S. R., & Zikic, J. (2012). Entrepreneurial experiences of women in Canadian high technology. International Journal of Gender and Entrepreneurship, 4(1), 44-64.
- 137 Byrne, J., Fattoum, S., & Diaz Garcia, M. C. (2019). *Role models and women entrepreneurs: Entrepreneurial superwoman has her say.* Journal of Small Business Management, 57(1), 154-184.
- 138 Dalziel, M., Cumming, D. & Wolfe, D. (2014). Report of the expert panel examining Ontario's business support programs. Report presented to the Ontario Minister of Finance and the Ontario Minister of Economic Development, Employment and Infrastructure.
- 139 Orser, B., Elliott, C., & Cukier, W. (2019). Strengthening ecosystem supports for women entrepreneurs. Telfer School of Management. https://telfer.uottawa.ca/assets/documents/2019/5515_TELFER-Orser-Inclusive-Innovation-report_0419_final-aoda.pdf

- 140 Clauss, T., Moussa, A., & Kesting, T. (2018). Entrepreneurial university: a stakeholder-based conceptualisation of the current state and an agenda for future research. IJTM, 77(1/2/3), 109-144.
- 141 Clauss, T., Moussa, A., & Kesting, T. (2018). Entrepreneurial university: a stakeholder-based conceptualisation of the current state and an agenda for future research. IJTM, 77(1/2/3), 109-144.
- 142 Nowiński, W., Haddoud, M., Lančarič, D., Egerová, D., & Czeglédi, C. (2019). The impact of entrepreneurship education, entrepreneurial self-efficacy and gender on entrepreneurial intentions of university students in the Visegrad countries. Studies in Higher Education, 44(2), 361-379.
- 143 van Ewijk, A.R., & Belghiti-Mahut, S. (2019). Context, gender and entrepreneurial intentions: How entrepreneurship education changes the equation. International Journal of Gender and Entrepreneurship, 11(1), 75-98.
- 144 Politis, D., & Dahlstrand, A. (2011). Gender and academic entrepreneurship the effect of structural factors on women entrepreneurship. Babson Entrepreneurship Research Conference.
- 145 Mwasalwiba, E. (2010). Entrepreneurship education: A review of its objectives, teaching methods, and impact indicators. Education and Training, 52(1), 20-47.
- 146 Deacon, J., A Harris, J., & Worth, L. (2014). Who leads? Fresh insights into roles and responsibilities in a heterosexual copreneurial business. International Journal of Gender and Entrepreneurship, 6(3), 317-335.
- 147 Henry, C., Treanor, L., Sweida, G. L., & Reichard, R. J. (2013). *Gender stereotyping effects on entrepreneurial self efficacy and high growth entrepreneurial intention*. Journal of Small Business and Enterprise Development, 20(2), 296–313
- 148 Ahl, H., and Marlow, S. (2012). Exploring the dynamics of gender, feminism and entrepreneurship: advancing debate to escape a dead end? Organization, 19(5), 543-562.
- 149 Berglund, K., Lindgren, M., & Packendorff, J. (2017). Responsibilising the next generation: Fostering the enterprising self through de-mobilising gender. Organization, 24(6), 892-915.
- 140 Gupta, V. K., Turban, D. B., Wasti, S. A., & Sikdar, A. (2009). The role of gender stereotypes in perceptions of entrepreneurs and intentions to become an entrepreneur. Entrepreneurship theory and practice, 33(2), 397-417.
- 151 Myrah, K. & Currie, R. (2006). *Examining undergraduate entrepreneurship education*. Journal of Small Business & Entrepreneurship, 19(3), 233-253.
- 152 Foley, D. (2012). Teaching entrepreneurship to Indigenous and other minorities: towards a strong sense of self, tangible skills and active participation within society. Journal of Business Diversity, 12, 59–70.
- 153 Global Entrepreneurship Monitor (2017). *GEM 2016/17 Global Report*. https://www.gemconsortium.org/report/gem-2016-2017-global-report
- 154 Foss, L., Henry, C., Ahl, H., & Mikalsen, G. H. (2019). Women's entrepreneurship policy research: a 30-year review of the evidence. Small Business Economics, 53(2), 409-429.
- 155 Ahmad, S. Z., & Muhammad Arif, A. M. (2015). Strengthening access to finance for women-owned SMEs in developing countries. Equality, Diversity and Inclusion: An International Journal, 34(7), 634-639.
- 156 Byrne, J., & Fayolle, A. (2010). *A feminist inquiry into entrepreneurship training*. The Theory and Practice of Entrepreneurship, 76-100.
- 157 Price, A., & McMullan, L. (2012). We don't need no education: The role of mentoring in the wider enterprise ecosystem. International Journal of Gender and Entrepreneurship, 4(2), 196-205.
- 158 Orser, B., Riding, A., & Weeks, J. (2019). The efficacy of gender-based federal procurement policies in the United States. Small Business Economics, 53(2), 491-515.
- 159 Ratten, V., & Tajeddini, K. (2018). Women's entrepreneurship and internationalization: patterns and trends. International Journal of Sociology and Social Policy, 38(9/10), 780-793.
- 160 Achtenhagen, L., & Welter, F. (2011). 'Surfing on the ironing board'- the representation of women's entrepreneurship in German newspapers. Entrepreneurship & Regional Development, 23(9-10), 763-786.
- 161 University of Ottawa (2011). *Action strategies to support women's enterprise development*. Canadian Taskforce for Women's Business Growth. Telfer School of Management, University of Ottawa, Canada http://sites.telfer.uottawa.ca/womensenterprise/files/2014/06/taskforce-report-2011.pdf
- 162 Canada-United States Council for Advancement of Women Entrepreneurs and Business Leaders (2018). Increasing Women's Access to Capital. https://advancingwomeninbusiness.com/wp-content/uploads/2018/05/lncreasing-womens-access-to-capital_Report.pdf
- 163 Ribes-Giner, G., Moya-Clemente, I., Cervello-Royo, R., & Perello-Marin, M. (2018). *Domestic economic and social conditions empowering female entrepreneurship*. Journal of Business Research, 89, 182-189
- 164 Government of Canada. (2019, February 12). *Business expenses*. Government of Canada. https://www.canada.ca/ en/revenue-agency/services/tax/businesses/topics/sole-proprietorships-partnerships/business-expenses.html.



- 165 Ward, S. (2019). Statistics on Canadian Women in Business: What women entrepreneurs in Canada are like? https://www.thebalancesmb.com/statistics-on-canadian-women-in-business-2948029
- 166 Infrastructure Canada (2019). Rural Opportunity, National Prosperity: An Economic Development Strategy for Rural Canada. https://www.infrastructure.gc.ca/alt-format/pdf/rural/rural-strat-eng.pdf
- 167 Government of Canada. (2019, December 6). Women entrepreneurship strategy. https://www.ic.gc.ca/eic/site/107.nsf/eng/home
- 168 Government of Canada. (2019, December 6). Women entrepreneurship strategy. https://www.ic.gc.ca/eic/site/107.nsf/eng/home
- 169 Government of Canada. (2019, December 6). Women entrepreneurship strategy. https://www.ic.gc.ca/eic/site/107.nsf/eng/home
- 170 Government of Canada. (2019, December 6). Women entrepreneurship strategy. https://www.ic.gc.ca/eic/site/107.nsf/eng/home
- 171 Wu, J., Li, Y., & Zhang, D. (2019). *Identifying women's entrepreneurial barriers and empowering female entrepreneurship worldwide: a fuzzy-set QCA approach*. International Entrepreneurship and Management Journal, 1-24.
- 172 Orser, B., & Riding, A. (2016). *Women entrepreneurs in Northern Canada: contexts and challenges.* International Journal of Entrepreneurship and Small Business, 27(2-3), 366-383.
- 173 Ghouse, S., McElwee, G., Meaton, J., & Durrah, O. (2017). *Barriers to rural women entrepreneurs in Oman.* International Journal of Entrepreneurial Behavior & Research, 23(6), 998-1016.
- 174 Wu, J., Li, Y., & Zhang, D. (2019). *Identifying women's entrepreneurial barriers and empowering female entrepreneurship worldwide: a fuzzy-set QCA approach.* International Entrepreneurship and Management Journal, 1-24.
- 175 Brush, C. G., De Bruin, A., & Welter, F. (2009). A gender-aware framework for women's entrepreneurship. International Journal of Gender and entrepreneurship, 1(1), 8-24.
- 176 Statistics Canada. (2015). *Families, living arrangements and unpaid work*. https://www150.statcan.gc.ca/n1/pub/89-503-x/2010001/article/11546-eng.htm
- 177 Lefebvre, P., & Merrigan, P. (2008). *Child-care policy and the labor supply of mothers with young children: A natural experiment from Canada.* Journal of Labor Economics, 26(3), 519-548.
- 178 García, M. C. D., & Welter, F. (2013). Gender identities and practices: Interpreting women entrepreneurs' narratives. International Small Business Journal, 31(4), 384-404.
- 179 Hamilton, E. (2013). *The discourse of entrepreneurial masculinities (and femininities)*. Entrepreneurship & Regional Development, 25(1-2), 90-99.
- 180 Hechavarría, D. M., & Ingram, A. E. (2019). *Entrepreneurial ecosystem conditions and gendered national-level entrepreneurial activity.* Small Business Economics, 53(2), 431-458.
- 181 Welter, F. (2004). *The environment for female entrepreneurship in Germany.* Journal of Small Business and Enterprise Development, 11(2), 212-221.
- 182 Achtenhagen, L., & Welter, F. (2011). 'Surfing on the ironing board'-the representation of women's entrepreneurship in German newspapers. Entrepreneurship & Regional Development, 23(9-10), 763-786.
- 183 Hamilton, E. (2013). *The discourse of entrepreneurial masculinities (and femininities).* Entrepreneurship & Regional Development, 25(1-2), 90-99.
- 184 Mundy, L. (2014, April 7). *The media has a woman problem.* The New York Times. https://www.nytimes.com/2014/04/27/opinion/sunday/the-media-has-a-woman-problem.html.
- 185 Mastro, D. E. & Ortiz, M. (2008). A content analysis of social groups in prime-time Spanish-language television. Journal of Broadcasting and Electronic Media, 52(1), 101–118.
- 186 Prieler, M., Kohlbacher, F., Hagiwara.S., & Arima, A. (2011). *Gender representation of older people in Japanese television advertisements*. Sex Roles, 64(5), 405–415.
- 187 Eddleston, K. A., & Powell, G. N. (2008). The role of gender identity in explaining sex differences in business owners' career satisfier preferences. Journal of Business Venturing, 23(2), 244-256.
- 188 Jennings, J. E. & Brush, C. G. (2013). Research on women entrepreneurs: challenges to (and from) the broader entrepreneurship literature? The Academy of Management Annals, 7(1), 663-715.
- 189 Gupta, V. K., Goktan, A. B., & Gunay, G. (2014). Gender differences in evaluation of new business opportunity: A stereotype threat perspective. Journal of Business Venturing, 29(2), 273-288.
- 190 Reuber, A. R., & Fischer, E. (2011). *International entrepreneurship in internet-enabled markets*. Journal of Business Venturing, 26(6), 660-679.



- 191 Arcand, S., Saba, T., & Stambouli, J. (2014). *The different forms of diversity in societies and organizations: A look at ethnicity, age and gender.* In S. Arcand, J.P. Dupuis, J. Facal & P. Pelletier (Eds.), Sociology of Business (3rd Ed.). Montreal: Chenelière Education.
- 192 Vershinina, N., Woldesenbet Beta, K., & Murithi, W. (2018). How does national culture enable or constrain entrepreneurship? Exploring the role of Harambee in Kenya. Journal of Small Business and Enterprise Development, 25(4), 687-704.
- 193 Gagnon, S., Cukier, W., Augustin, T., & Blanchett, S. (2020) "Think Entrepreneur, Think Male", Toronto, WEKH, 2020.
- 194 Cukier, W., Saunders, V., Stewart, S. & Wright, E. (Forthcoming). Social entrepreneurship and addressing SDGs through women's empowerment: A case study of SheEO. In M. Espina, P. Gianiodis, K. Pavlovich (Eds). World Scientific Encyclopedia of Business Sustainability, Ethics & Entrepreneurship: Sustainable Development Goals (SDGs). World Scientific Publishing.
- 195 Schein, V.E., Mueller, R., Lituchy, T., & Liu, J. (1996). *Think manager—think male: A global phenomenon?* Journal of Organizational Behavior, 17, 33–41.
- 196 Gagnon, S., & Collinson, D. (2014). Rethinking global leadership development programmes: The interrelated significance of power, context and identity. Organization Studies, 35(5), 645-670.
- 197 Grandy, G., Sliwa, M. (2017). Contemplative leadership: The possibilities for the ethics of leadership theory and practice. Journal of Business Ethics, 143, 423–440.
- 198 Diversity Institute (2019). *Diversity leads: Women & racialized people in senior leadership roles*. https://www.ryerson.ca/diversity/reports/DiversityLeads_Montreal_EN.pdf
- 199 Morgan, H. M. (2019). *Underdog entrepreneurs: A framework of success for marginalized and minority innovators.* Palgrave Macmillan.
- 200 Gupta, V., Turban, D., Wasti S.A., & Sikdar, A. (2009). The role of gender stereotypes in perceptions of entrepreneurs and intentions to become an entrepreneur. Entrepreneurship Theory and Practice, 33(20), 397–417.
- 201 Politis, D., & Dahlstrand, Å.L. (2011). Gender and academic entrepreneurship-the effect of structural factors on women entrepreneurship. Frontiers of Entrepreneurship Research, 31(8), 8.
- 202 Huarng, K.H., Mas-Tur, A., & Yu, T.H.K. (2012). Factors affecting the success of women entrepreneurs. International Entrepreneurship and Management Journal, 8(4), 487–497.
- 203 Malmström, M., Johansson, J., &; Wincent, J. (2017). *Gender stereotypes and venture support decisions: How governmental venture capitalists socially construct entrepreneurs' potential.* Entrepreneurship Theory and Practice, 41(5), 833–860.
- 204 Balachandra, L., Briggs, T., Eddleston, K., & Brush, C. (2019). *Don't pitch like a girl! How gender stereotypes influence investor decisions*. Entrepreneurship Theory and Practice, 43(1), 116–137.
- 205 Drori, I., Honig, B., & Wright, M. (2009). *Transnational entrepreneurship: An emergent field of study.* Entrepreneurship Theory and Practice, 33(5), 1001-1022.
- 206 Chrysostome, E., & Lin, X. (2010). *Immigrant entrepreneurship: Scrutinizing a promising type of business venture*. Thunderbird International Business Review, 52(2), 77-82.
- 207 Hindle, K., & Moroz, P. (2010). *Indigenous entrepreneurship as a research field: Developing a definitional framework from the emerging canon.* International Entrepreneurship and Management Journal, 6(4), 357-385.
- 208 Saifuddin, S.M., Dyke, L., Hossain, M.S. (2014). *Doing and undoing gender: Women professionals in Bangladesh high-tech careers*. In the Proceedings of 7th Equality, Diversity, and Inclusion (EDI) International Conference, Munich, Germany.
- 209 Brodman, J., & Berazneva, J. (2007). *Transforming opportunities for women entrepreneurs. Information Technologies & International Development*, 4(2), 3-10.
- 210 Antioco, M., Moenaert, R., Lindgreen, A., & Wetzels, F. (2008). *Organizational antecedents to and consequences of service business orientations in manufacturing companies*. Journal of the Academy of Marketing Science, 36(3), 337-358.
- 211 Edgerton, D. (2010). *Innovation, technology, or history: What is the historiography of technology about?* Technology and Culture, 51(3), 680-697.
- 212 Beckton, C., McDonald, J., & Marquis-Bissonette, M. (2018). *Everywhere, every day, innovating. women entrepreneurs and innovation.* Center for Research on Inclusion at Work. https://carleton.ca/creww/events/everywhere-every-day-innovating-women-entrepreneurs-and-innovation-report/.
- 213 Teasdale, S., McKay, S., Phillimore, J., & Teasdale, N. (2011). Exploring gender and social entrepreneurship: women's leadership, employment and participation in the third sector and social enterprises. The Policy Press, 57-76.



- 214 Hechavarria, D. M., Ingram, A., Justo, R., & Terjesen, S. (2012). *Are women more likely to pursue social and environmental entrepreneurship?* Global Women's Entrepreneurship Research: Diverse Settings, Questions and Approaches. 135-151.
- 215 Agnete Alsos, G., Ljunggren, E., & Hytti, U. (2013). *Gender and innovation: State of the art and a research agenda.* International Journal of Gender and Entrepreneurship, 5(3), 236-256.
- 216 Hausmann, A., & Heinze, A. (2016). Entrepreneurship in the cultural and creative industries: Insights from an emergent field. Artivate: A Journal of Entrepreneurship in the Arts, 5(2), 7-22.
- 217 Woronkowicz, J., & Noonan, D. (2017). Who goes freelance? The determinants of self-employment for artists. Entrepreneurship Theory and Practice, 43(4), 651-672.
- 218 Prahalad, C.K. (2006). The fortune at the bottom of the pyramid. Pearson Education India.
- 219 Rosa, J., & Sylla, D. (2016). A comparison of the performance of female-owned and male-owned small and medium-sized enterprises. Government of Canada. https://www.ic.gc.ca/eic/site/061.nsf/eng/h_03034. html#sect-2.
- 220 Rosa, J., & Sylla, D. (2016). A comparison of the performance of female-owned and male-owned small and medium-sized enterprises. Government of Canada. https://www.ic.gc.ca/eic/site/061.nsf/eng/h_03034. html#sect-2.
- 221 Rosa, J., & Sylla, D. (2016). A comparison of the performance of female-owned and male-owned small and medium-sized enterprises. Government of Canada. https://www.ic.gc.ca/eic/site/061.nsf/eng/h_03034. https://www.ic.gc.ca/eic/site/061.nsf/eng/h_03034. https://www.ic.gc.ca/eic/site/061.nsf/eng/h_03034.
- 222 Brush, C., Greene, P., Balachandra, L., Davis, A., & Blank, A. M. (2014). Women entrepreneurs 2014: bridging the gender gap in venture capital. Arthur M. Blank Center for Entrepreneurship Babson College. https://www.babson.edu/media/babson/site-assets/content-assets/about/academics/centres-and-institutes/blank-institute/global-research/diana-project/diana-project-executive-summary-2014.pdf
- 223 ISED (2018). Survey on financing and growth of small and medium enterprises (SFGSME), 2017. Innovation, Science, and Economic Development Canada, Government of Canada. https://www.ic.gc.ca/eic/site/061.nsf/eng/03086.html
- 224 ISED (2018). Survey on financing and growth of small and medium enterprises (SFGSME), 2017. Innovation, Science, and Economic Development Canada, Government of Canada. https://www.ic.gc.ca/eic/site/061.nsf/eng/03086.html
- 225 ISED (2018). Survey on financing and growth of small and medium enterprises (SFGSME), 2017. Innovation, Science, and Economic Development Canada, Government of Canada. https://www.ic.gc.ca/eic/site/061.nsf/eng/03086.html
- 226 Nelson, J.A., (2012). Are Women Really More Risk-Averse than Men?. INET Research Note #012. Available at SSRN: https://ssrn.com/abstract=2158950 or https://dx.doi.org/10.2139/ssrn.2158950 INET Research Note #012
- 227 Tsai, K. H., Chang, H. C., & Peng, C. Y. (2016). *Refining the linkage between perceived capability and entrepreneurial intention: Roles of perceived opportunity, fear of failure, and gender.* International Entrepreneurship and Management Journal, 12(4), 1127-1145.
- 228 Knowledge at Wharton (May 24, 2016). Why VCs Aren't Funding Women-led Startups. https://knowledge.wharton.upenn.edu/article/vcs-arent-funding-women-led-startups/
- 229 Industry Canada. (2015). *Majority Female-Owned Small and Medium-Sized Enterprises*. https://www.ic.gc.ca/eic/site/061.nsf/vwapj/MFOSMEs_KSBS-PMEDMF_PSRPE_2015-05_eng.pdf
- 230 Industry Canada. (2015). Majority Female-Owned Small and Medium-Sized Enterprises. https://www.ic.gc.ca/eic/site/061.nsf/vwapj/MFOSMEs_KSBS-PMEDMF_PSRPE_2015-05_eng.pdf
- 231 ISED (2018). Survey on financing and growth of small and medium enterprises (SFGSME), 2017. Innovation, Science, and Economic Development Canada, Government of Canada. https://www.ic.gc.ca/eic/site/061.nsf/eng/03086.html
- 232 Industry Canada. (2015). Majority female-owned small and medium-sized enterprises. https://www.ic.gc.ca/eic/site/061.nsf/vwapj/MF0SMEs_KSBS-PMEDMF_PSRPE_2015-05_eng.pdf
- 233 ISED (2018). Survey on financing and growth of small and medium enterprises (SFGSME), 2017. Innovation, Science, and Economic Development Canada, Government of Canada. https://www.ic.gc.ca/eic/site/061.nsf/eng/03086.html
- 234 Rosa, J., & Sylla, D. (2016). A comparison of the performance of female-owned and male-owned small and medium-sized enterprises. Government of Canada. https://www.ic.gc.ca/eic/site/061.nsf/eng/h_03034. html#sect-2



- 235 Constantinidis, C., Cornet, A., & Asandei, S. (2006). Financing of women-owned ventures: The impact of gender and other owner-and firm-related variables. Venture capital, 8(02), 133-157.
- 236 Merelli, A. (2018, Jan 17). Two maps explain why women can't raise capital. Quartz. https://qz.com/1176717/risk-averse-and-yet-untrustworthy-how-sexist-bias-affect-womens-access-to-credit-and-funding/
- 237 Female Funders & Highline Beta (2019). Women in Venture Report 2019. https://femalefunders.com/women-in-venture/.
- 238 Prasad, R. M. (2009). Loan hurdles: do banks discriminate against women entrepreneurs?. Academy of Management Perspectives, 23(4), 91-93.
- 239 Neville, F., Forrester, J. K., O'Toole, J., & Riding, A. (2018). 'Why even bother trying?' Examining discouragement among racial-minority entrepreneurs. Journal of Management Studies, 55(3), 424-456.
- 240 Canada-United States Council for Advancement of Women Entrepreneurs and Business Leaders. (2018). *Increasing Women's Access to Capital*. https://advancingwomeninbusiness.com/wp-content/uploads/2018/05/ Increasing-womens-access-to-capital_Report.pdf
- 241 Orser, B., Riding, A., & Manley, K. (2006). *Women entrepreneurs and financial capital*. Entrepreneurship, Theory & Practice, 30(5), 643-665.
- 242 Orser, B., Riding, A., & Manley, K. (2006). *Women entrepreneurs and financial capital.* Entrepreneurship, Theory & Practice, 30(5), 643-665.
- 243 Li, G. (2018). Gender-Related Differences in Credit Use and Credit Score. https://www.federalreserve.gov/econres/notes/feds-notes/gender-related-differences-in-credit-use-and-credit-scores-20180622.htm
- 244 Goodman, L., Zhu, J., & Bai, B. (2016). Women are better than men at paying their mortgages. Urban Institute. https://www.urban.org/sites/default/files/publication/84206/2000930-Women-Are-Better-Than-Men-At-Paying-Their-Mortgages.pdf
- 245 Espallier, B., Guerin, I., Mersland, R. (2011). *Women and repayment in microfinance: A global analysis.* World Development, 39(5), 758-772.
- 246 Agier, I., & Szafarz, A. (2010). Credit to women entrepreneurs: The curse of the trustworthier sex. Available at SSRN 1718574.
- 247 Agier, I., & Szafarz, A. (2010). Credit to women entrepreneurs: The curse of the trustworthier sex. Available at SSRN 1718574.
- 248 Hughes, K.D. (2016). *GEM Canada report on women's entrepreneurship*. https://www.gemconsortium.org/report/gem-canada-report-on-womens-entrepreneurship-2016
- 249 Trade Commissioner Service. (2019). *Business Women in International Trade 2017 Newsletter*. Global Affairs Canada. https://www.tradecommissioner.gc.ca/businesswomen-femmesdaffaires/BWIT_newsletter-FACI_bulletin-2017.aspx?lang=eng
- 250 Entrepreneur. (2018). How Networking Can Increase Your Business' Net Worth. https://www.entrepreneur.com/article/314496
- 251 Chiu, B. (Oct. 2018). Women-run Businesses Aren't Exporting Enough But Things Are Changing. Forbes. https://www.forbes.com/sites/bonniechiu/2018/10/05/female-entrepreneurs-are-going-global-new-policy-attention-may-close-the-gap/#1e298cbd2df7.
- 252 ISED (2018). Survey on financing and growth of small and medium enterprises (SFGSME), 2017. Innovation, Science, and Economic Development Canada, Government of Canada. https://www.ic.gc.ca/eic/site/061.nsf/eng/03086.html
- 253 ISED (2018). Survey on financing and growth of small and medium enterprises (SFGSME), 2017. Innovation, Science, and Economic Development Canada, Government of Canada. https://www.ic.gc.ca/eic/site/061.nsf/eng/03086.html
- 254 ISED (2018). Survey on financing and growth of small and medium enterprises (SFGSME), 2017. Innovation, Science, and Economic Development Canada, Government of Canada. https://www.ic.gc.ca/eic/site/061.nsf/eng/03086.html
- 255 Baur, A. A. B. (2019). Women-owned exporting small and medium enterprises- Descriptive and comparative analysis. Global Affairs Canada, Government of Canada. https://www.international.gc.ca/trade-commerce/ economist-economiste/analysis-analyse/women_owned-export-entreprises_femmes.aspx?lang=eng
- 256 Suominen K. (2018, October). Women-led firms on the web: Challenges and solutions. International Centre for Trade and Sustainable Development, Issue Paper. https://www.ictsd.org/sites/default/files/research/women-led_firms_on_the_web_-_suominen.pdf



- 257 Baur, A. A. B. (2019). Women-owned exporting small and medium enterprises- Descriptive and comparative analysis. Global Affairs Canada, Government of Canada. <a href="https://www.international.gc.ca/trade-commerce/economist-economis
- 258 Baur, A. A. B. (2019). Women-owned exporting small and medium enterprises- Descriptive and comparative analysis. Global Affairs Canada, Government of Canada. <a href="https://www.international.gc.ca/trade-commerce/economist-economis
- 259 Baur, A. A. B. (2019). Women-owned exporting small and medium enterprises- Descriptive and comparative analysis. Global Affairs Canada, Government of Canada. https://www.international.gc.ca/trade-commerce/ economist-economiste/analysis-analyse/women_owned-export-entreprises_femmes.aspx?lang=eng
- 260 Baur, A. A. B. (2019). Women-owned exporting small and medium enterprises- Descriptive and comparative analysis. Global Affairs Canada, Government of Canada. https://www.international.gc.ca/trade-commerce/ economist-economiste/analysis-analyse/women_owned-export-entreprises_femmes.aspx?lang=eng
- 261 Osiri, J., Kungu, K., & Dilbeck M. (2019). *Predictors of entrepreneurial intentions and social entrepreneurial intentions: a look at proactive personality, self-efficacy and creativity.* Journal of Business Diversity, 19(1), 42-52.
- 262 Bae, T., Qian, S., Miao, C., & Fiet, J. (2014). The relationship between entrepreneurship education and entrepreneurial intentions: A meta-analytic review. Entrepreneurship Theory and Practice, 38(2), 217-254.;
- 263 Cukier, W., Smarz, S., & Yap, M. (2011). *Using the diversity audit tool to assess the status of women in the Canadian financial services sector: A case study.* The International Journal of Diversity in Organizations, Communities and Nations, 11(3), 15–36.
- 264 Hughes, K. (2018). GEM Canada report on women's entrepreneurship in Alberta. The Centre for Innovation Studies (THECIS). http://thecis.ca/wp-content/uploads/2018/12/GEM-Canada-Report-on-Womens-Entrepreneurship-in-Alberta-FINAL1.pdf
- 265 Valliere, D. (2013). *Towards a schematic theory of entrepreneurial alertness.* Journal of Business Venturing, 28(3), 430-442.
- 266 Harber, S., Lo, M., & Davis, C.H. (2015). *Driving wealth creation & social development in Ontario.* The Centre for Innovation Studies. http://thecis.ca/wp-content/uploads/2016/04/GEM-Ontario-2015-Report.pdf
- 267 Sundararajan, M., & Sundararajan, B. (2015). *Immigrant capital and entrepreneurial opportunities*. Entrepreneurial Business and Economics Review, 3(3), 29-50.
- 268 Elfenbein, D.W., Hamilton, B.H., & Zenger, T.R. (2010). The small firm effect and the entrepreneurial spawning of scientists and engineers. Management Science, 56(4), 659-681.
- 269 Looi, K., & Khoo-Lattimore, C. (2015). *Undergraduate students' entrepreneurial intention: born or made?* International Journal of Entrepreneurship and Small Business, 26(1), 1-20.
- 270 Elfenbein, D.W., Hamilton, B.H., & Zenger, T.R. (2010). The small firm effect and the entrepreneurial spawning of scientists and engineers. Management Science, 56(4), 659-681.
- 271 Looi, K., & Khoo-Latti, C.(2015). *Undergraduate students' entrepreneurial intention: born or made?* International Journal of Entrepreneurship and Small Business, 26(1), 1-20.
- 272 More, C. (2015). *Undergraduate students' entrepreneurial intention: born or made?* International Journal of Entrepreneurship and Small Business, 26(1), 1-20.
- 273 Bandura, A. (1991). Social cognitive theory: An agentic perspective. Annual Review of Psychology, 52, 1-26.
- 274 Bandura, A. (2012). On the functional properties of perceived self-efficacy revisited. Journal of Management, 38(1), 9-44.
- 275 Kuhl, J. (2000). A functional-design approach to motivation and self-regulation: The dynamics of personality systems and interactions. In M. Boekaerts, P. R. Pintrich, & M. Zeidner (Eds.), Handbook of self-regulation (p. 111–169). Academic Press.
- 276 Robichaud, Y., Cachon, J.C., & Mcgraw, E. (2018). *Gender comparisons in success evaluation and SME performance in Canada.* Journal of Developmental Entrepreneurship, 23(1), 1850004.
- 277 McClelland, D.C. (1961). The achieving society. Van Nostrand.
- 278 Drucker, P. (1985). Innovation and Entrepreneurship. Routledge: UK.
- 279 Cachon, J.-C. (1992). Entrepreneurs: Why, how and what? Revue de Nouvel-Ontario, 13-14, 13-52.
- 280 van Gelderen, M. W., Brand, M., van Praag, M., Bodewes, W., Poutsma, E., & van Gils, A. (2008). *Explaining entrepreneurial intentions by means of the theory of planned behaviour*. Career Development International, 13(6), 538-559.

- 281 Benzing, C., Chu, H. & Callanan, G. (2005). *Regional comparison of the motivation and problems of Vietnamese entrepreneurs*. Journal of Developmental Entrepreneurship, 10, 3-27.
- 282 Benzing, C., Chu, H. & Kara, O. (2009). Entrepreneurs in Turkey: A factor analysis of motivations, success factors and problems. Journal of Small Business Management, 47(1), 58-91.
- 283 Chu. H., Kara, O., Zhu, X., & Gok, K. (2011). *Chinese entrepreneurs: Motivations, success factors, problems and business-related stress.* Journal of Chinese Entrepreneurship, 3(2), 84-111.
- 284 Chu, H., & Katsioloudes, M. (2001). *Cultural context in the Vietnamese-American entrepreneurial experience.* Journal of Transnational Management Development, 7(2), 37-46.
- 285 Wilson, F., Kickul, J., & Marlino, D. (2007). Gender, entrepreneurial self-efficacy and entrepreneurial career intentions: Implications for entrepreneurship education. Entrepreneurship theory and practice, 31(3), 387-406.
- 286 Solomon, G., Kickul, J., Wilson, F., Marlino, D., & Barbosa, S. D. (2008). *Are misalignments of perceptions and self efficacy causing gender gaps in entrepreneurial intentions among our nation's teens?* Journal of Small Business and Enterprise Development, 15(2), 321–335.
- 287 Chowdhury, S., Endres, M.L., & Frye, C. (2019). *The influence of knowledge, experience and education on gender disparity in entrepreneurial self-efficacy.* Journal of Small Business & Entrepreneurship, 31(5), 371-389.
- 288 Koellinger, P., Minniti, M., & Schade, C. (2013). *Gender differences in entrepreneurial propensity.* Oxford Bulletin of Economics and Statistics, 75(2), 213-234.
- 289 Femmessor. (2019). Female entrepreneurship goes through shareholding. https://femmessor.com/femmessor/femmessor_etude_actionnariat_2019vfinale.pdf
- 290 OECD (2016). Women Entrepreneurship Key Findings: Canada. http://www.oecd.org/sdd/business-stats/EaG-canada-Eng.pdf
- 291 OECD (2016). Women Entrepreneurship Key Findings: Canada. http://www.oecd.org/sdd/business-stats/EaG-canada-Eng.pdf
- 292 OECD (2016). Women Entrepreneurship Key Findings: Canada. http://www.oecd.org/sdd/business-stats/EaG-canada-Eng.pdf
- 293 Shahriar, A.Z.M., & Shepherd, D.A. (2019). *Violence against women and new venture initiation with microcredit:* Self-efficacy, fear of failure and disaster experiences. Journal of Business Venturing, 34(6), p.105945
- 294 St. Jean, E., & Audet, J. (2009). Factors leading to satisfaction in a mentoring scheme for novice entrepreneurs. International Journal of Evidence Based Coaching & Mentoring, 7(1), 148-161.
- 295 Matthews, R.B., Stowe, C.R.B., & Jenkins, G.K. (2011). *Entrepreneurs–Born or made?* Academy of Entrepreneurship Proceedings, 17(1), 49–56.
- 296 Balachandra, L. (2018). *The improvisational entrepreneur: Improvisation training in entrepreneurship education.* Journal of Small Business Management, 2(1), 43-57.
- 297 Grilo, I., & Thurik, R. (2008). Determinants of entrepreneurial engagement levels in Europe and the US. Industrial and Corporate Change, 17(6), 1113-1145.
- 298 Haynie, J.M., Shepherd, D., Mosakowski, E., & Earley, P.C. (2010). A situated metacognitive model of the entrepreneurial mindset. Journal of Business Venturing, 25(2), 217–229.
- 299 Matthews, R.B., Stowe, C.R.B., & Jenkins, G.K. (2011). *Entrepreneurs–Born or made?* Academy of Entrepreneurship Proceedings, 17(1), 49–56.
- 300 Balachandra, L. (2018). *The improvisational entrepreneur: Improvisation training in entrepreneurship education*. Journal of Small Business Management, 2(1), 43-57.
- 301 Segal, G., Borgia, D., & Schoenfeld, J. (2005). *The motivation to become an entrepreneur.* International Journal of Entrepreneurial Behaviour & Research, 11(1), 42-57.
- 302 Nicholls-Nixon, C., & Davila, J. (2011). *A Multi-level model of entrepreneurial orientation: Explaining Mexico's unfilled potential.* SMS Special Conference: Latin America's Burgeoning Strategic Role in Global Development. Rio de Janeiro, Brazil.
- 303 Korreck, S. (2019). Women entrepreneurs in India: What is holding them back? Observer Research Foundation Issue Brief, Forthcoming.
- 304 Eddleston, K.A., Ladge, J.J., Mitteness, C., & Balachandra, L. (2016). *Do you see what I see? Signaling effects of gender and firm characteristics on financing entrepreneurial ventures.* Entrepreneurship Theory and Practice, 40(3), 489–514.
- 305 Balachandra, L., Briggs, T., Eddleston, K., & Brush, C. (2019). Don't pitch like a girl! How gender stereotypes influence investor decisions. Entrepreneurship Theory and Practice, 43(1), 116-137.



- 306 Malmström, M., Johansson, J., & Samp; Wincent, J. (2017). Gender stereotypes and venture support decisions: How governmental venture capitalists socially construct entrepreneurs' potential. Entrepreneurship Theory and Practice, 41(5), 833–860.
- 307 Brush, C., de Bruin, A., & Welter, F. (2009). *A gender-aware framework for women's entrepreneurship.* International Journal of Gender and Entrepreneurship, 1(1), 8-24.
- 308 OECD. (2015). "Girls' lack of self-confidence." In The ABC of Gender Equality in Education: Aptitude, Behaviour, Confidence. https://www.oecd-ilibrary.org/docserver/9789264229945-6-en.pdf?expires=1582669647 & delay a confidence with the confidence of the confi
- 309 Cukier, W. (2019). We have come a long way, (maybe) but still have a long time to go? https://www.womenofinfluence.ca/2019/03/15/we-have-come-a-long-way-maybe-but-still-have-a-long-way-to-go/
- 310 Babcock, L. & Laschever, S. (2003). Women don't ask: Negotiation and the gender divide. Princeton University Press
- 311 Wizemann, TM., Pardue, M. (Eds). (2001). *Exploring the biological contributions to human health: does sex matter?* Washington, D.C., National Academy Press.
- 312 Gupta, V. K., Wieland, A. M., & Turban, D. B. (2019). *Gender characterizations in entrepreneurship: A multi-level investigation of sex-role stereotypes about high-growth, commercial, and social entrepreneurs*. Journal of Small Business Management, 57(1), 131-153.
- 313 Cukier, W. & Middleton, C. (2017). Assessing the Impact of Universities in the Innovation Ecosystem: Incubators, Accelerators, and the Culture of innovation. https://www.ryerson.ca/diversity/reports/assessing-the-impact-of-universities-in-the-innovation-ecosystem/.
- 314 Bosma, N., Hill. S., Ionescu-Somers, A., Kelley, D., Levie, J., Tarnawa, G. A. (2020). *GEM 2019/2020 Global Report*. https://www.gemconsortium.org/file/open?fileId=50443.
- 315 Aidis, R., & Weeks, J. (2016). *Mapping the gendered ecosystem*. International Journal of Gender and Entrepreneurship.
- 316 Cukier, W., & Smarz, S. (2012). *Diversity Assessment Tools: A Comparison*. International Journal of Knowledge, Culture & Change Management, 11(6).
- 317 Hughes, K. D. (2017). *GEM Canada report on women's entrepreneurship.* Global Entrepreneurship Monitor: Calgary. https://journals-sagepub-com.ezproxy.lib.ryerson.ca/doi/pdf/10.1525/cmr.2016.58.2.72.
- 318 BDC. (2012). BDC Index of New Entrepreneurial Activity. https://www.bdc.ca/en/documents/other/BDC_INDEX_ENT_ACTIVITY_EN.pdf.
- 319 De Bruin, A., Brush, C. G., & Welter, F. (2007). Advancing a framework for coherent research on women's entrepreneurship. Entrepreneurship theory and practice, 31(3), 323-339.
- 320 Slotte-Kock, S., & Coviello, N. (2010). *Entrepreneurship research on network processes: A review and ways forward.* Entrepreneurship Theory and Practice, 34(1), 31-57.
- 321 Jennings, J. E., & Brush, C. G. (2013). Research on women entrepreneurs: challenges to (and from) the broader entrepreneurship literature? The Academy of Management Annals, 7(1), 663-715.
- 322 SheEO. (2018). *Radical generosity: The new nexus for inclusive economic growth.* SheEO. https://sheeo.world/wp-content/uploads/2019/08/Radical-Generosity-The-New-Nexus-for-Inclusive-Economic-Growth-whitepaper.pdf.
- 323 SheEO. (2018). *Radical generosity: The new nexus for inclusive economic growth*. SheEO. https://sheeo.world/wp-content/uploads/2019/08/Radical-Generosity-The-New-Nexus-for-Inclusive-Economic-Growth-whitepaper.pdf.
- 324 Ibanescu, M. & Marchand, R. (2017). *Un regard sur l'entrepreneuriat féminin : Indice entrepreneurial québécois 2017 du Réseau M de la Fondation de l'entrepreneurship.* Réseau Mentorat. https://indiceentrepreneurialqc.com/wp-content/uploads/2018/10/Rapport_IEQ2017_final_171030.pdf,
- 325 Devenir Entrepreneur (2017). 5 observations on female entrepreneurs in Quebec: Quebec Entrepreneurship Index 2017. https://devenirentrepreneur.com/en/indice-entrepreneurial/
- 326 Ibanescu, M., Azoulay, A., & Marchand, R. (2018). 10 ans de l'indice entrepreneurial Québécois : 2009-2018. Réseau Mentorat. https://indiceentrepreneurialqc.com/wp-content/uploads/2018/12/IEQ2018_final_181217.pdf.
- 327 Saba, T. (2020). Francophone Women in Quebec. (In Production).
- 328 Diversity Institute (2017). *Immigrant Entrepreneurship Report: Barriers and Facilitators to Growth*. https://www.ryerson.ca/diversity/reports/immigrant_entrepreneurship/
- 329 Sevrine, L. (2019) Presentation to SheEO. Femmessor.
- 330 Diversity Institute (2017). Immigrant Entrepreneurship Report. https://www.ryerson.ca/content/dam/diversity/reports/lmmigrantEntrepreneur.pdf

- 331 Sim, D. (2015). Immigrant Entrepreneurship in Canada: A scan of the experience of Canadian immigrant entrepreneurs, and policy and programs for encouraging immigrant business. http://www.hireimmigrants.ca/wpcontent/uploads/lmmigrant_Entrepreneurship_Canada.pdf
- 332 Aldrich, H., & Waldinger, R. (1990). Ethnicity and entrepreneurship. Annual Review of Sociology, 16, 111-135.
- 333 MacCrimmon, K., & Wehrung, D. (1990). *Characteristics of risk taking executives.* Management Science, 36(4), 422-435.
- 334 Dheer, R. J. (2018). Entrepreneurship by immigrants: a review of existing literature and directions for future research. International Entrepreneurship and Management Journal, 14(3), 555-614.
- 335 Picot, G. & Rollin, A. M. (2019). *Immigrant Entrepreneurs as Job Creators: The Case of Canadian Private Incorporated Companies*. https://www150.statcan.gc.ca/n1/pub/11f0019m/11f0019m2019011-eng.pdf
- 336 Davis, C. H., Valliere, D., Lin, H., & Wolff, N. (2013). *Driving wealth creation & social development in Ontario.* Global Entrepreneurship Monitor. http://www.gemconsortium. org/report/49060.
- 337 Dheer, R. J. (2018). Entrepreneurship by immigrants: a review of existing literature and directions for future research. International Entrepreneurship and Management Journal, 14(3), 555-614.
- 338 TRIEC (2018). State of Immigrant Inclusion in the Greater Toronto Area Labour Market. http://triec.ca/wp-content/uploads/2018/11/TRIEC-State-of-Immigrant-Inclusion-Report-final-181123.pdf
- 339 Bauder, H. (2003). Brain abuse or the devaluation of immigrant labour in Canada. Antipode, 35(4), 699-717.
- 341 Hou, F., & Wang, S. (2011). Immigrants in self-employment. Perspectives on Labour and Income, 23(3), 3.
- 342 Hou, F., & Wang, S. (2011). Immigrants in self-employment. Perspectives on Labour and Income, 23(3), 3.
- 343 Dheer, R. J. (2018). Entrepreneurship by immigrants: a review of existing literature and directions for future research. International Entrepreneurship and Management Journal, 14(3), 555-614.
- 344 Dheer, R. J. (2018). Entrepreneurship by immigrants: a review of existing literature and directions for future research. International Entrepreneurship and Management Journal, 14(3), 555-614.
- 345 Statistics Canada (2016). *Census 2016 Public Use Microdata File (PUMF)*. https://www150.statcan.gc.ca/n1/daily-quotidien/190618/dq190618e-eng.htm
- 346 Wayland, S., & Hamilton, L. (2012). Winning strategies for immigrant entrepreneurship in five communities. Workforce Planning Hamilton. http://www2.hamilton.ca/NR/rdonlyres/98D76227-C319-4C2C-9021-4847FEADCFC8/0/Jun20EDRMS_n324659_v1_6_1__Workforce_Planning_Hamilton__Final_Project_Report.pdf
- 347 Diversity Institute (2017). *Immigrant entrepreneurship report*. https://www.ryerson.ca/content/dam/diversity/reports/ImmigrantEntrepreneur.pdf
- 348 Ostrovsky, Y., Picot, G., & Leung, D. (2019). *The financing of immigrant-owned firms in Canada*. Small Business Economics, 52(1), 303-317
- 349 Diversity Institute (2017). *Immigrant Entrepreneurship Report*. https://www.ryerson.ca/content/dam/diversity/reports/lmmigrantEntrepreneur.pdf
- 350 Ley, D. (2006). Explaining variations in business performance among immigrant entrepreneurs in Canada. Journal of Ethnic and Migration Studies, 32(5), 743-764.
- 351 Sim, D. (2015). Immigrant entrepreneurship in Canada: A scan of the experience of Canadian immigrant entrepreneurs and policy and programs for encouraging immigrant business. Hire Immigrants. http://www.hireimmigrants.ca/wp-content/uploads/Immigrant_Entrepreneurship_Canada.pdf
- 352 Schlosser, F. (2012). Taking an active approach in entrepreneurial mentoring programmes geared towards immigrants. The Journal of Entrepreneurship, 21(2), 201-221. doi:10.1177/0971355712449411
- 353 Teixeira, C., & Lo, L. (2012). *Immigrant entrepreneurship in Kelowna, BC.* (Working Paper No. 12-11). http://mbc.mctropolis.net/assets/uploads/files/wp/2012/WP12-11.pdf
- 354 Public Interest. (2013). *DIY: immigrant entrepreneurs are doing it for themselves.* North York Community House website.
- 355 Diversity Institute & Scadding Court (2013). Business in a Box Evaluation Report. https://www.ryerson.ca/content/dam/diversity/AODAforms/Publication/Special/BusniessInABox_Report_WEB_2013%20AODA.pdf
- 356 Richard, A., (Forthcoming) *Indigenous Outreach & Partnership Strategy: Phase 1 Secondary Research & Ecosystem Mapping.* Diversity Institute.
- 357 Ratten, V., & Dana, L. P. (2015). *Indigenous food entrepreneurship in australia: mark olive'Australia's Jamie Olive'and Indigiearth.* International Journal of Entrepreneurship and Small Business, 26(3), 265-279.



- 358 Sengupta, U., Vieta, M., & McMurtry, J. J. (2015). *Indigenous Communities and Social Enterprise in Canada: Incorporating Culture as an Essential Ingredient of Entrepreneurship.* Canadian journal of nonprofit and social economy research, 6(1).
- 359 Diochon, M., Mathie, A., Alma, E., and Isaac, S. (2014). *Entrepreneurship among First Nations women in the Atlantic Region*. https://www.apcfnc.ca/images/uploads/FINALREPORT-EntrepreneurshipamongFirstNationsWomen April2014.pdf.
- 360 Richard, A., (Forthcoming) *Indigenous Outreach & Partnership Strategy: Phase 1 Secondary Research & Ecosystem Mapping.* Diversity Institute.
- 361 Impakt (2017). Creating a New Narrative Tag. http://www.impaktcorp.com/tag/creating-a-new-narrative/.
- 362 Canadian Council of Aboriginal Business. (2016). *Promise and prosperity: The 2016 Aboriginal business survey.* https://www.ccab.com/wp-content/uploads/2016/10/CCAB-PP-Report-V2-SQ-Pages.pdf.
- 363 Diochon, M. (2014). A baseline study of entrepreneurship among first nations women in the Atlantic region. Journal of Small Business & Entrepreneurship. 27(1), 89-112.
- 364 Diochon, M. (2014). A baseline study of entrepreneurship among first nations women in the Atlantic region. Journal of Small Business & Entrepreneurship. 27(1), 89-112.
- 365 Richard, A., (Forthcoming) *Indigenous Outreach & Partnership Strategy: Phase 1 Secondary Research & Ecosystem Mapping.* Diversity Institute.
- 366 Ezzedeen, S.R., & Zikic, J. (2012). *Entrepreneurial experiences of women in Canadian high technology.* International Journal of Gender and Entrepreneurship, 4(1), 44-64.
- 367 Orser, B., Riding, A., & Stanley, J. (2012). *Perceived career challenges and response strategies of women in the advanced technology sector.* Entrepreneurship & Regional Development, 24(1-2), 73-93.
- 368 Ezzedeen, S.R., & Zikic, J. (2012). *Entrepreneurial experiences of women in Canadian high technology.* International Journal of Gender and Entrepreneurship, 4(1), 44-64.
- 369 Anderson, M. (2015). *Men catch up with women on overall social media use*. Pew Research. https://www.pewresearch.org/fact-tank/2015/08/28/men-catch-up-with-women-on-overall-social-media-use/
- 370 Ward, S. (2019). Statistics on Canadian Women in Business: What women entrepreneurs in Canada are like? https://www.thebalancesmb.com/statistics-on-canadian-women-in-business-2948029
- 371 Suominen, K. (2018). Women-led firms on the web: Challenges and solutions. International Centre for Trade and Sustainable Development. https://www.ictsd.org/sites/default/files/research/women-led_firms_on_the_web_-_suominen.pdf
- 372 PayPal Canada & Barraza & Associates (2018). *Women's entrepreneurship study.* Paypal Inc. https://www.paypalobjects.com/digitalassets/c/website/marketing/na/ca/consumer/sell-online/paypal-canada-women-entrepreneurship-study-2018.pdf
- 373 PayPal Canada & Barraza & Associates (2018). *Women's entrepreneurship study.* Paypal Inc. https://www.paypalobjects.com/digitalassets/c/website/marketing/na/ca/consumer/sell-online/paypal-canada-women-entrepreneurship-study-2018.pdf
- 374 Innovation, Science and Economic Development Canada (2018, October 12). Minister Ng announces women in technology venture fund investment. https://www.canada.ca/en/innovation-science-economic-development/news/2018/10/minister-ng-announces-women-in-technology-venture-fund-investment.html
- 375 Conference Board of Canada. (2014). Adopting digital technologies: The path for SMEs. https://www.nrc-cnrc.gc.ca/obj/doc/irap-pari/dtapp-ppatn/resources-ressources/REPORT_6029_adoptingdigitaltechnologies_en.pdf
- 376 Langford, C. H., Josty, P., & Saunders, C. (2016). 2016 GEM Canada national report. Global Entrepreneurship Monitor. https://gemconsortium.org/report/gem-canada-report-2016
- 377 Langford, C. H., Josty, P., & Saunders, C. (2016). 2016 GEM Canada national report. Global Entrepreneurship Monitor. https://gemconsortium.org/report/gem-canada-report-2016
- 378 Startup Canada (February, 2020). *Investing in women entrepreneurs*. https://www.startupcan.ca/women-founders-fund/
- 379 Fletcher, A., Newton, C. and Grandy, G. (2020). *Boosting Economic Growth: A Report on Women Ag Entrepreneurship in Saskatchewan*. https://wekh.ca/research/boosting-economic-growth-a-report-on-women-agentrepreneurship-in-saskatchewan/
- 380 UFCW Canada (2011). Facts facing Rural women in Canada. http://www.ufcw.ca/index.php?option=com_content&view=article&id=3096&catid=279&Itemid=6&lang=en
- 381 Dimitrakopoulou, H. (1994). Women entrepreneurs in the north. Canadian Woman Studies, 15(1).

- 382 Chamberlain, L. (2002) 'Arctic inspirations. Women creating small businesses and personal success in small communities', *Taking Wing Conference Report*. Conference on Gender Equality and Women in the Arctic, Saariselka, Finland, 3–6 August 2002, pp.65–78.
- 383 Orser, B., & Riding, A. (2016). *Women entrepreneurs in Northern Canada: contexts and challenges*. International Journal of Entrepreneurship and Small Business, 27(2-3), 366-383.
- 384 Pauktuutit Inuit Women's Association. (April 2001). *The Inuit Women's Health Issues Workshop.* Ottawa: The Association.
- 385 Statistics Canada (2017). 2016 Census of agriculture. https://www150.statcan.gc.ca/n1/en/daily-quotidien/170510/dg170510a-eng.pdf?st=Xcr8y4N6
- 386 Shumsky, M. and Nelson, A. (2018). Female and young farm operators represent a new era of Canadian farmers. Canadian Agriculture at a Glance. https://www150.statcan.gc.ca/n1/pub/96-325-x/2017001/article/54925-eng.pdf
- 387 Roppel, C., Aurélie, A., and Martz, D. D. (2006). Farm women and Canadian agricultural policy. http://www.aic.ca/gender/pdf/Farm_Women.pdf
- 388 Cukier, W., Stolarik, K., Ngwenyama, O., & Elmi, M., (2016). *Mapping the Innovation Ecosystem of Eastern Ontario: Towards an inclusive Canadian Innovation Strategy.*, Institute for Innovation and Technology Management and Eastern Ontario Regional Network https://www.ryerson.ca/content/dam/iitm/IITM_Nov2_Final_printv2. compressed.pdf
- 389 Young, N. (2010). Business networks, collaboration and embeddedness in local and extra local spaces: the case of port Hardy, Canada. Sociologia Ruralis, 50(4), 392-408.
- 390 Cukier, W. (2019). *Inclusive Innovation: Using Technology to Bridge the Urban-Rural Divide.* Public Policy Forum. https://ppforum.ca/publications/inclusive-innovation-technology-urban-rural-divide/
- 391 Fletcher, A., Newton, C. and Grandy, G. (2020). *Boosting Economic Growth: A Report on Women Ag Entrepreneurship in Saskatchewan.* https://wekh.ca/research/boosting-economic-growth-a-report-on-women-ag-entrepreneurship-in-saskatchewan/
- 392 Shumsky, M. & Nelson, A. (2018). Female and young farm operators represent a new era of Canadian farmers. Canadian Agriculture at a Glance. https://www150.statcan.gc.ca/n1/pub/96-325-x/2017001/article/54925-eng.pdf
- 393 Contzen & Forney, 2016 Contzen, S., & Forney, J. (2016). *Family farming and gendered division of labour on the move: A typology of farming-family configurations*. Agriculture and Human Values, 1–14. https://doi.org/10.1007/s10460-016-9687-2
- 394 Folbrer, 2001 Folbre, N. 2001. The Invisible heart. Economics and family values. New York: The New Press.
- 395 Contzen, S., & Forney, J. (2016). Family farming and gendered division of labour on the move: A typology of farming-family configurations. Agriculture and Human Values, 1–14. https://doi.org/10.1007/s10460-016-9687-2
- 396 Canadian Agriculutral Human Resource Council (2019). Fast Facts. https://cahrc-ccrha.ca/programs/agridiversity/agriwomen/fast-facts
- 397 Wright, W., & Annes, A. (2016). Farm Women and the Empowerment Potential in Value-Added Agriculture. Rural Sociology, 81(4), 545–571.
- 398 CAHRC. (2015). Options and Opportunities for Attracting Non-Traditional Workers to the Agricultural Industry. https://cahrc-ccrha.ca/sites/default/files/files/Labour-Employment/Final%20Report_31Mar15.pdf
- 399 Wright, W., & Annes, A. (2016). Farm Women and the Empowerment Potential in Value-Added Agriculture. Rural Sociology, 81(4), 545–571.
- 400 Wright, W., & Annes, A. (2016). Farm Women and the Empowerment Potential in Value-Added Agriculture. Rural Sociology, 81(4), 545–571.
- 401 Saugeres, L. (2002). *The Cultural Representation of the Farming Landscape: Masculinity, Powerand Nature.* Journal of Rural Studies18:373-84.
- 402 Wright, W., & Annes, A. (2016). Farm Women and the Empowerment Potential in Value-Added Agriculture. Rural Sociology, 81(4), 545–571
- 403 Hill Strategies. (2019) A Statistical Profile of Artists in Canada in 2016. https://hillstrategies.com/resource/statistical-profile-of-artists-in-canada-in-2016/.
- 404 Scherdin M & Zander, I. (Eds). (2011). Art Entrepreneurship. Edward Elgar Publishing.
- 405 Hernandez-Acosta, J. (2012). Cultural entrepreneurship: Building from the artists' experiences. In G. Hagoort, A. 1omassen & R. Kooyman (Eds.), Pioneering minds: On the entrepreneurial principles of the cultural and creative industries (pp. 42). Utrecht, 1e Netherlands: Eburon Academic Press.
- 406 Thomson, K. (2013). *Roles, revenue, and responsibilities: The changing nature of being a working musician.* Work and Occupations, 40(4), 514–525.



- 407 Bunting, T. E. & Mitchell, C.J.A., (2001). Artists in rural locales: market access, landscape appeal and economic exigency. The Canadian Geographer, 45 (2), 268-284.
- 408 Miller, D.L. (2016). Gender and the Artist Archetypes: Understanding Gender Inequality in Artistic Careers. Sociology Compass, 10 (2), 119–131.
- 409 Woronkowicz, J., & Noonan, D. (2017). Who Goes Freelance? The Determinants of Self-Employment for Artists. Entrepreneurship Theory and Practice, 43(4), 651-672.
- 410 Hausmann, A., & Heinze, A. (2016). Entrepreneurship in the cultural and creative industries: Insights from an emergent field. Artivate: A Journal of Entrepreneurship in the Arts, 5(2), 7-22.
- 411 Woronkowicz, J., & Noonan, D. (2017). Who Goes Freelance? The Determinants of Self-Employment for Artists. Entrepreneurship Theory and Practice, 43(4), 651-672.
- 412 Thom, M. (2017). The Difficulty of Practising Fine Artists in Making a Living: Why Arts Entrepreneurship Education Is Important (Doctoral dissertation, London South Bank University).
- 413 Canada Council for the Arts (2020). *Demographic diversity of artists in Canada in 2016*. https://canadacouncil.ca/research/research-library/2020/01/demographic-diversity-of-artists-in-canada-in-2016
- 414 Orser, B., & Riding, A. (2016). Women entrepreneurs in Northern Canada: contexts and challenges. International Journal of Entrepreneurship and Small Business, 27(2-3), 366-383.
- 415 Leitch, C., Welter, F., & Henry, C. (2018). Women entrepreneurs' financing revisited: taking stock and looking forward: New perspectives on women entrepreneurs and finance. Venture Capital, 20(2), 103-114
- 416 Haseki, M. (2016). Communication media use, social networks, and identity management by immigrant women entrepreneurs in an urban economy (Doctoral dissertation, Rutgers University-Graduate School-New Brunswick).
- 417 Blackstone, M., Hage, S., & McWilliams, I. (2016). *Understanding the role of cultural networks within a creative ecosystem: a Canadian case-study.* Journal of Cultural Management and Policy, 6(1), 13-29.
- 418 Hansen, M. (2018). The location of artist clusters and the neighbourhoods they live in: An analysis of where artists live in Vancouver from 1991 to 2011. (Master thesis, Simon Fraser University). https://summit.sfu.ca/ item/18566
- 419 Mahon, M., McGrath, B., Laoire, L. O., & Collins, P. (2018). Artists as workers in the rural; precarious livelihoods, sustaining rural futures. Journal of Rural Studies, 63, 271-279.
- 420 Miller, D.L. (2016). Gender and the Artist Archetypes: Understanding Gender Inequality in Artistic Careers. Sociology Compass, 10 (2), 119-131.
- 421 Nelson-Kavajecz, C. M. (2019). *Midwestern Artists' Responses to the Demands of Entrepreneurial Management* (Doctoral Dissertation, Walden University).
- 422 Schediwy, L., Loots, E., & Bhansing, P. (2018). With their feet on the ground: a quantitative study of music students' attitudes towards entrepreneurship education. Journal of Education and Work, 31(7-8), 611-627.
- 423 Weston, A. & Farber, Z. (2020). Food as an Arts-Based Research Method in Business and Management Studies. Using Arts-based Research Methods (J. Ward and H. Shortt (eds.), 109 142. https://doi.org/10.1007/978-3-030-33069-9_5
- 424 Government of Canada. Survey on financing and growth of small and medium enterprises (SFGSME). 2017. Government of Canada. https://www.ic.gc.ca/eic/site/061.nsf/eng/03086.html
- 425 Dilts, E. (19 August, 2019) *Top U.S. CEOs say companies should put social responsibility above profit.* Reuters. https://www.reuters.com/article/us-jp-morgan-business-roundtable/top-u-s-ceos-say-companies-should-put-social-responsibility-above-profit-idUSKCN1V91EK
- 426 Seelos, C., & Mair, J. (2005). Social entrepreneurship: Creating new business models to serve the poor. Business horizons, 48(3), 241-246.
- 427 SheEO. (2018). *Radical generosity: The new nexus for inclusive economic growth*. SheEO. https://sheeo.world/wp-content/uploads/2019/08/Radical-Generosity-The-New-Nexus-for-Inclusive-Economic-Growth-whitepaper.pdf
- 428 Cukier, W., Saunders, V., Stewart, S. & Wright, E. (Forthcoming). Social entrepreneurship and addressing SDGs through women's empowerment: A case study of SheEO. In M. Espina, P. Gianiodis, K. Pavlovich (Eds). World Scientific Encyclopedia of Business Sustainability, Ethics & Entrepreneurship: Sustainable Development Goals (SDGs). World Scientific Publishing.
- 429 Grekou, D., Li, J., & Liu, H. (2018). Women-owned enterprises in Canada. Economic Analysis Division, Statistics Canada. https://www150.statcan.gc.ca/n1/pub/11-626-x/11-626-x2018083-eng.htm
- 430 WEKH (2020). The impact of COVID-19 on Women Entrepreneurs, https://wekh.ca/wp-content/uploads/2020/05/WEKH_The_Impact_of_COVID-19_on_Women_Entrepreneurs-1.pdf

- 431 Miller, E., Fraser, T., and Siemens, S. (March 20, 2020). Women-led small businesses are among the most undercapitalized and vulnerable to failing, and they'll need more than a 10 percent wage subsidy. Policy Options. https://policyoptions.irpp.org/magazines/march-2020/federal-aid-package-wont-save-small-businesses-from-covid-19-fallout/
- 432 Statistics Canada (2020). Family Matters: Sharing housework among couples in Canada: Who does what? https://www150.statcan.gc.ca/n1/daily-quotidien/200219/dq200219e-eng.htm?CMP=mstatcan
- 433 CanWCC(2020). Failing Through The Cracks: Immediate needs of Canada's Underrepresented Founders. Canadian Women's Chamber of Commerce. https://canwcc.ca/wp-content/uploads/2020/05/Falling-through-the-cracks_CanWCC_May2020.pdf
- 434 Gillis, H. (Jun2, 2020). Working from home while trying to parent? Feel like you're failing at both? You're not alone. CBC News. https://www.cbc.ca/news/canada/newfoundland-labrador/parenting-and-working-from-home-1.5595495
- 435 Diversity Institute. (2017). *Immigrant Entrepreneurshp: Barriers and Facilitators to Growth*. https://www.ryerson.ca/content/dam/diversity/reports/ImmigrantEntrepreneur.pdf
- 436 Indigenous Corporate Training INC (2017). 11 Challenges for Indigenous Businesses. https://www.ictinc.ca/blog/11-challenges-for-indigenous-businesses
- 437 WEKH (2020). The impact of COVID-19 on Women Entrepreneurs. https://wekh.ca/wp-content/uploads/2020/05/WEKH_The_Impact_of_COVID-19_on_Women_Entrepreneurs-1.pdf
- 438 Female Funders (2019). Women in Venture Report 2019: A Baseline look at gender in venture capital. https://femalefunders.com/women-in-venture/
- 439 Experian (2018). Women in Business: Overdependence on personal credit restricts growth for some. Experian. https://www.experian.com/business-information/landing/women-in-business-white-paper
- 440 Coleman, S. (2000). Access to capital and terms of credit: A comparison of men-and women-owned small businesses. Journal of small business management, 38(3), 37.
- 441 Durant, I. (April 1, 2010). *COVID-19 requires gender-equal responses to save economics*. United Nations Conference on Trade and Development. https://unctad.org/en/pages/newsdetails.aspx?OriginalVersionID=2319
- 442 WEKH (2020). The impact of COVID-19 on Women Entrepreneurs. https://wekh.ca/wp-content/uploads/2020/05/WEKH_The_Impact_of_COVID-19_on_Women_Entrepreneurs-1.pdf
- 443 Cheston, S., & Kuhn, L. (2014). *Empowering Women through Microfinance*. http://chs.ubc.ca/srilanka/PDFs/ Empowering women through microfinance.pdf.
- 444 Cukier, W. (2020). We need more sophisticated ways to envision possible scenarios in preparing for the skills of tomorrow. We know less about technologies than we think. Policy Options. https://policyoptions.irpp.org/magazines/ march-2020/the-future-of-work-is-based-on-assumptions-we-need-to-challenge/
- 445 Cukier, W., Saunders, V. Stewart, S., & Wright, E. (2020). Social entrepreneurship and addressing SDGs through women's empowerment: A case study of SheEO. In M. Espina, P. Gianiodis, K. Pavlovich (Eds). World Scientific Encyclopedia of Business Sustainability, Ethics & Entrepreneurship: Sustainable Development Goals (SDGs). World Scientific Publishing. (Forthcoming)
- 446 Orser, B., Elliott, C., & Cukier, W. (2019). Strengthening ecosystem supports for women entrepreneurs. Telfer School of Management. https://telfer.uottawa.ca/assets/documents/2019/5515_TELFER-Orser-Inclusive-Innovation-report_0419_final-aoda.pdf
- 447 WEKH (2020). The impact of COVID-19 on Women Entrepreneurs. https://wekh.ca/wp-content/uploads/2020/05/WEKH_The_Impact_of_COVID-19_on_Women_Entrepreneurs-1.pdf
- 448 Forster, V. (2020). Women are leading Canada's public health response to the COVID-19 Coronavirus Outbreak. Forbes. https://www.forbes.com/sites/victoriaforster/2020/04/14/women-are-leading-canadas-public-health-response-to-the-coronavirus-covid-19-outbreak/#57bf9fb464ae
- 449 Cukier, W. (2020). *COVID-19 may turn back the clock on women's entrepreneurship.* The Conversation. https://theconversation.com/covid-19-may-turn-back-the-clock-on-womens-entrepreneurship-139961
- 450 Grandy, G., Cukier, W., and Gagnon, S. (2020). (In) visibility in the margins: COVID-19, women entrepreneurs and the need for inclusive recovery. Under review in the Gender in management: An International Journal.
- 451 Vermos, J. (May, 2020). Without more support for child care, economic recovery will be slow, says expert. Child Care Canada. https://www.childcarecanada.org/documents/child-care-news/20/06/without-more-support-child-care-economic-recovery-will-be-slow-says-
- 452 Diversity Institute (2020). Study Buddy Program. https://www.ryerson.ca/diversity/research/studybuddy/



- 453 Orser, B., Elliott, C., & Cukier, W. (2019). Strengthening ecosystem supports for women entrepreneurs. Telfer School of Management. https://telfer.uottawa.ca/assets/documents/2019/5515_TELFER-Orser-Inclusive-Innovation-report_0419_final-aoda.pdf
- 454 Statistics Canada, *Labour Force Survey (LFS)*, (monthly) 1976-2020, https://www150.statcan.gc.ca/n1/en/catalogue/71M0001X.
- 455 Statistics Canada (2016). Census 2016 Public Use Microdata File (PUMF). https://www150.statcan.gc.ca/n1/daily-quotidien/190618/dq190618e-eng.htm.
- 456 Statistics Canada, 2020, Canadian Income Survey (CIS), 2012-2018, https://www23.statcan.gc.ca/imdb/p2SV. pl?Function=getSurvey&SDDS=5200.
- 457 Global Entrepreneurship Monitor, 2020, *Adult Population Survey (APS)*, 1999-2015, https://www.gemconsortium.org/data/sets.
- 458 Canadian Venture Capital Association, 2019, VE & PE Canadian Market Overview. (2014-2019) https://www.cvca.ca/industry-data/.
- 459 Statistics Canada. (2018). Survey on Financing and Growth of Small and Medium Enterprises (SFGSME). 1999, 2000, 2001, 2004, 2007, 2011, 2014, 2017. https://www.ic.gc.ca/eic/site/061.nsf/eng/h_02774.html.
- 460 Statistics Canada. (2019). Canadian Employer-Employee Dynamics Database (CEEDD). (2001-2016). https://www23.statcan.gc.ca/imdb/p2SV.pl?Function=getSurvey&SDDS=5228.
- 461 Statistics Canada. (2019). *National Accounts Longitudinal Microdata File (NALMF)* (2001-2016). https://www.statcan.gc.ca/eng/cder/data#a8
- 462 Statistics Canada (2020) https://www12.statcan.gc.ca/census-recensement/2016/geo/index-eng.cfm.
- 463 SheEO. (2020) https://sheeo.world/.
- 464 OMX. (2020) https://theomx.com/
- 465 Global Entrepreneurship Monitor. (2020). National Expert Survey (NES). https://www.gemconsortium.org/data/sets.
- 466 Schwab, K. (2019). *The Global Competitiveness Report*. World Economic Forum. http://www3.weforum.org/docs/WEF_TheGlobalCompetitivenessReport2019.pdf
- 467 Government of Canada. (2019). *Budget 2019 Gender Equality Statement*. https://www.budget.gc.ca/2019/docs/plan/chap-05-en.html.
- 468 United Nations. (2015). Sustainable Development Goals. https://sustainabledevelopment.un.org/?menu=1300
- 469 Richardson, J. (2019). Sustainable development goals 1-2-3. RBC. https://global.rbcgam.com/global-equities/ insights/13/sustainable-development-goals-1-2-3.fs.
- 470 Global Entrepreneurship Monitor. (2020). National Reports (1999-2019). https://www.gemconsortium.org/report
- 471 OECD. (2020). OECD data. https://data.oecd.org/.
- 472 The World Bank. (2020). Indicators. https://data.worldbank.org/indicator.

